Presentation to Hamden Board of Education

December 12, 2023



Clifford Beers Community Care Center

A Clifford Beers Community Health Partner





Presenting from Clifford Beers

- Melanie Rossacci, MSW, Executive Director
- Ilaria Filippi, LMFT, Senior Vice President, Clinical Services
- Devana Campbell, LPC, Director of Trauma-Informed Schools
- Michelle Benitez, Program Manager, Care Coordination



Programs and Services

School-Based Services

- Trauma-Informed Clinical Care
- Wraparound Care Coordination with Family Support Funds
- Extra-Curricular Enrichment
- School Safety and Crisis Preparation
- Professional Development and Consultation in Trauma-Informed Practices



Community Services

- Outpatient Clinical
- Psychiatry
- Wraparound Care Coordination with Family Support Funds
- Mobile Crisis Intervention
- Community Healing Support Team

Youth Development Programs

- Saturday Success Academy
- School Vacation Fun Clubs
- Camp Farnam
- Career Skills Training



Mobile Crisis Intervention Community Healing Support Team

Mobile Crisis clinicians provide mobile and telephone crisis response

and stabilization 24 hours per day, 365 days per year

- Access via **2-1-1** and clinician on site within 45 minutes
- Funded by Department of Children and Families

Community Healing Support Team provides services and referrals following community violence and other traumatic incidents

- Access via **1-844-NHV-SUPPORT** with response within 48 hours
- Funded by Town of Hamden and City of New Haven






School-Based Services: Goals

- Improve students' daily functioning
- Reduce severity of behavior and mental health problems
- Decrease PTSD symptoms and severity
- Improve school attendance and academic performance
- Decrease suspensions
- Resolve families' basic needs gaps
- Increase family stability






First Year of Partnership with



- 2022-2023 school year
- Clinical care in school and students' homes
 - 2 Full time clinicians: 1 at High School, 1 at Middle School
- **Coaching and support** for school staff managing challenging classroom situations
- Wraparound care coordination for whole family support
 - 4 Full time Care Coordinators: 2 at High School, 2 at Middle
 School
- Reporting on assessment findings, too early for most outcomes






Wraparound Care Coordination

- Care Coordinators hold State Certification and trained in the Wraparound process
- Full time including summer months
- Strength-Based, Whole-Family Support
- Build Child Family Teams with natural, informal, and formal supports
- Targeted Parent and Teacher Support
- School Meetings
- Family Support Funds for emergencies and prevent destabilization






Trauma-Informed Clinical Care

- Master's Level clinicians with specialized training in trauma-informed practices
- Full-time including summer months
- Screening for PTSD and Depression
- Group, Individual, and Family Treatment
- Student Pull Outs, Teacher and Paraprofessional Pull Outs
- Classroom Observation and Teacher Support
- Home Visits
- Crisis Support





Learning Systems and Customizing Processes

- Participated in the Hamden High School Governance meeting, SSST Leadership meetings, All-Staff meetings, MTSS and House Meetings, Open Houses, Orientations, and various workshops
- **Developed** customized referral system and process with Cornell Scott
- **Responded** in collaboration with Clifford Beers' Community Healing Response Team to crisis calls
- **Designated** spaces for CBCCC staff within each school



Who We Served

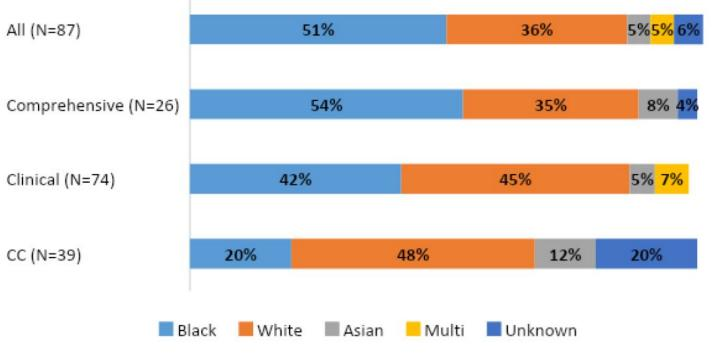
- 90 students received services
 - 49 received clinical care only
 - 16 received care coordination only
 - 25 received both clinical care and care coordination (comprehensive care)
- Ad hoc crisis management and stabilization for additional students as needed

School	Care Coordination	Clinical Care	Comprehensive Care
Hamden High School	8	27	16
Hamden Middle School	8	22	9



Who We Served

Racial Breakdown by Services Received

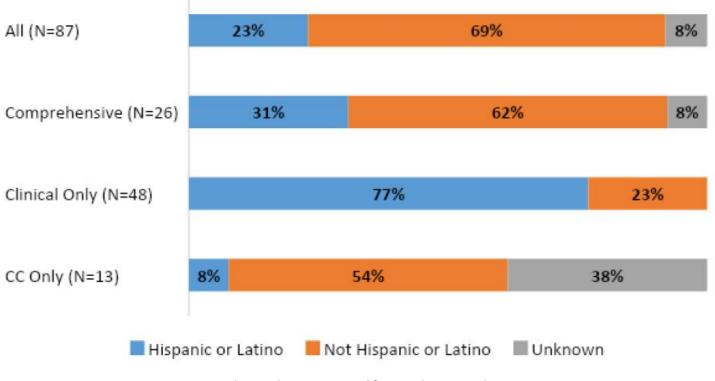


Note: Racial data not reported for 3 students served



Who We Served

Ethnicity Breakdown by Program Category



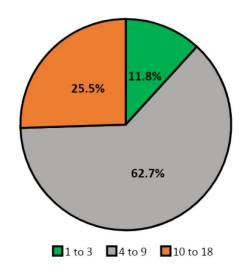
Note: Ethnicity data not reported for 3 students served



Findings: Traumatic Events

Of the 53 students screened for traumatic events, 100% experienced some form of trauma.

Number of traumas reported:





Findings: Traumatic Events

Trauma	N	N Yes	% Yes
Has anyone close to you been very sick or injured?	50	47	94.0%
Have you seen someone else being slapped, punched, or hit by someone?	51	44	86.3%
Has anyone close to you died?	50	40	80.0%
Have you seen someone else getting beaten up?	51	37	72.5%
Have you yourself been slapped, punched, or hit by someone?	51	34	66.7%
Have you seen a serious accident, where someone could have been (or was) badly hurt or died?	51	27	52.9%
Have you seen someone else being told they were going to be hurt?	50	25	50.09
Have you had a serious illness or injury, or had to be rushed to the hospital?	51	23	45.19
Has anyone told you they were going to hurt you?	51	20	39.2%
Have you had to be separated from your parent or someone you depend on for more than a few days when you didn't want to be?	51	18	35.3%
Have you been in a serious accident, where you could have been badly hurt or could have been killed?	50	17	34.0%
Have you thought that you or someone you know would get badly hurt during a natural disaster such as a hurricane, flood, or earthquake?	50	13	26.0%
Have you been beaten up?	50	10	20.0%
Have you been attacked by a dog or other animal?	51	9	17.6%
Have you seen someone else being attacked or stabbed with a knife?	51	9	17.6%
Have you seen someone pointing a real gun at someone else?	51	9	17.6%
Have you seen someone else being shot at or shot with a real gun?	50	6	12.09



Findings: Post-Traumatic Stress

- 53 students completed Post-Traumatic Stress Assessment (CPSS V)
- Scale 0 to 80, with higher scores indicating higher levels of PTSD symptom severity
- 45% (24 students) indicated a clinical level of PTSD
- 24% (13 students) indicated borderline PTSD symptoms



Findings: Mental Health

OHIO Scales measure Problem Severity, the degree to which students struggle with general mental health problems, and Daily Functioning, the degree to which students are able to function in daily life. Higher Problem Severity indicates worse mental health, while higher Daily Functioning indicates better functioning.

OHIO Completed By	Problem Severity	Daily Functioning
Student	N = 50, M = 21.5 (SD = 13.8)	N = 49, M = 54.8 (SD = 13.1)
Caregiver	N = 49, M = 17.6 (SD = 10.1)	N = 49, M = 56.7 (SD = 11.9)
Staff	N = 62, M = 50.5 (SD = 9.3)	N = 62, M = 18.7 (SD = 10.5)



Findings: Basic Needs

Students and their families are asked if they need or want assistance with important biological, psychological, and social

needs

Basic Need Category	N	%
Financial Need	32	57%
Housing Need	26	46%
Other	24	43%
Healthcare Access	20	36%
Domestic Violence	13	23%
Job/School	8	14%



Findings: Basic Needs

Of the 37 students discharged, 20 (54.1%) had no remaining basic needs and a majority reported significant reduction

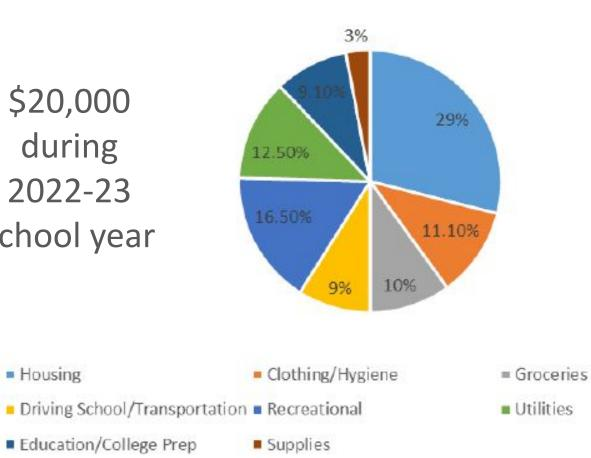
Bio/Pscyho/Social Need at intake		N of matched clients who still have this need	Percent Reduction
Financial Need	32	2	93.8%
Housing Need	26	2	92.3
Healthcare Access	20	1	95%
Job/School	8	2	75%
Domestic Violence	13	0	100%
Other	24	5	79.2%



Family Support Funds

\$20,000 during 2022-23 school year

Housing





Clinical Goals for 2023-24

- Continue to provide one-on-one, family, and group therapeutic support to students; coaching and emotional support to teachers and other staff; and ad hoc crisis management and critical event support as needed
- Further connections with students and staff to promote mental health awareness and strengthen messaging for students about how to access help
- Classroom-wide screening for PTSD, depression, and anxiety
- Document clinical outcomes





Care Coordination Goals for 2023-24

- Continue to provide strength-based, whole-family support via Child Family Teams with natural, informal, and formal supports
- Facilitate distribution of Family Support Funds for emergencies, to prevent destabilization
- Enhance outreach to improve understanding and awareness of Care Coordination
- Increase the number of referrals, especially from Hamden Middle School




Anticipated Outcomes

Services have a transformative impact on kids and families


Decreased

- Unmet basic needs
- Problem severity
- PTSD symptoms and severity



Improved

- Daily functioning
- School attendance and academic performance (preliminary data)









Clifford Beers Community Care Center

A Clifford Beers Community Health Partner

Questions? www.cliffordbeersccc.org

