School Quality Survey of Parents, Staff, and Students: Bryant Elementary School

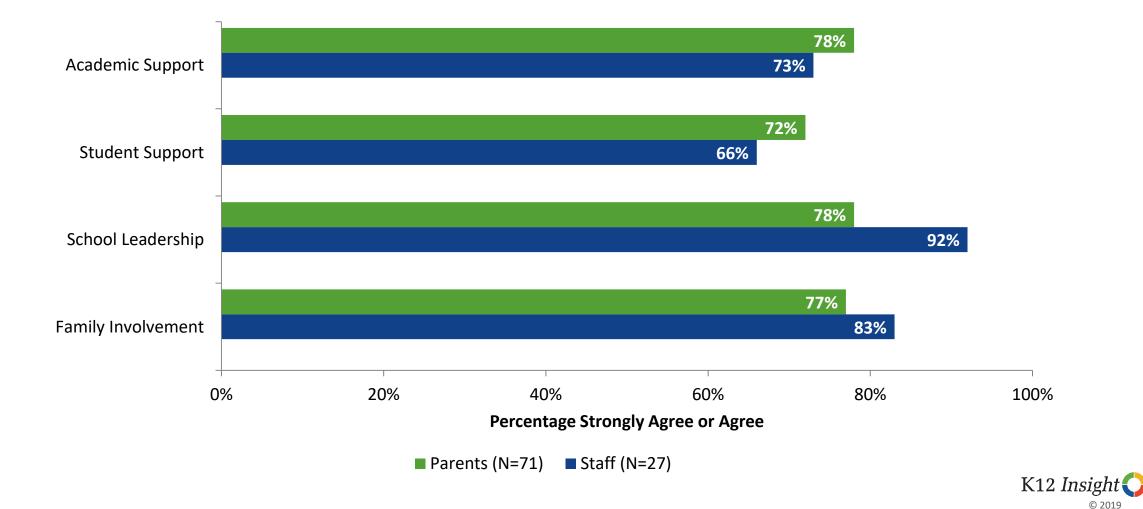
Results

2018-2019 SY

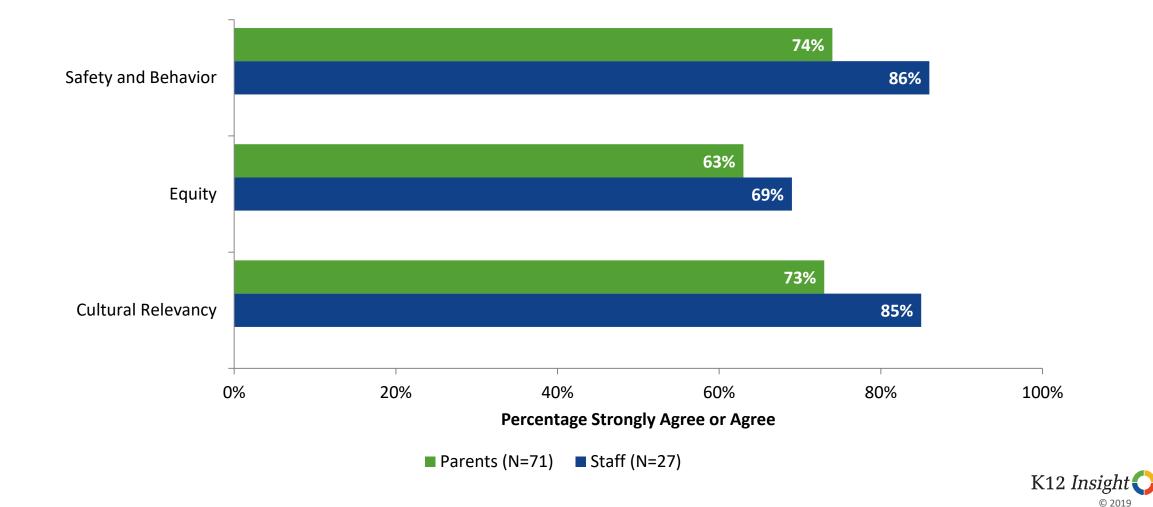




Dimension Scores: Comparison by Respondent Type

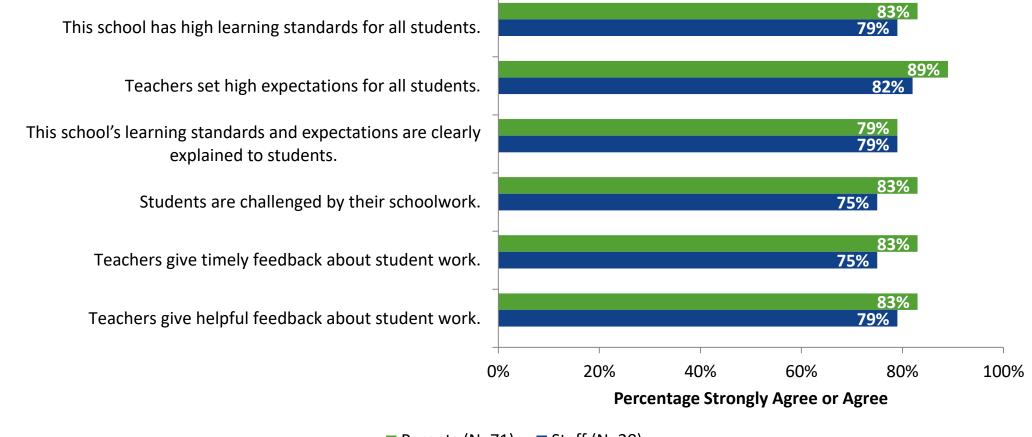


Dimension Scores: Comparison by Respondent Type (Continued)



Academic Support: Comparison by Respondent Type

How strongly do you disagree or agree with the following statements?

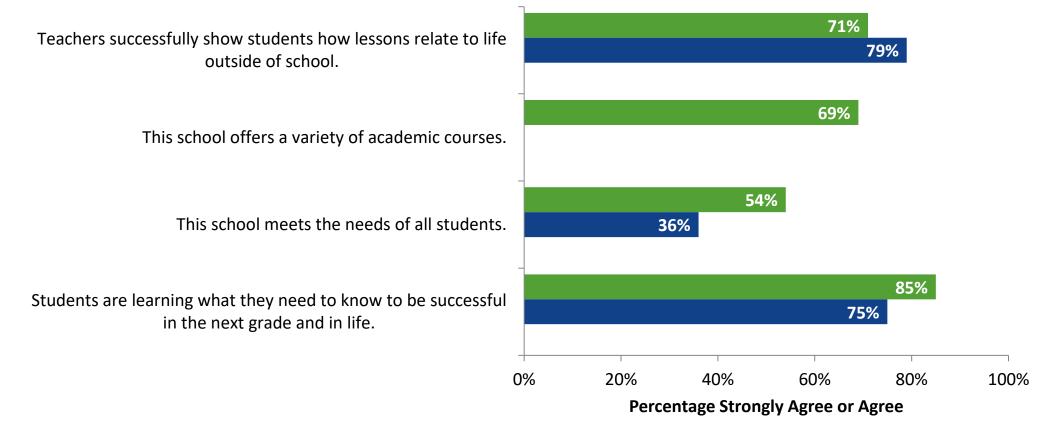


■ Parents (N=71) ■ Staff (N=28)

K12 Insight

Academic Support: Comparison by Respondent Type (Continued)

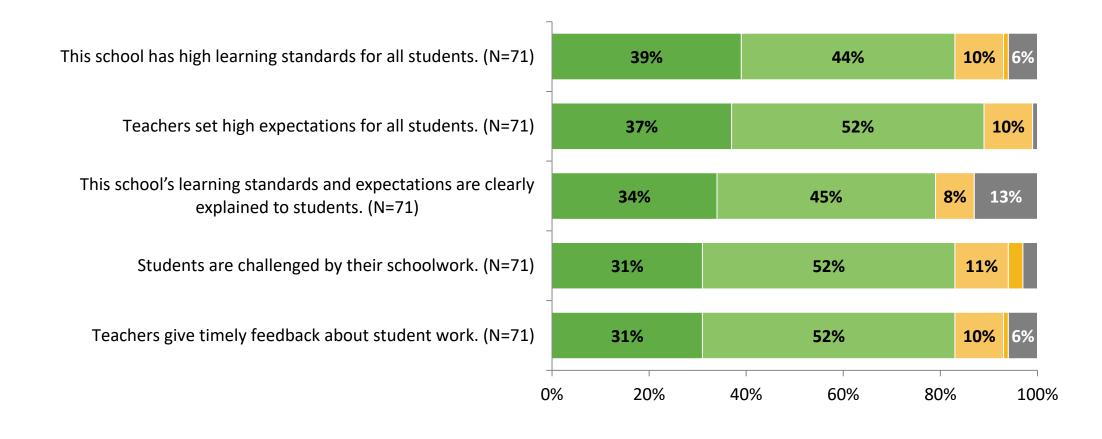
How strongly do you disagree or agree with the following statements?



■ Parents (N=71) ■ Staff (N=28)

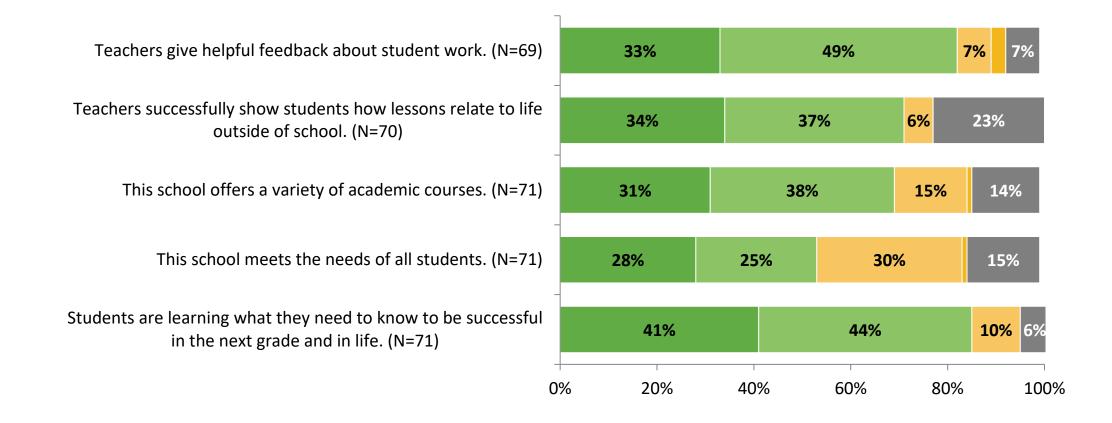
K12 Insight

Academic Support





Academic Support (Continued)

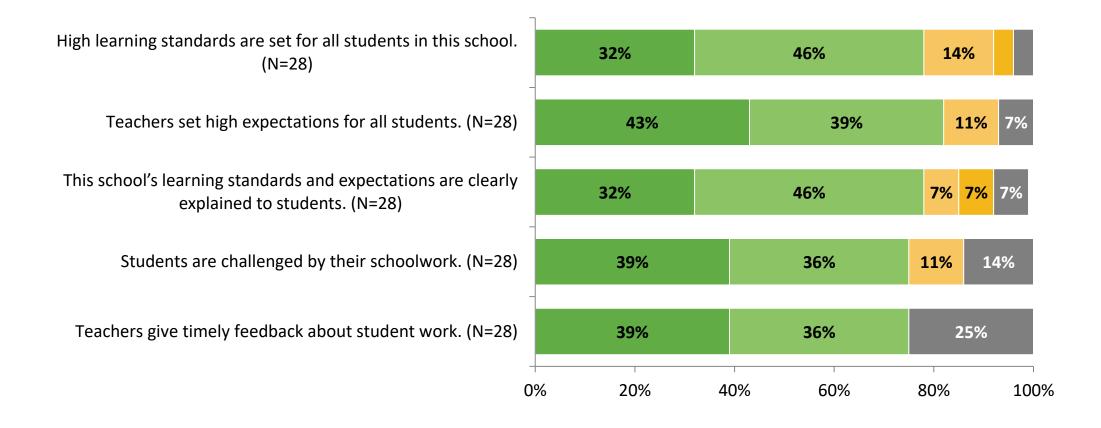




Staff

Academic Support

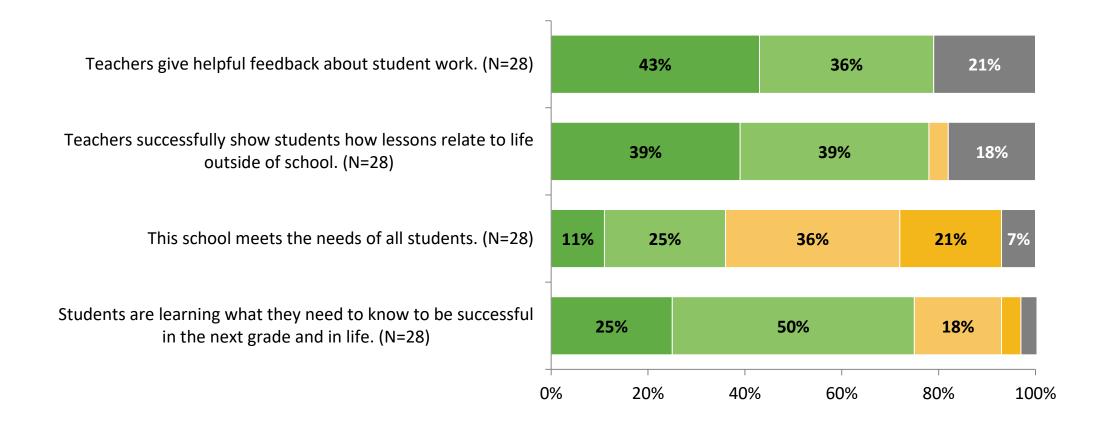
How strongly do you disagree or agree with the following statements?



Strongly Agree Agree Disagree Strongly Disagree Don't Know



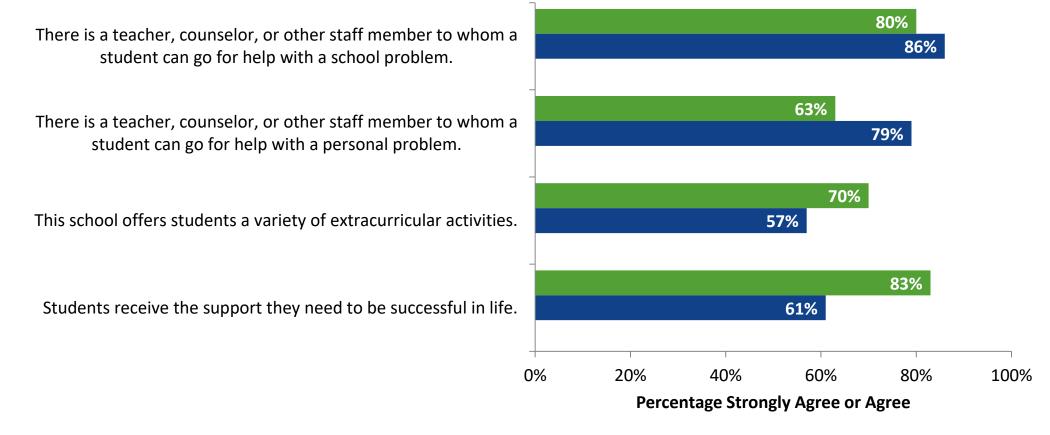
Academic Support (Continued)





Student Support: Comparison by Respondent Type

How strongly do you disagree or agree with the following statements?

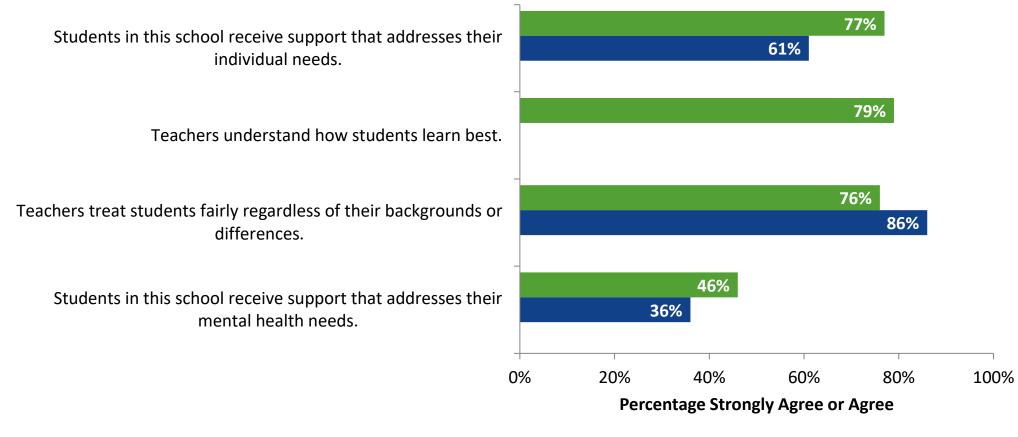


■ Parents (N=71) ■ Staff (N=28)

K12 Insight

Student Support: Comparison by Respondent Type (Continued)

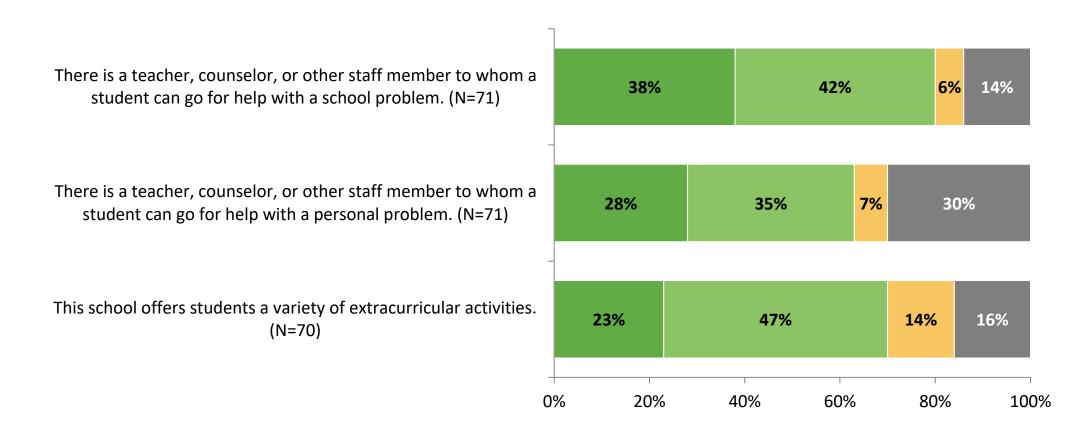
How strongly do you disagree or agree with the following statements?



■ Parents (N=71) ■ Staff (N=28)

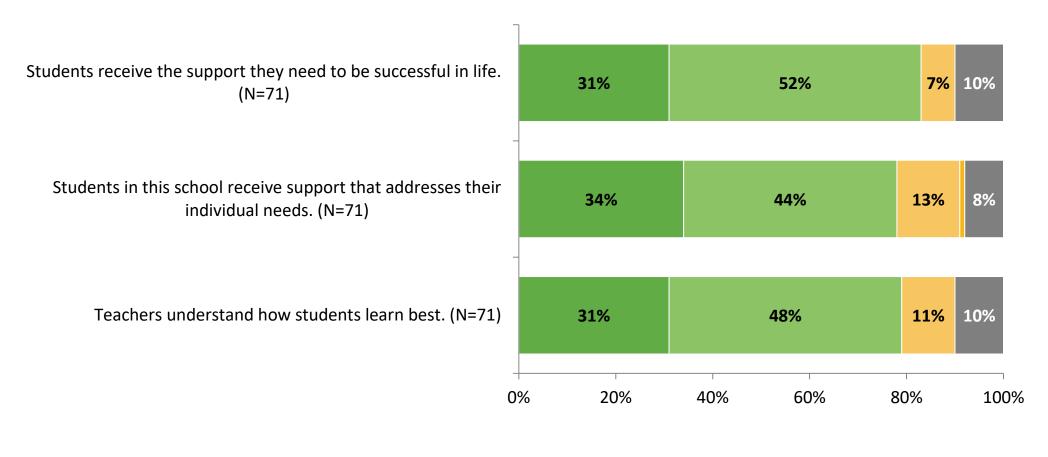
K12 Insight

Student Support



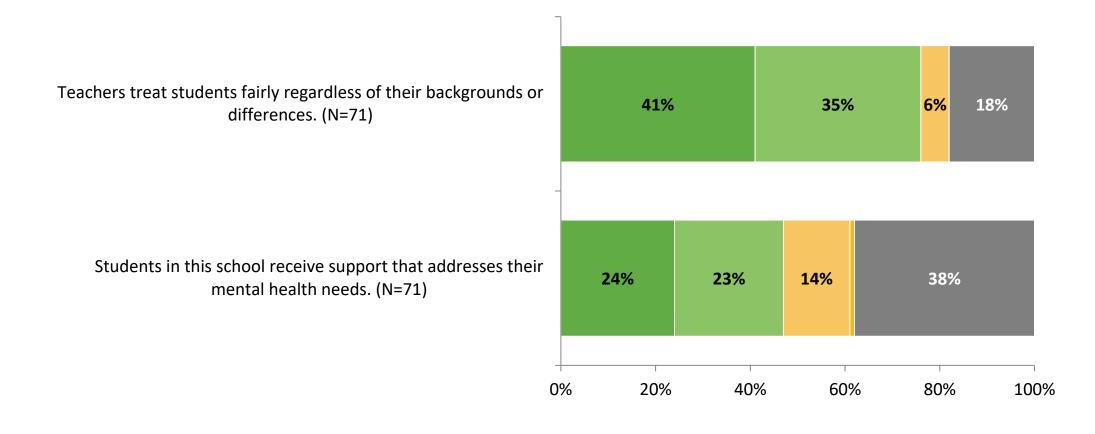


Student Support (Continued)



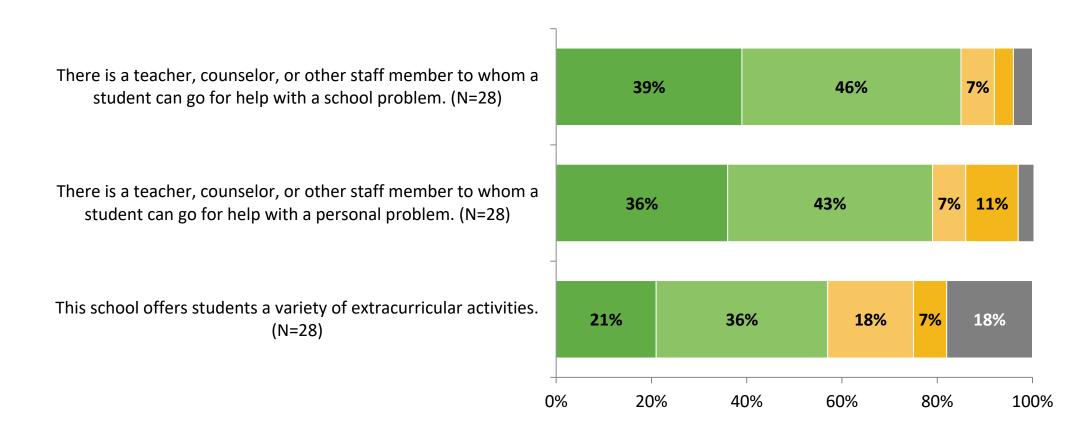


Student Support (Continued)



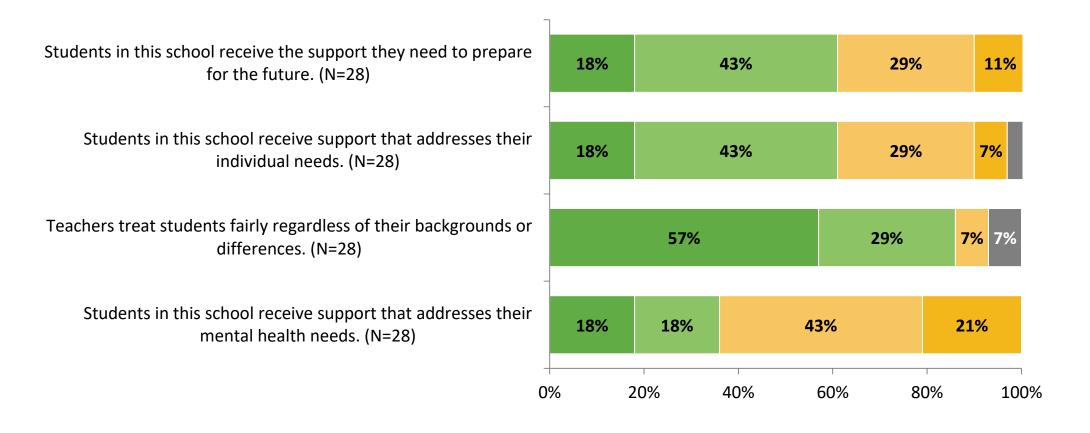


Student Support





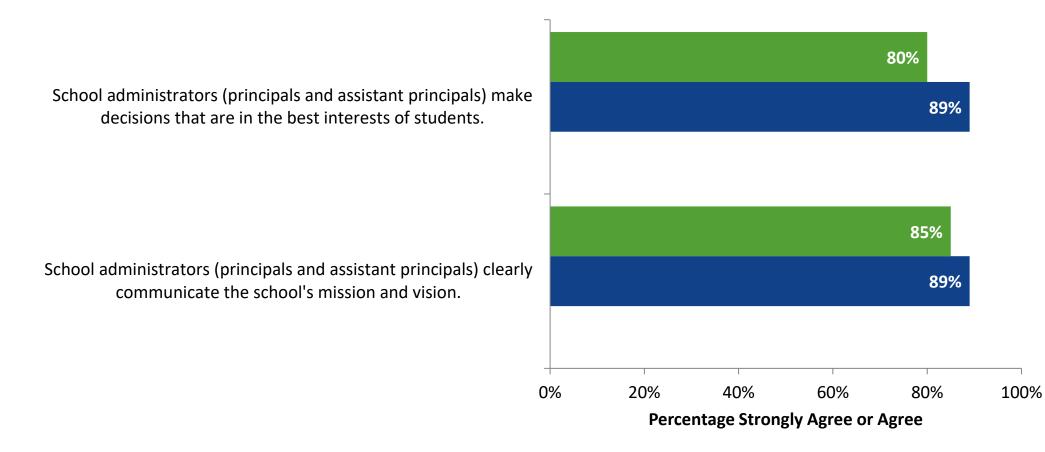
Student Support (Continued)





School Leadership: Comparison by Respondent Type

How strongly do you disagree or agree with the following statements?

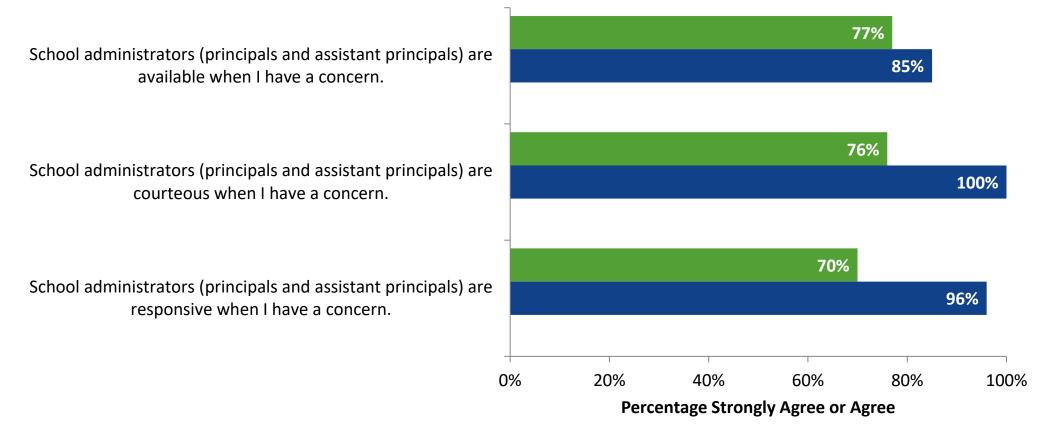


■ Parents (N=71) ■ Staff (N=27)

K12 Insight

School Leadership: Comparison by Respondent Type (Continued)

How strongly do you disagree or agree with the following statements?

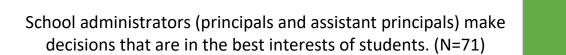


■ Parents (N=71) ■ Staff (N=27)

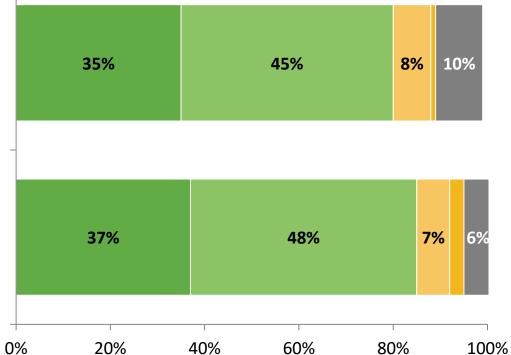
K12 Insight

School Leadership

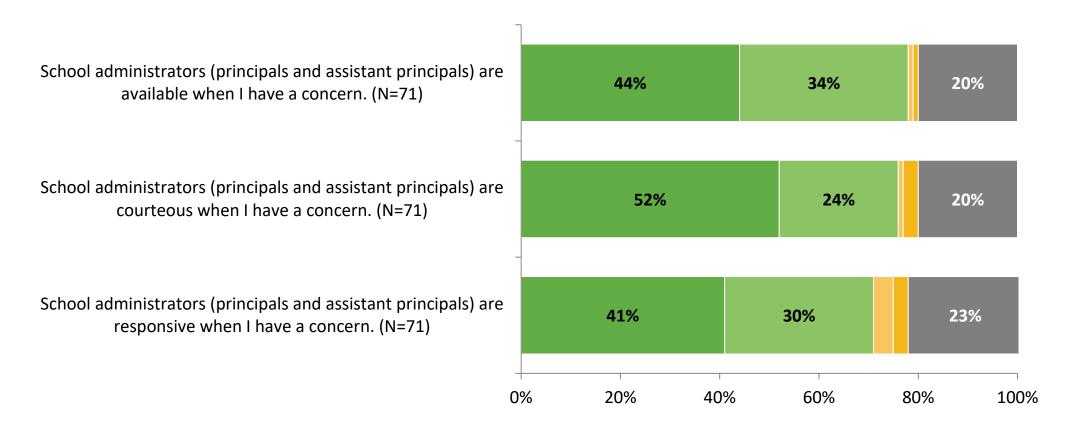
How strongly do you disagree or agree with the following statements?



School administrators (principals and assistant principals) clearly communicate the school's mission and vision. (N=71)



School Leadership (Continued)





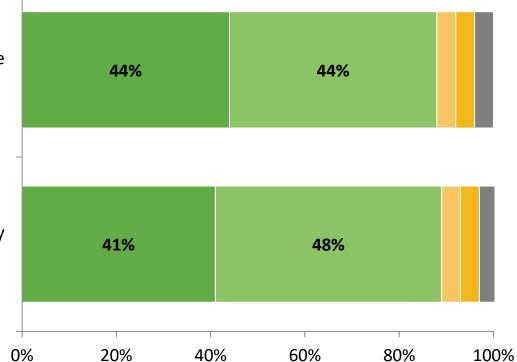
Staff

School Leadership

How strongly do you disagree or agree with the following statements?

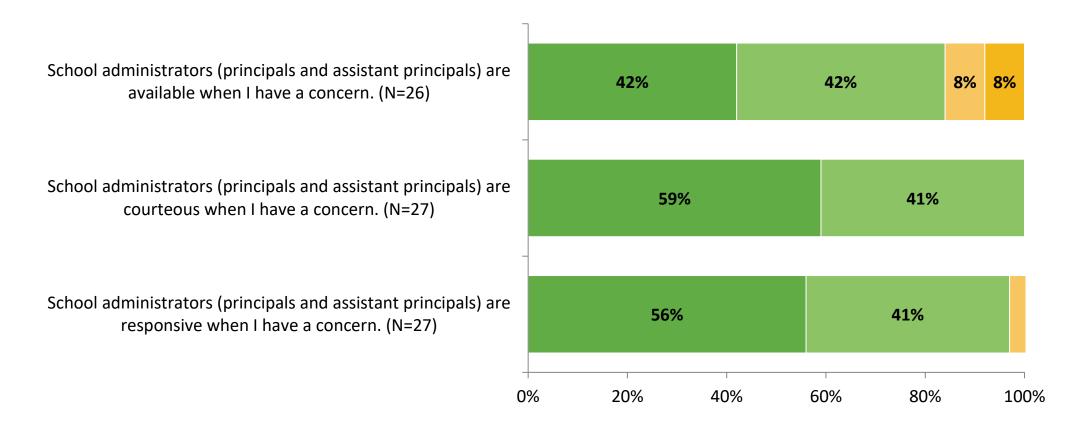
School administrators (principals and assistant principals) make decisions that are in the best interests of students. (N=27)

School administrators (principals and assistant principals) clearly communicate the school's mission and vision. (N=27)





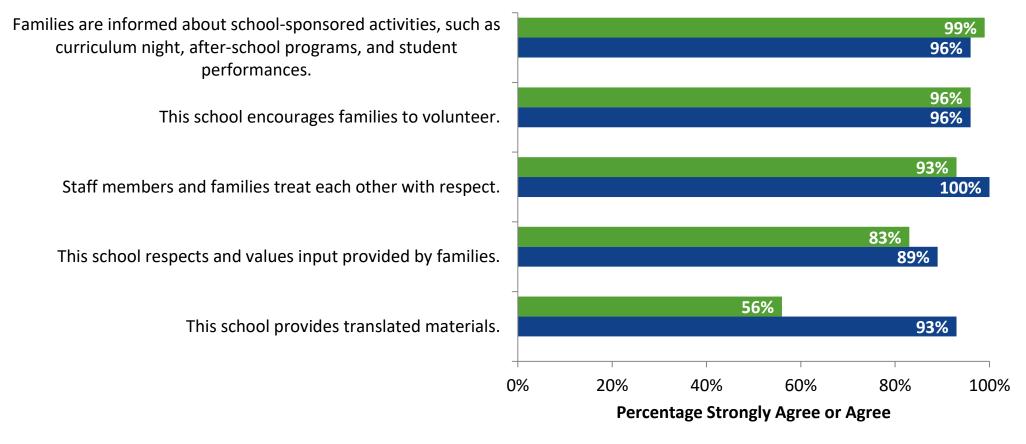
School Leadership (Continued)





Family Involvement: Comparison by Respondent Type

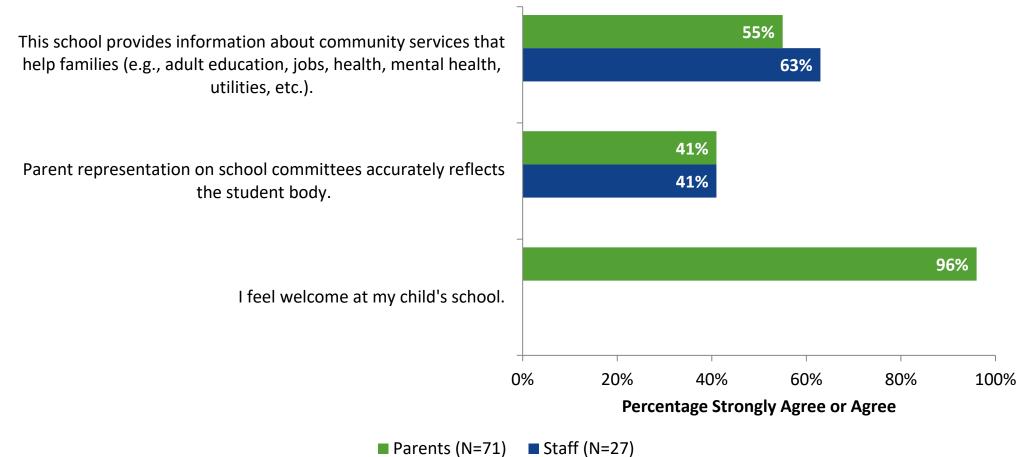
How strongly do you disagree or agree with the following statements?



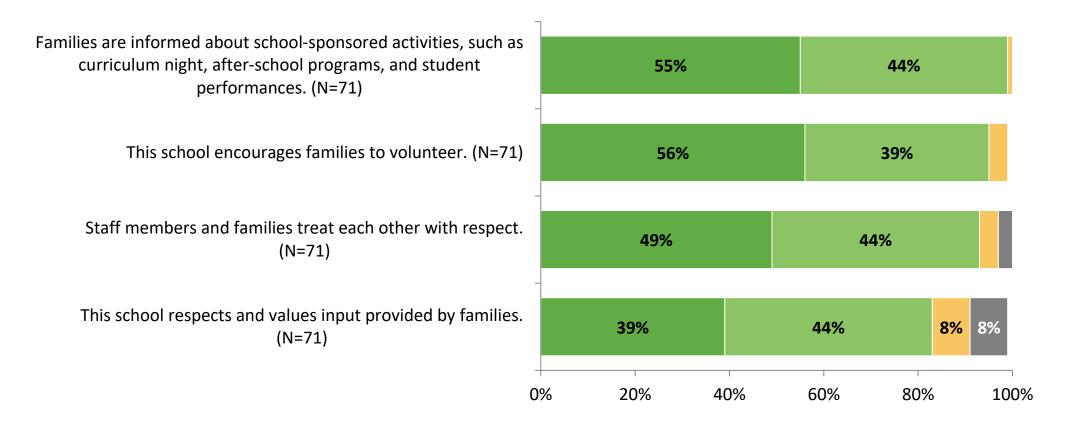
■ Parents (N=71) ■ Staff (N=27)



Family Involvement: Comparison by Respondent Type (Continued)



Family Involvement





Family Involvement (Continued)

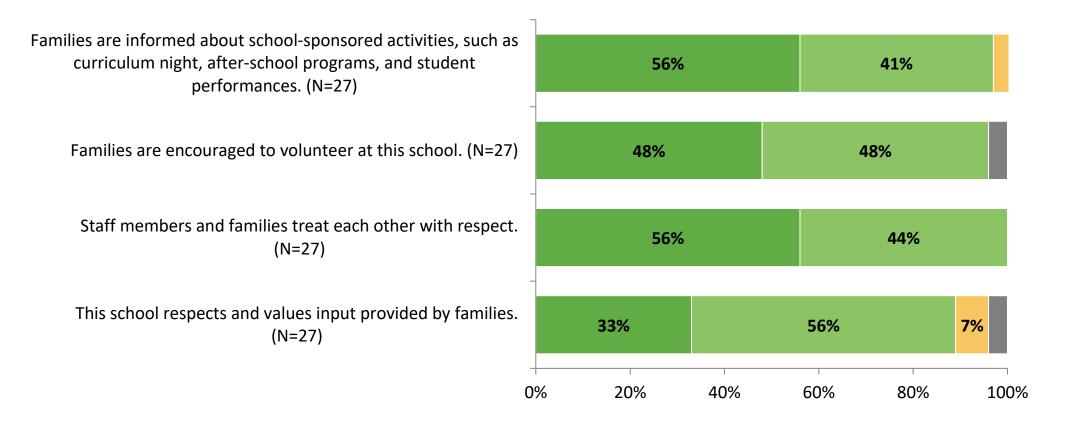
How strongly do you disagree or agree with the following statements?

This school provides translated materials. (N=71) 39% 32% 24% This school provides information about community services that help families (e.g., adult education, jobs, health, mental health, 8% 24% 31% 34% utilities, etc.). (N=71) Parent representation on school committees accurately reflects 15% 6% 15% 25% 38% the student body. (N=71) I feel welcome at my child's school. (N=70) 46% 50% 0% 20% 40% 60% 80% 100%



Staff

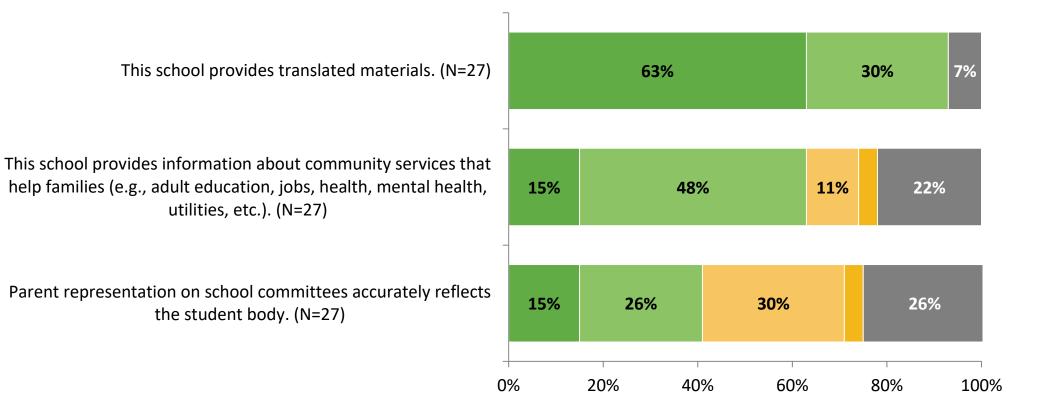
Family Involvement





Family Involvement (Continued)

How strongly do you disagree or agree with the following statements?

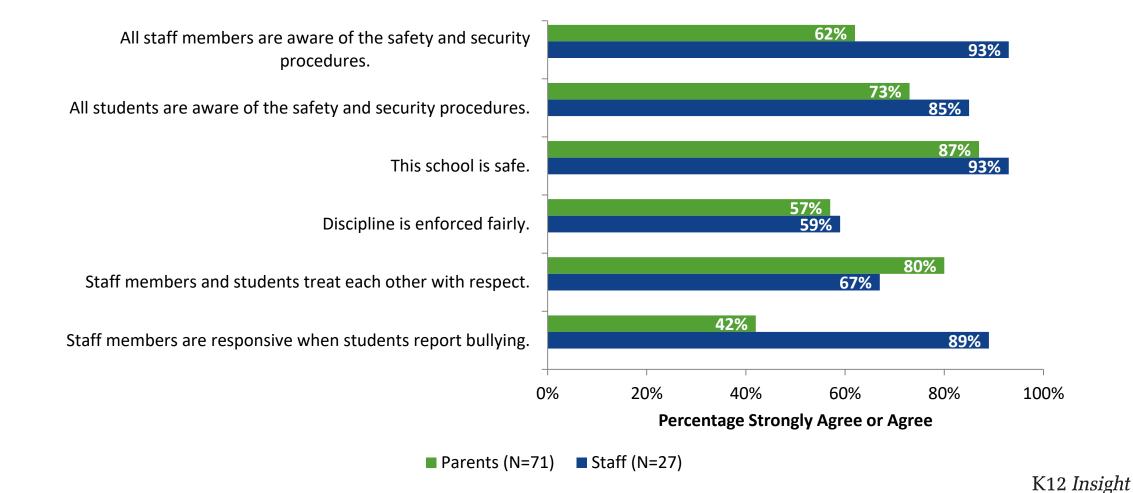


Strongly Agree Agree Disagree Strongly Disagree Don't Know



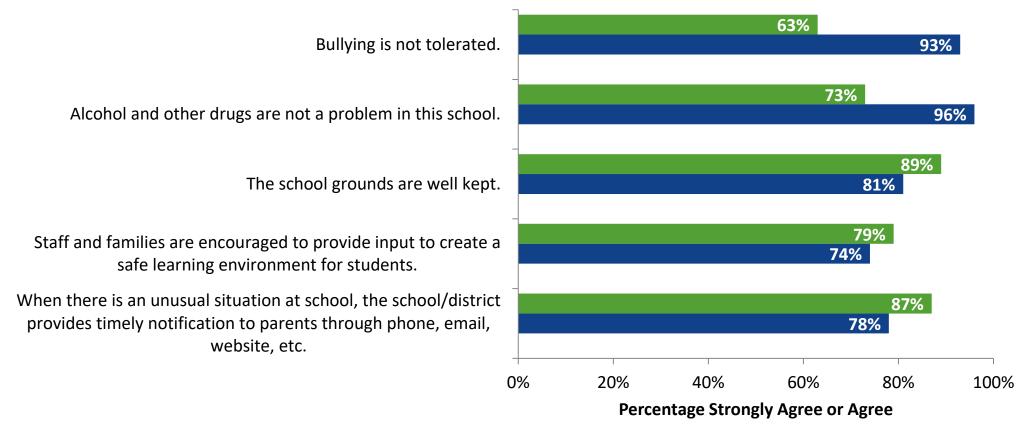
Safety and Behavior: Comparison by Respondent Type

How strongly do you disagree or agree with the following statements?



Safety and Behavior: Comparison by Respondent Type (Continued)

How strongly do you disagree or agree with the following statements?

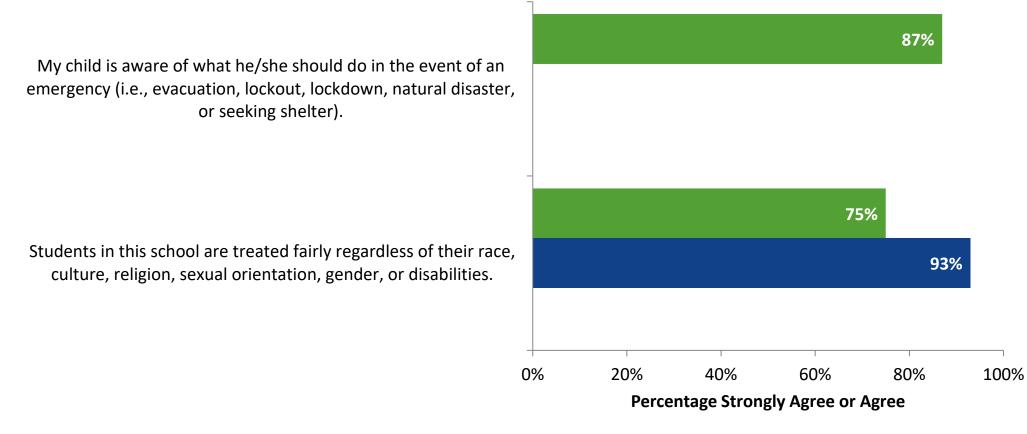


■ Parents (N=71) ■ Staff (N=27)

K12 Insigh

Safety and Behavior: Comparison by Respondent Type (Continued)

How strongly do you disagree or agree with the following statements?

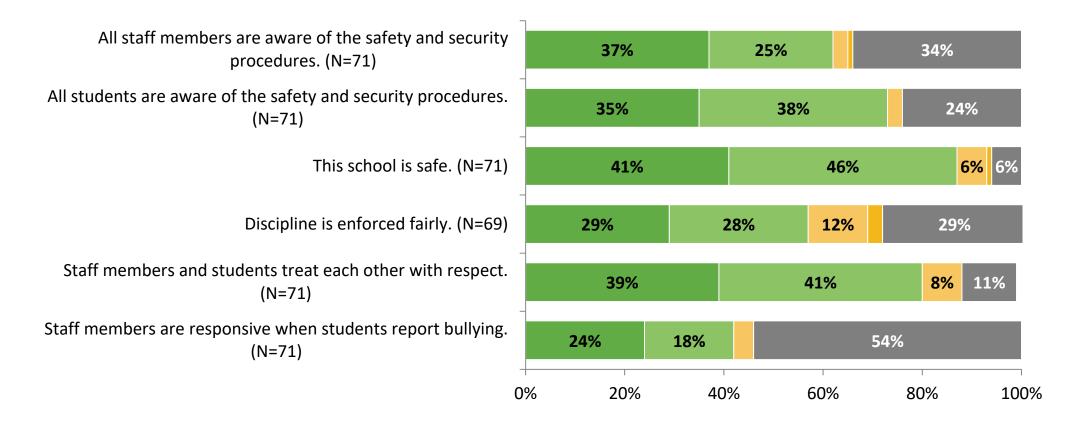


■ Parents (N=71) ■ Staff (N=27)

K12 Insigh

Safety and Behavior

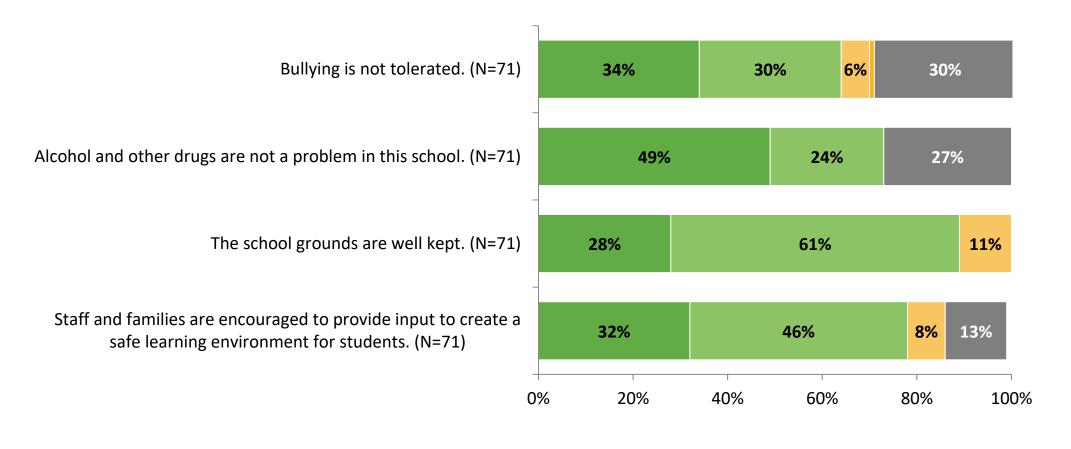
How strongly do you disagree or agree with the following statements?



■ Strongly Agree ■ Agree ■ Disagree ■ Strongly Disagree ■ Don't Know



Safety and Behavior (Continued)

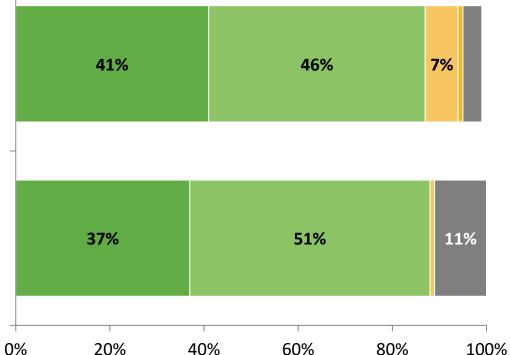




Safety and Behavior (Continued)

How strongly do you disagree or agree with the following statements?

When there is an unusual situation at school, the school/district provides timely notification to parents through phone, email, website, etc. (N=71)



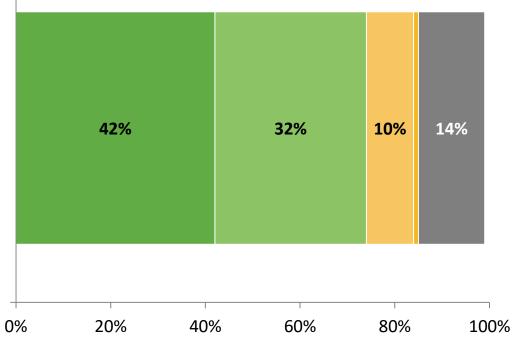
My child is aware of what he/she should do in the event of an emergency (i.e., evacuation, lockout, lockdown, natural disaster, or seeking shelter). (N=71)



Safety and Behavior (Continued)

How strongly do you disagree or agree with the following statements?

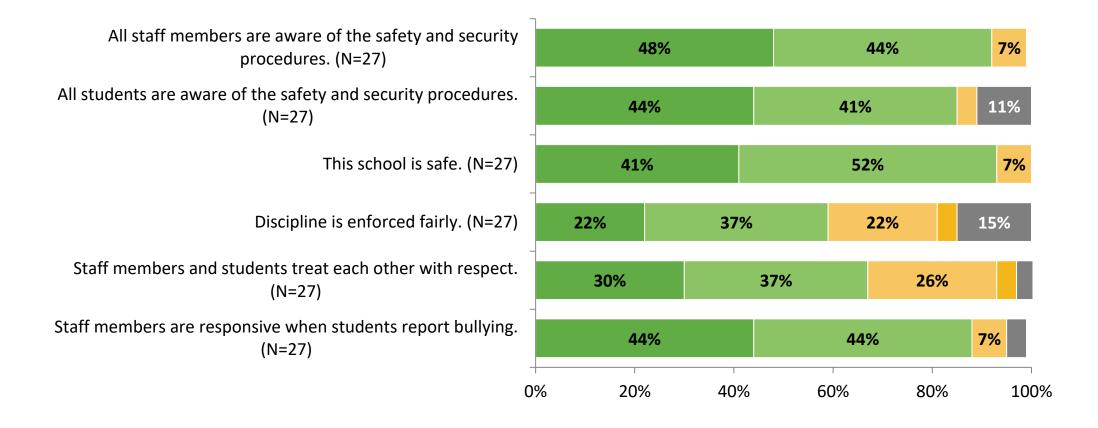
Students in this school are treated fairly regardless of their race, culture, religion, sexual orientation, gender, or disabilities. (N=71)





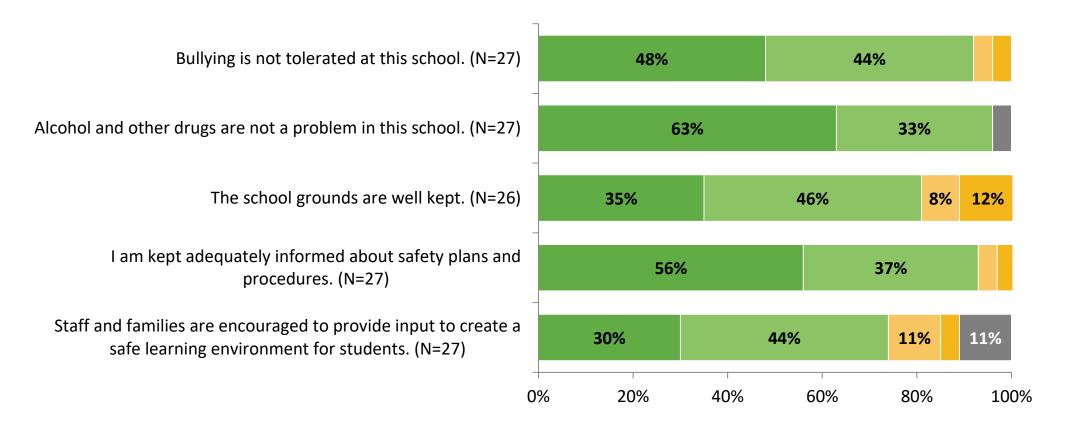
Staff

Safety and Behavior





Safety and Behavior (Continued)

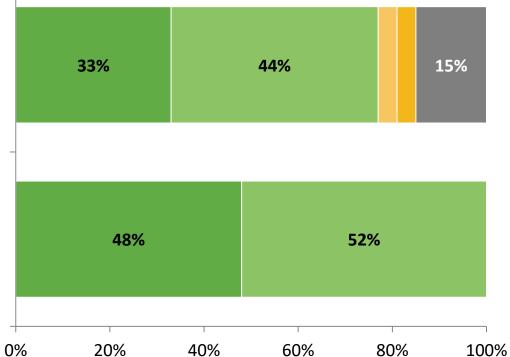




Safety and Behavior (Continued)

How strongly do you disagree or agree with the following statements?

When there is an unusual situation at school, the school/district provides timely notification to parents through phone, email, website, etc. (N=27)



Students are aware of what they should do in the event of an emergency (i.e., evacuation, lockout, lockdown, natural disaster, or seeking shelter). (N=27)

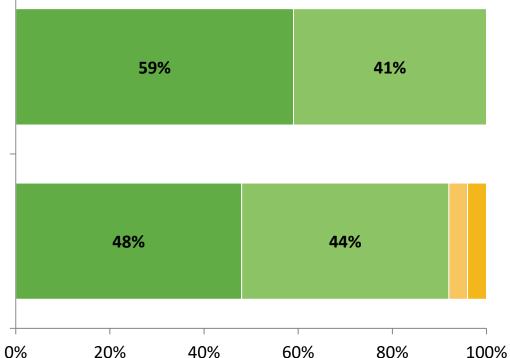
Strongly Agree Agree Disagree Strongly Disagree Don't Know



Safety and Behavior (Continued)

How strongly do you disagree or agree with the following statements?

Teachers are aware of what they should do in the event of an emergency (i.e., evacuation, lockout, lockdown, natural disaster, or seeking shelter). (N=27)

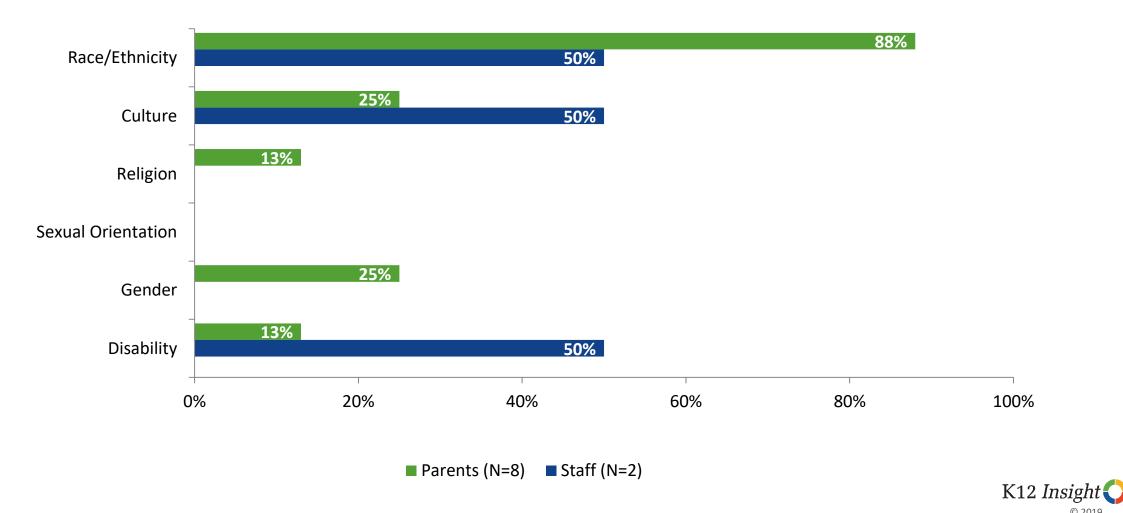


Students in this school are treated fairly regardless of their race, culture, religion, sexual orientation, gender, or disabilities. (N=27)



Unfair Treatment: Comparison by Respondent Type

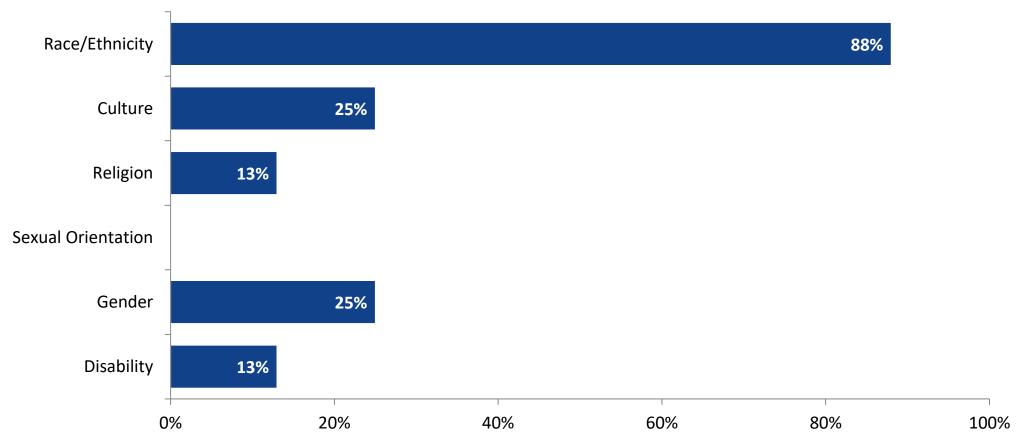
For which of the following are students treated unfairly?



© 2019

Unfair Treatment

For which of the following are students treated unfairly? (N=8)



K12 Insight

© 2019

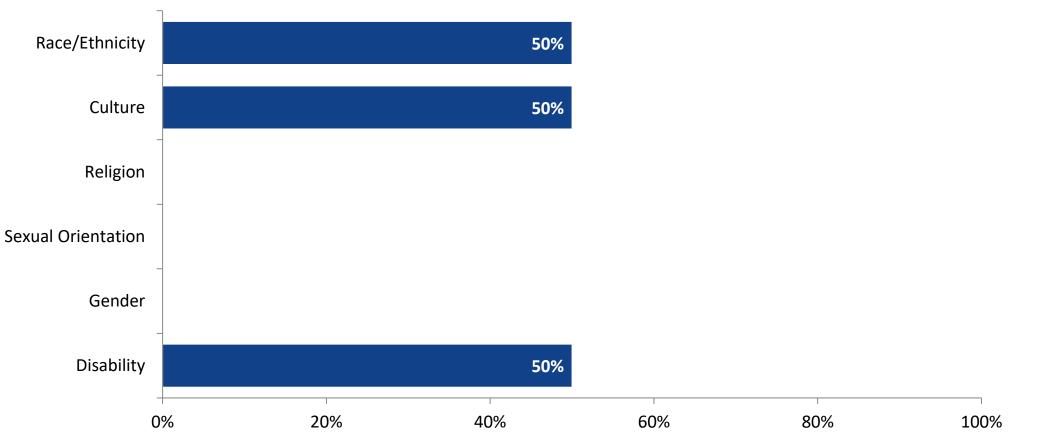
Note: Only participants who indicated they strongly disagree or disagree that students are treated fairly regardless of their race, culture, religion, sexual orientation, gender, or disabilities responded to this question. The sum of percentages may exceed 100% because participants could select more than one response option.

41

Staff

Unfair Treatment

For which of the following are students treated unfairly? (N=2)



K12 Insight

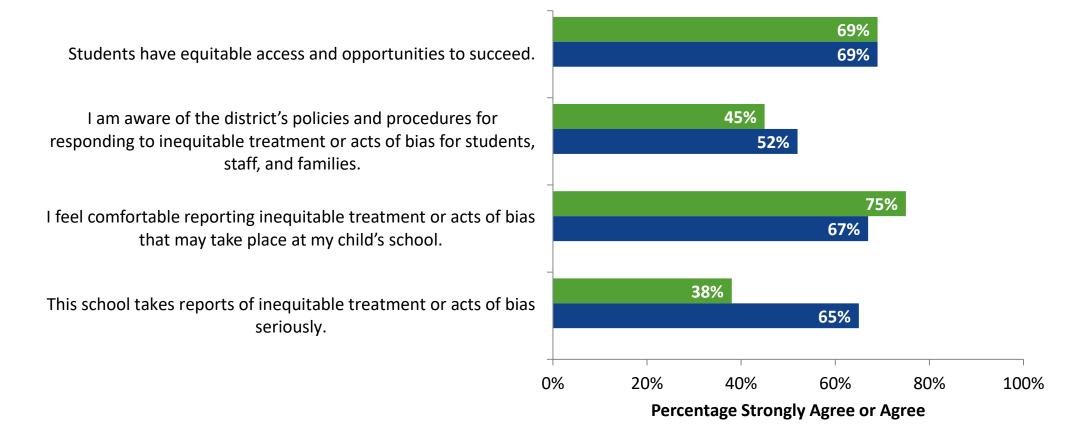
© 2019

Note: Only participants who indicated they strongly disagree or disagree that students are treated fairly regardless of their race, culture, religion, sexual orientation, gender, or disabilities responded to this question. The sum of percentages may exceed 100% because participants could select more than one response option.

42

Equity: Comparison by Respondent Type

How strongly do you disagree or agree with the following statements?

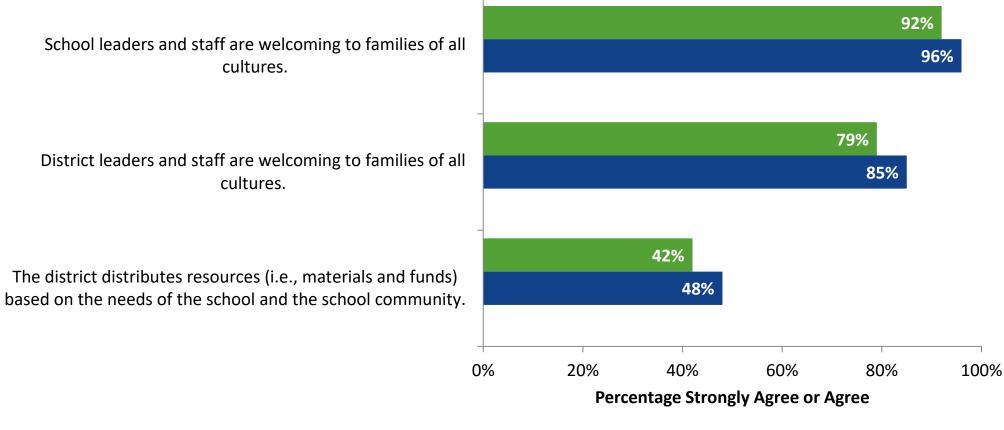


■ Parents (N=71) ■ Staff (N=27)



Equity: Comparison by Respondent Type (Continued)

How strongly do you disagree or agree with the following statements?

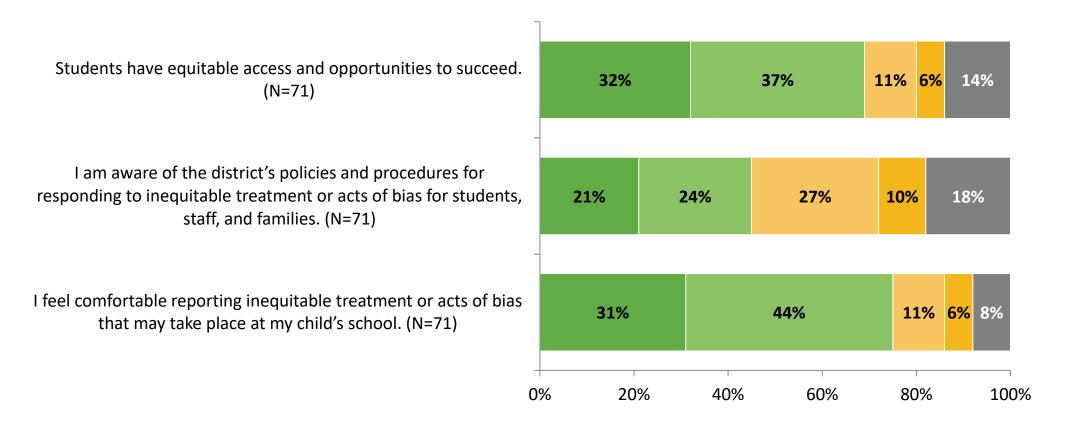


■ Parents (N=71) ■ Staff (N=27)

K12 Insight

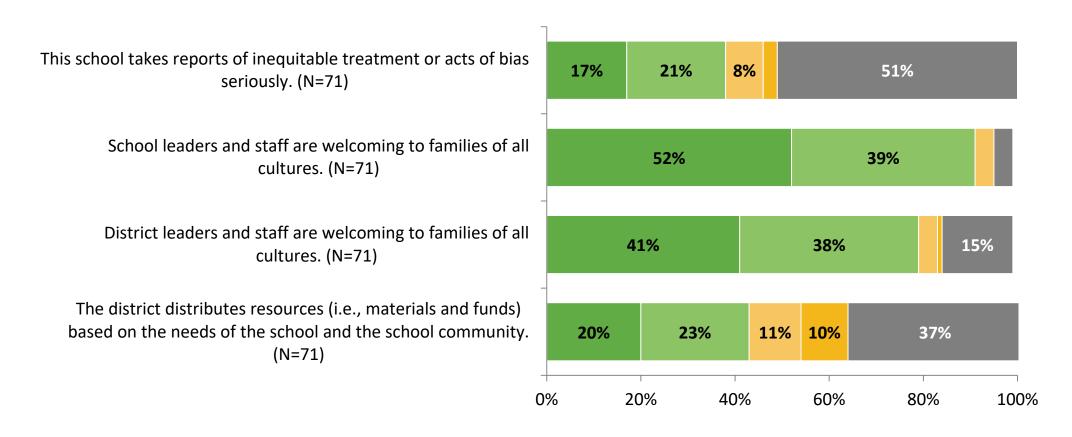
© 2019

Equity



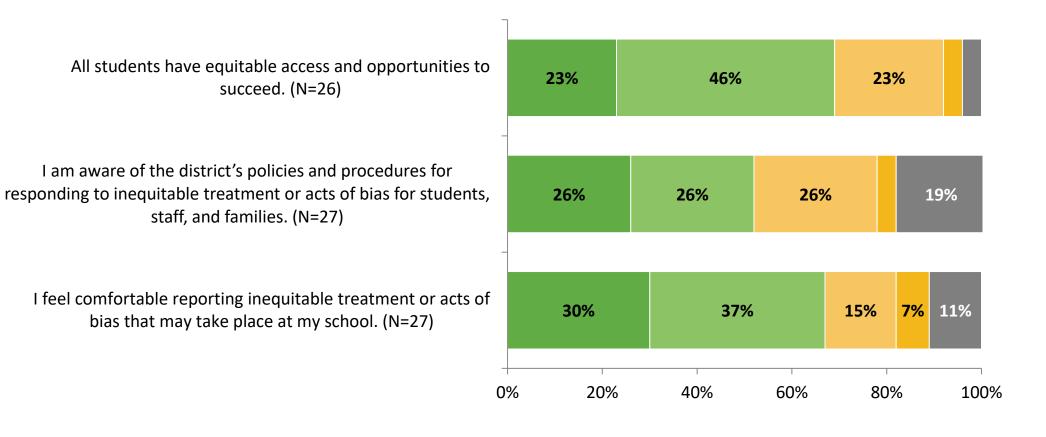


Equity (Continued)





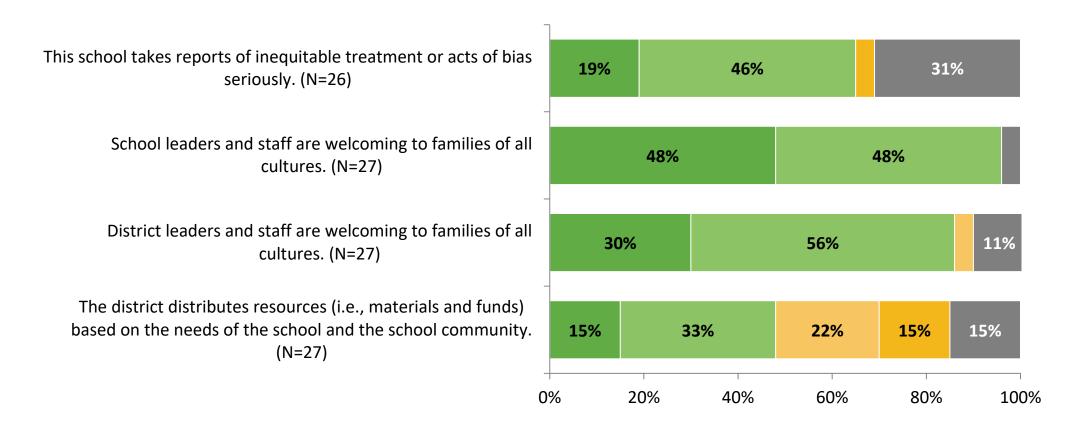
Equity





Staff

Equity (Continued)





Cultural Relevancy: Comparison by Respondent Type

How strongly do you disagree or agree with the following statements?

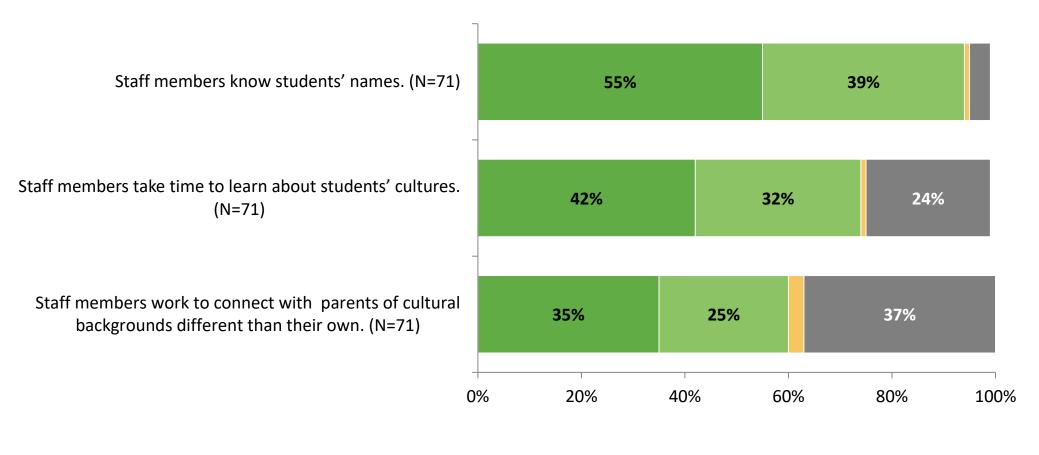
94% Staff members know students' names. 96% 75% Staff members take time to learn about students' cultures. 89% 61% Staff members work to connect with parents of cultural 78% backgrounds different than their own. 54% Teachers vary their instruction to include the culture of each of 67% their students. 80% Books, handouts, pictures, posters, and other materials in the 85% classroom reflect multicultural and global awareness. 0% 20% 40% 60% 80% 100% Percentage Strongly Agree or Agree

■ Parents (N=71) ■ Staff (N=27)



Cultural Relevancy

How strongly do you disagree or agree with the following statements?

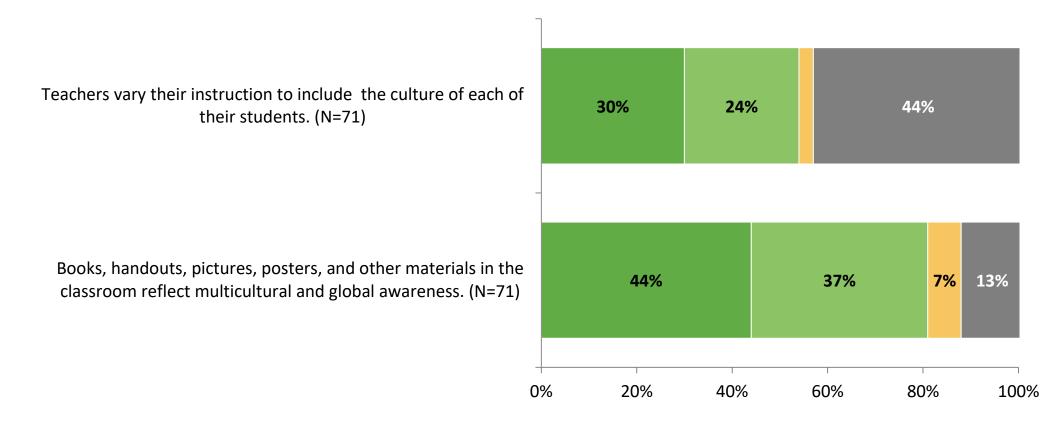


■ Strongly Agree ■ Agree ■ Disagree ■ Strongly Disagree ■ Don't Know



Cultural Relevancy (Continued)

How strongly do you disagree or agree with the following statements?



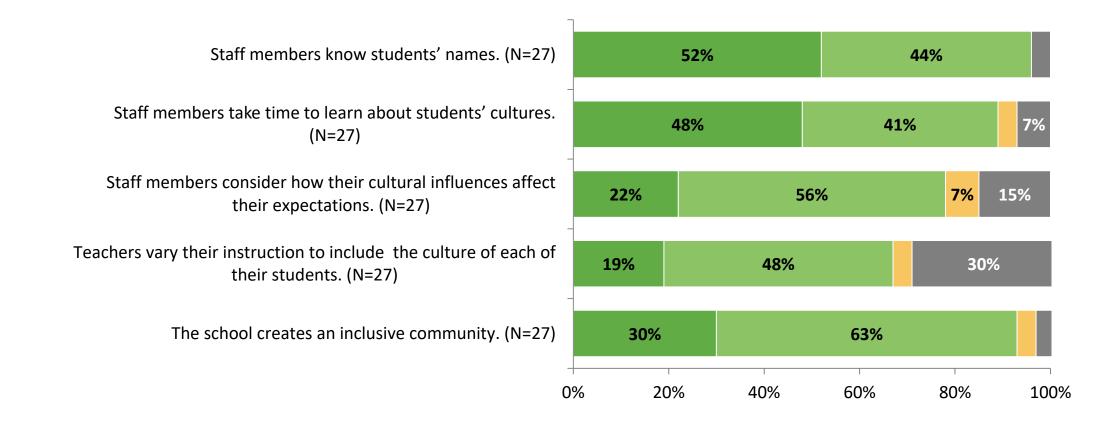
■ Strongly Agree ■ Agree ■ Disagree ■ Strongly Disagree ■ Don't Know



Staff

Cultural Relevancy

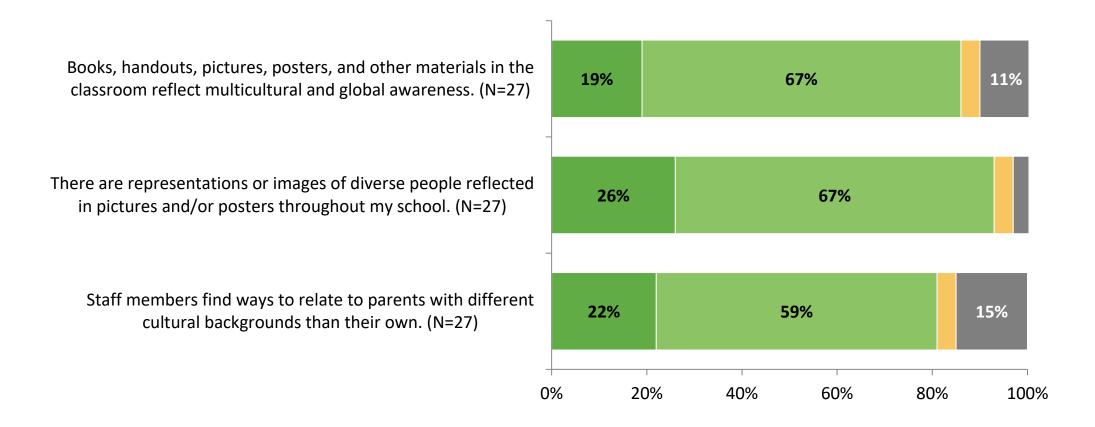
How strongly do you disagree or agree with the following statements?



Strongly Agree Agree Disagree Strongly Disagree Don't Know



Cultural Relevancy (Continued)





Highest Ranking Indicators

Survey Item	Percentage Strongly Agree or Agree (%)	School Climate Topic
Families are informed about school-sponsored activities, such as curriculum night, after-school programs, and student performances.	99%	Family Involvement
This school encourages families to volunteer.	96%	Family Involvement
I feel welcome at my child's school.	96%	Family Involvement
Staff members know students' names.	94%	Cultural Relevancy
Staff members and families treat each other with respect.	93%	Family Involvement



Lowest Ranking Indicators

Survey Item	Percentage Strongly Disagree or Disagree (%)	School Climate Topic
I am aware of the district's policies and procedures for responding to inequitable treatment or acts of bias for students, staff, and families.	37%	Equity
This school meets the needs of all students.	31%	Academic Support
The district distributes resources (i.e., materials and funds) based on the needs of the school and the school community.	21%	Equity
Parent representation on school committees accurately reflects the student body.	21%	Family Involvement
I feel comfortable reporting inequitable treatment or acts of bias that may take place at my child's school.	17%	Equity



Highest Ranking Indicators

Survey Item	Percentage Strongly Agree or Agree (%)	School Climate Topic
School administrators (principals and assistant principals) are courteous when I have a concern.	100%	School Leadership
Staff members and families treat each other with respect.	100%	Family Involvement
Students are aware of what they should do in the event of an emergency (i.e., evacuation, lockout, lockdown, natural disaster, or seeking shelter).	100%	Safety and Behavior
Teachers are aware of what they should do in the event of an emergency (i.e., evacuation, lockout, lockdown, natural disaster, or seeking shelter).	100%	Safety and Behavior
School administrators (principals and assistant principals) are responsive when I have a concern.	96%	School Leadership



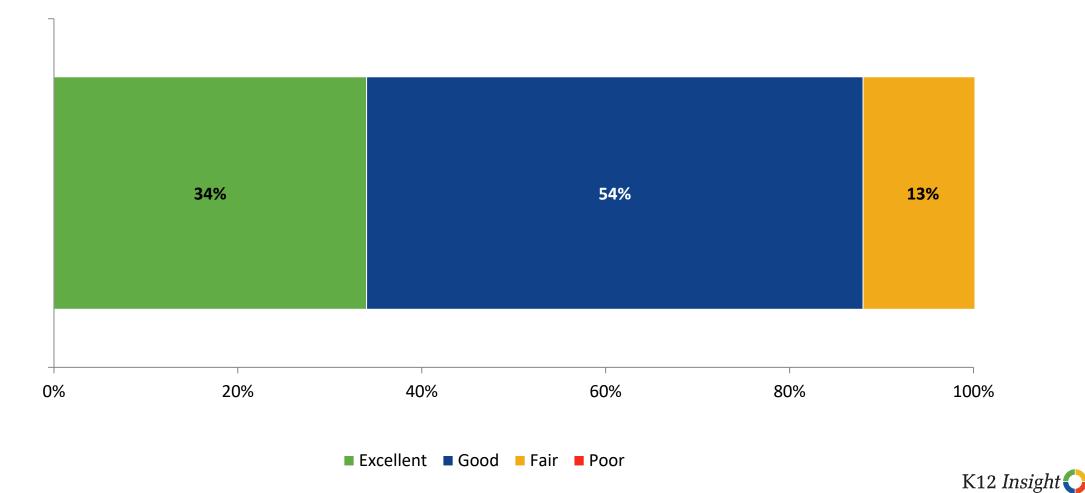
Lowest Ranking Indicators

Survey Item	Percentage Strongly Disagree or Disagree (%)	School Climate Topic
Students in this school receive support that addresses their mental health needs.	64%	Student Support
This school meets the needs of all students.	57%	Academic Support
Students in this school receive the support they need to prepare for the future.	39%	Student Support
The district distributes resources (i.e., materials and funds) based on the needs of the school and the school community.	37%	Equity
Students in this school receive support that addresses their individual needs.	36%	Student Support



Overall School Quality

How would you rate the overall quality of this school? (N=71)

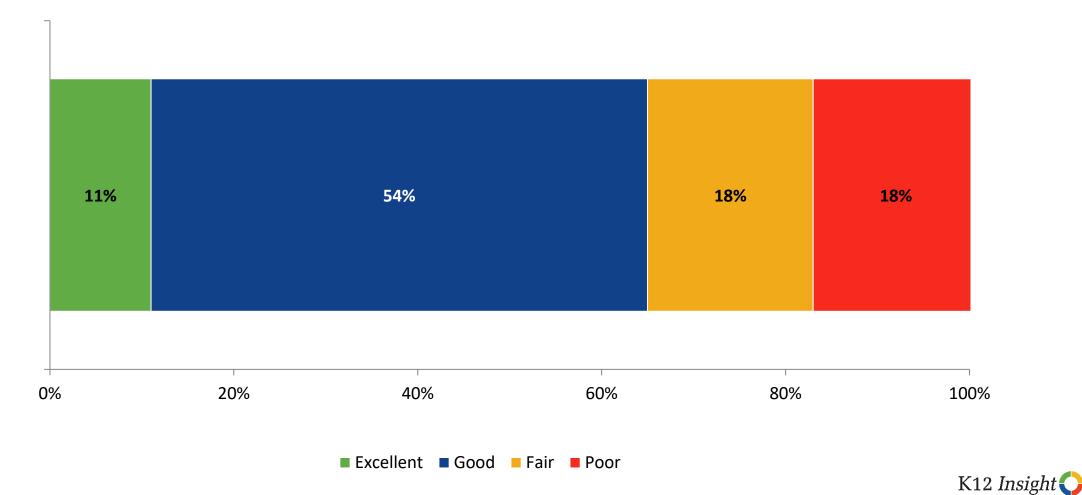


© 2019

Staff

Overall School Quality

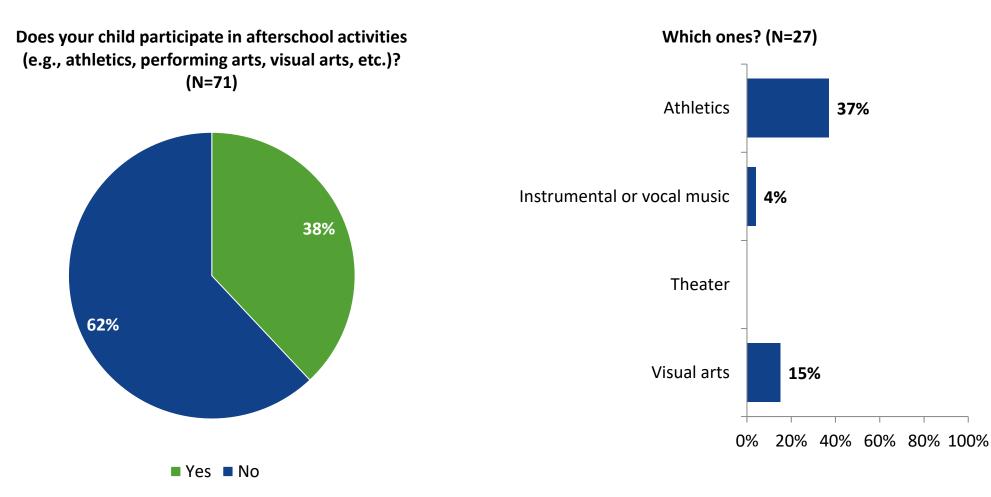
How would you rate the overall quality of this school? (N=28)



© 2019

60

Participation in Afterschool Activities

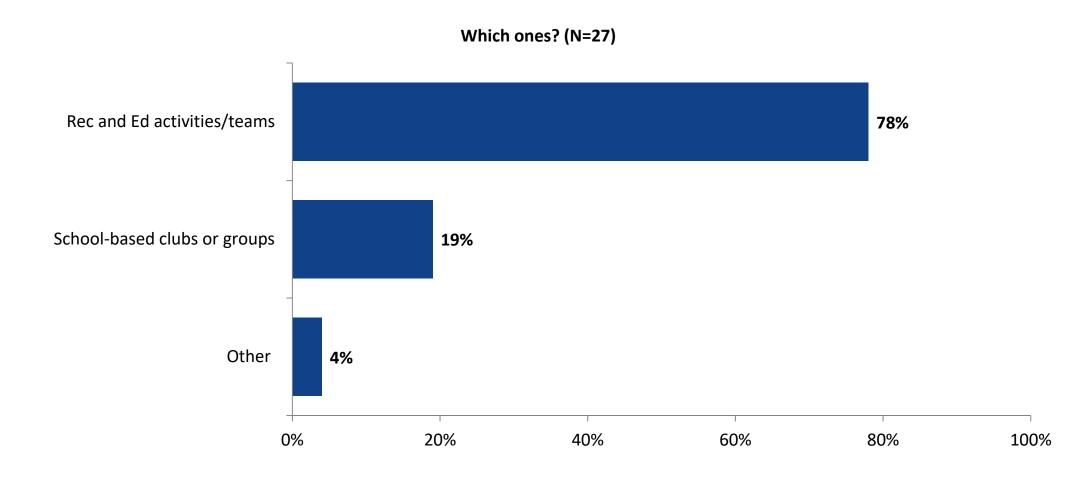


Note: Only parents who indicated their child participates in afterschool activities responded to this item. The sum of percentages may exceed 100% because participants could select more than one response option.



61

Participation in Afterschool Activities (Continued)

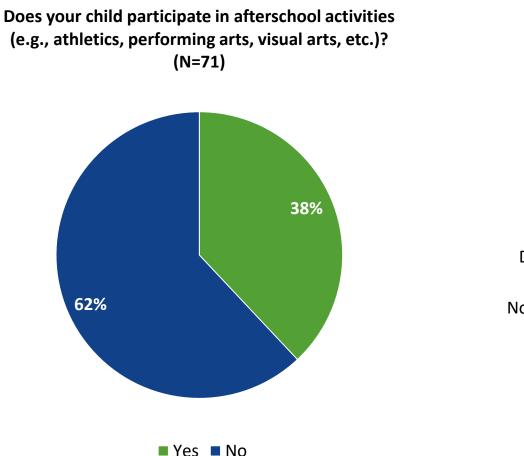


Note: Only parents who indicated their child participates in afterschool activities responded to this item. The sum of percentages may exceed 100% because participants could select more than one response option.

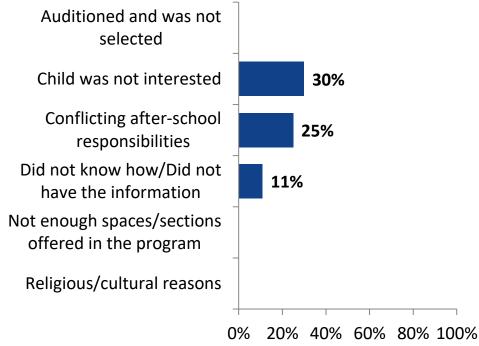


62

Participation in Afterschool Activities (Continued)



Which of the following best describes your child's reasons for not participating in after school activities? (N=44)

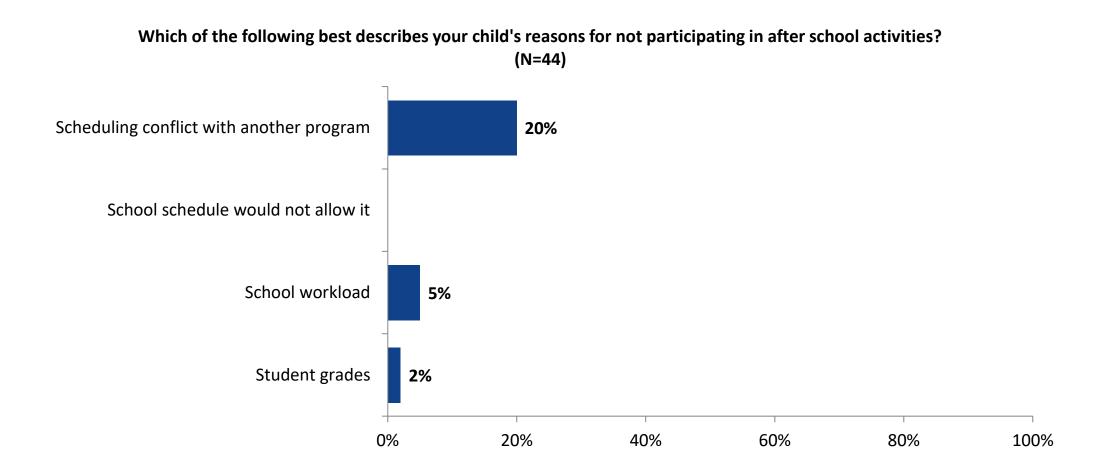


Note: Only parents who indicated their child does not participate in afterschool activities responded to this item. The sum of percentages may exceed 100% because participants could select more than one response option.



63

Participation in Afterschool Activities (Continued)



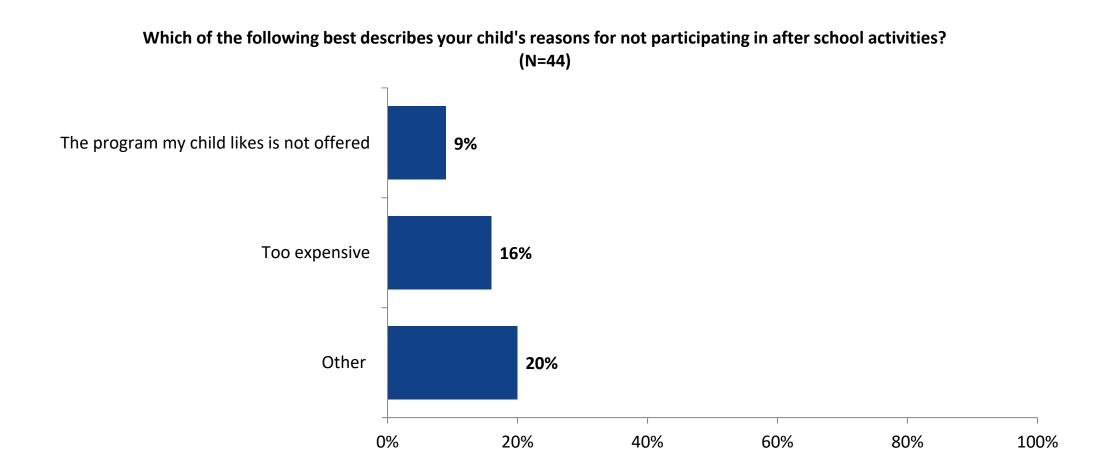
K12 Insight

© 2019

Note: Only parents who indicated their child does not participate in afterschool activities responded to this item. The sum of percentages may exceed 100% because participants could select more than one response option.

64

Participation in Afterschool Activities (Continued)

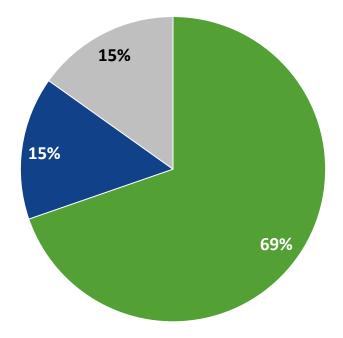


Note: Only parents who indicated their child does not participate in afterschool activities responded to this item. The sum of percentages may exceed 100% because participants could select more than one response option.



Inclement Weather

Please indicate your preferences regarding the use of a two-hour delay during short-term, early-morning inclement weather. (N=71)



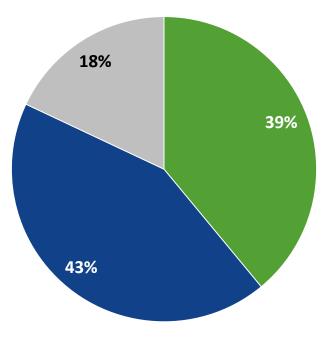
- I am in favor of a two-hour delay when weather conditions are likely to improve.
- I am not in favor of a two-hour delay and prefer that school be closed in the event of inclement weather.
- I have no preference regarding a two-hour delay.



Staff

Inclement Weather

Please indicate your preferences regarding the use of a two-hour delay during short-term, early-morning inclement weather. (N=28)



- I am in favor of a two-hour delay when weather conditions are likely to improve.
- I am not in favor of a two-hour delay and prefer that school be closed in the event of inclement weather.
- I have no preference regarding a two-hour delay.



Net Promoter Score (School)

How likely are you to recommend this school to a friend or colleague? (N=71)

Response	Count (N)	Percentage (%)
10 - Extremely Likely	23	32%
9	9	13%
8	8	11%
7	11	15%
6	3	4%
5	9	13%
4	2	3%
3	4	6%
2	1	1%
1	1	1%
0 - Not at All Likely	0	0%



Net Promoter Score (School)

How likely are you to recommend this school to a friend or colleague? (N=28)

Response	Count (N)	Percentage (%)
10 - Extremely Likely	5	18%
9	2	7%
8	8	29%
7	0	0%
6	5	18%
5	3	11%
4	0	0%
3	0	0%
2	3	11%
1	0	0%
0 - Not at All Likely	2	7%



Net Promoter Score (District)

How likely are you to recommend Ann Arbor Public Schools to a friend or colleague? (N=71)

Response	Count (N)	Percentage (%)
10 - Extremely Likely	27	38%
9	10	14%
8	8	11%
7	10	14%
6	3	4%
5	7	10%
4	2	3%
3	4	6%
2	0	0%
1	0	0%
0 - Not at All Likely	0	0%



Net Promoter Score (District)

How likely are you to recommend Ann Arbor Public Schools to a friend or colleague? (N=28)

Response	Count (N)	Percentage (%)
10 - Extremely Likely	9	32%
9	4	14%
8	4	14%
7	3	11%
6	2	7%
5	4	14%
4	0	0%
3	1	4%
2	1	4%
1	0	0%
0 - Not at All Likely	0	0%





Follow us on Twitter: @k12insight

www.k12insight.com