School Quality Survey of Parents, Staff, and Students: Ann Arbor Preschool and Family Center

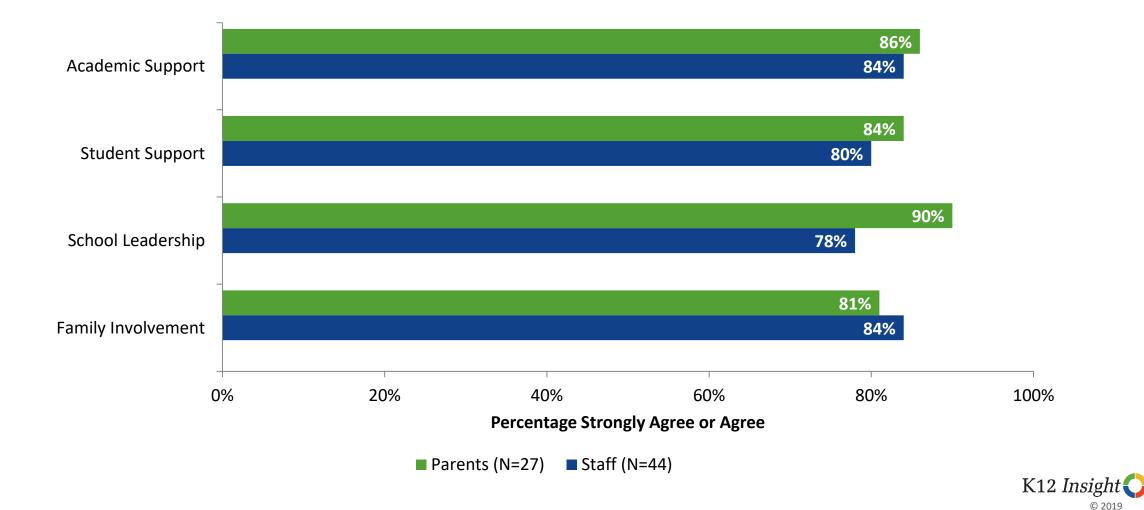
Results

2018-2019 SY

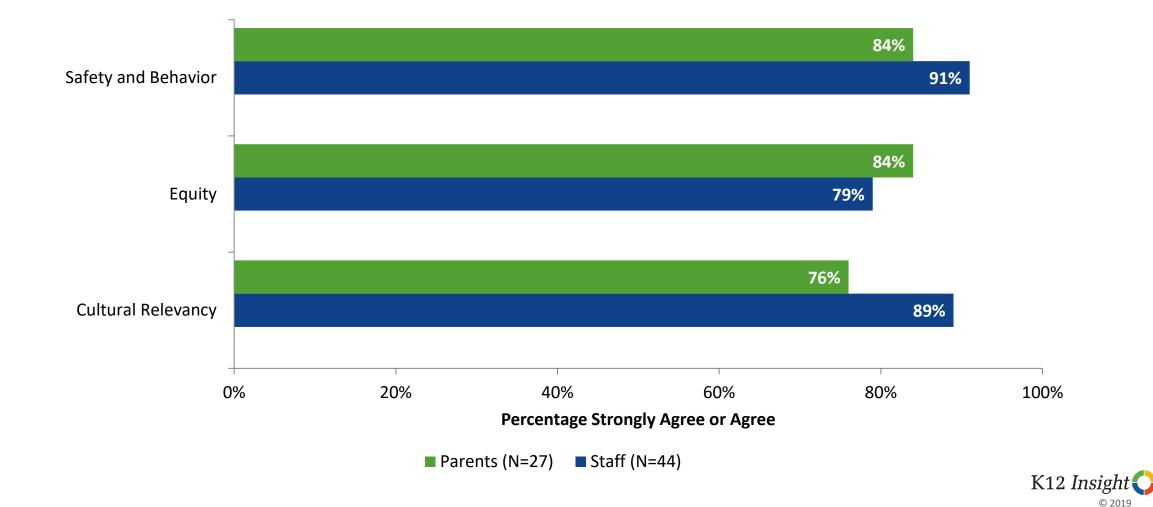




Dimension Scores: Comparison by Respondent Type

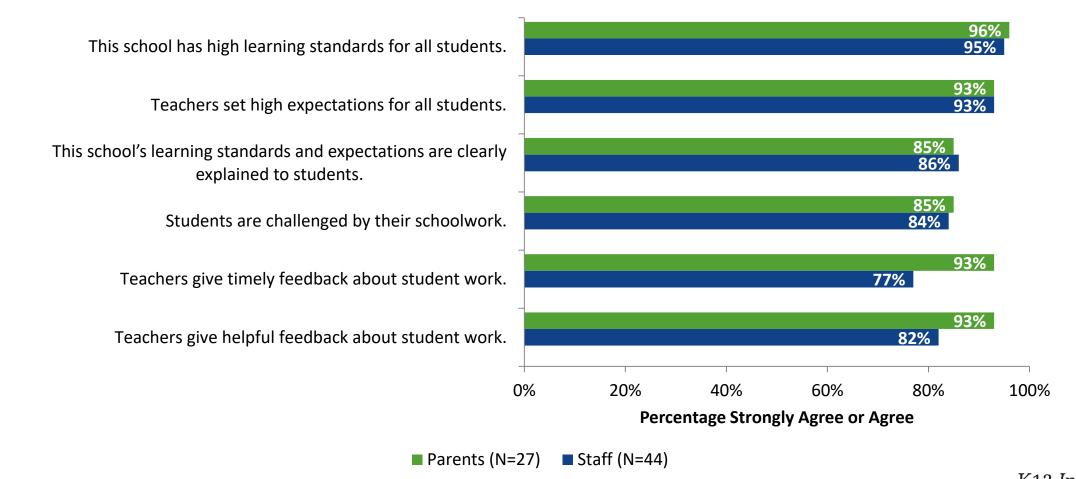


Dimension Scores: Comparison by Respondent Type (Continued)



Academic Support: Comparison by Respondent Type

How strongly do you disagree or agree with the following statements?

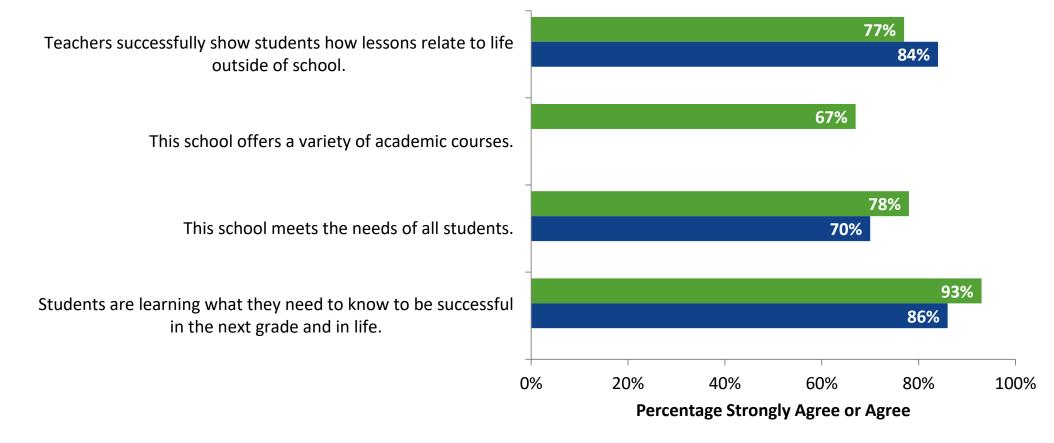


4

K12 Insight

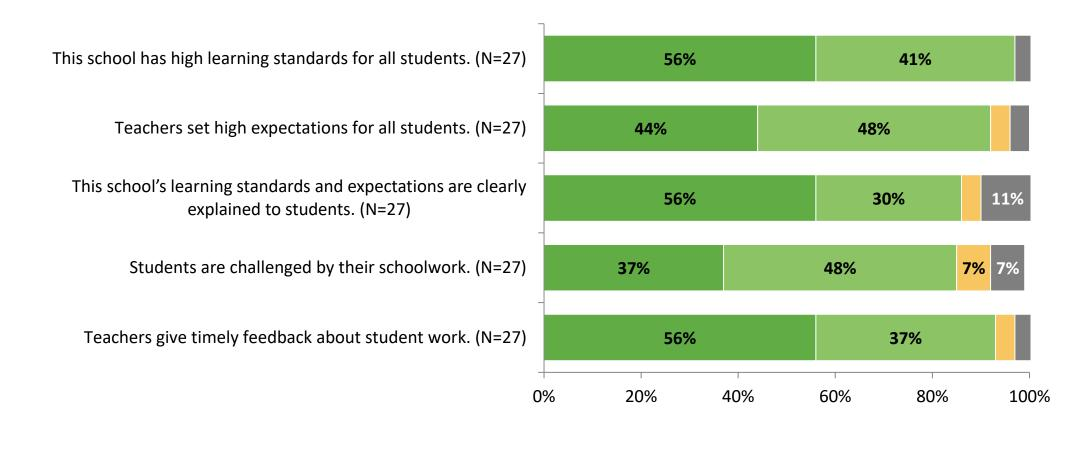
Academic Support: Comparison by Respondent Type (Continued)

How strongly do you disagree or agree with the following statements?



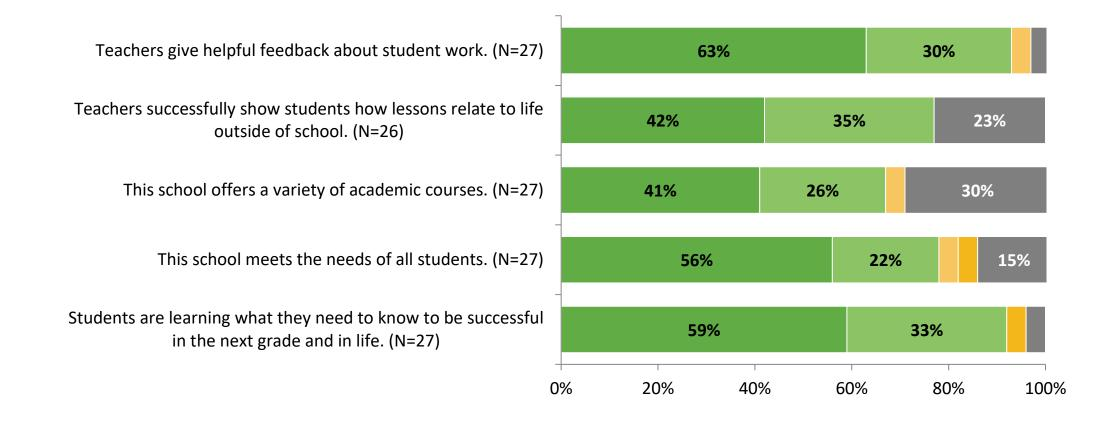
■ Parents (N=27) ■ Staff (N=44)

Academic Support





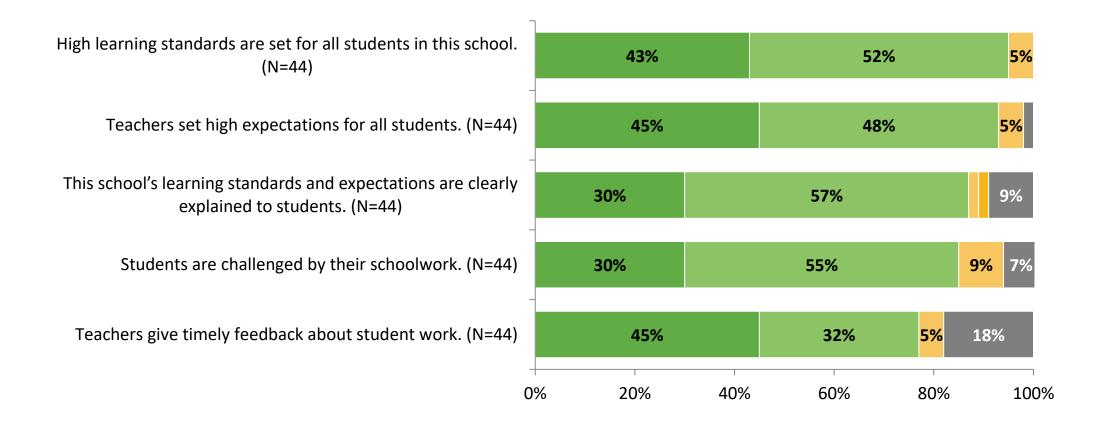
Academic Support (Continued)





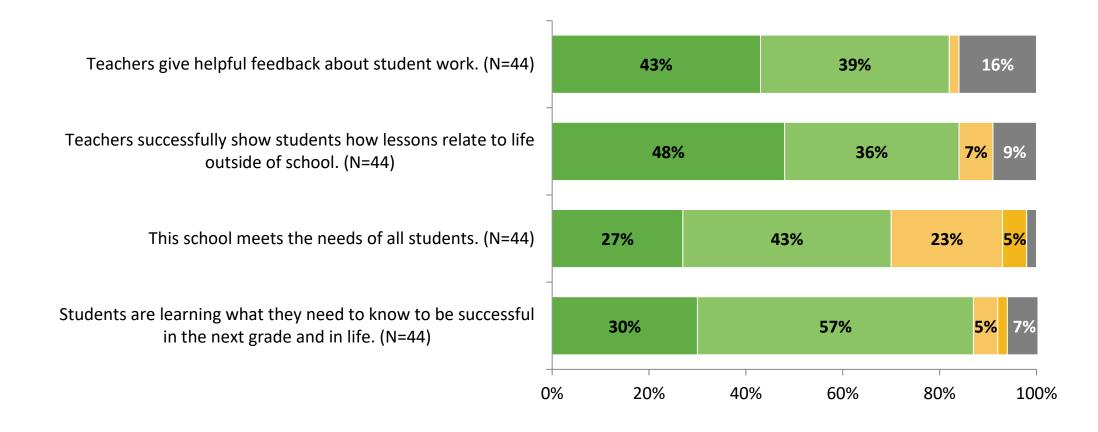
Staff

Academic Support





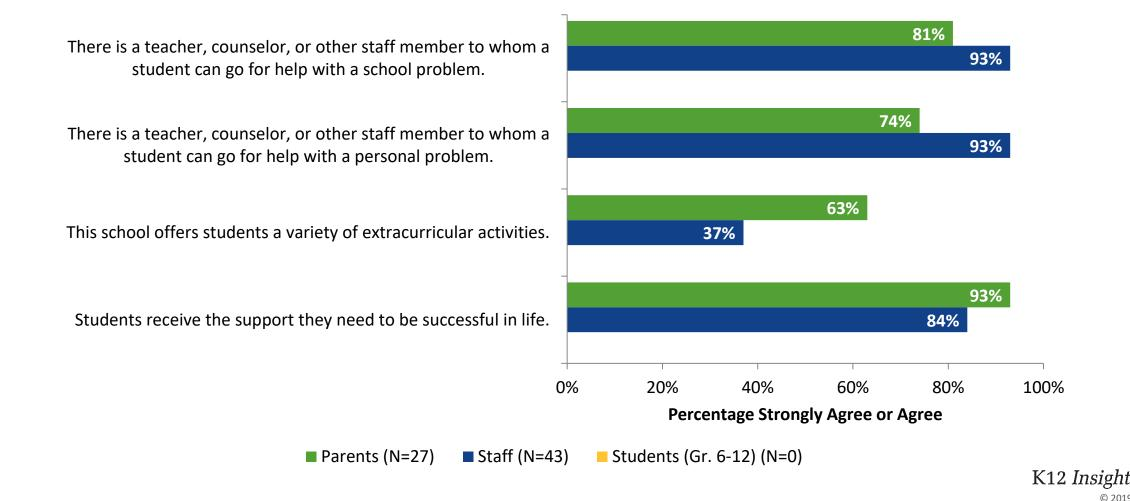
Academic Support (Continued)





Student Support: Comparison by Respondent Type

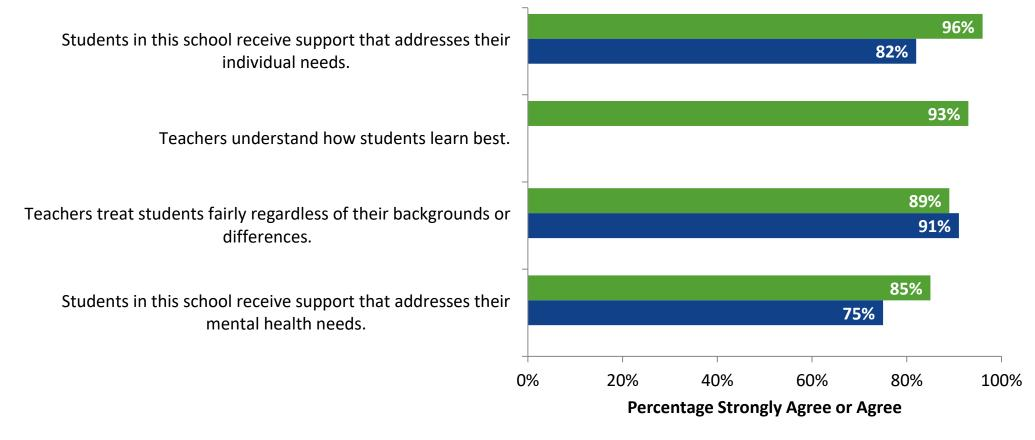
How strongly do you disagree or agree with the following statements?



10

Student Support: Comparison by Respondent Type (Continued)

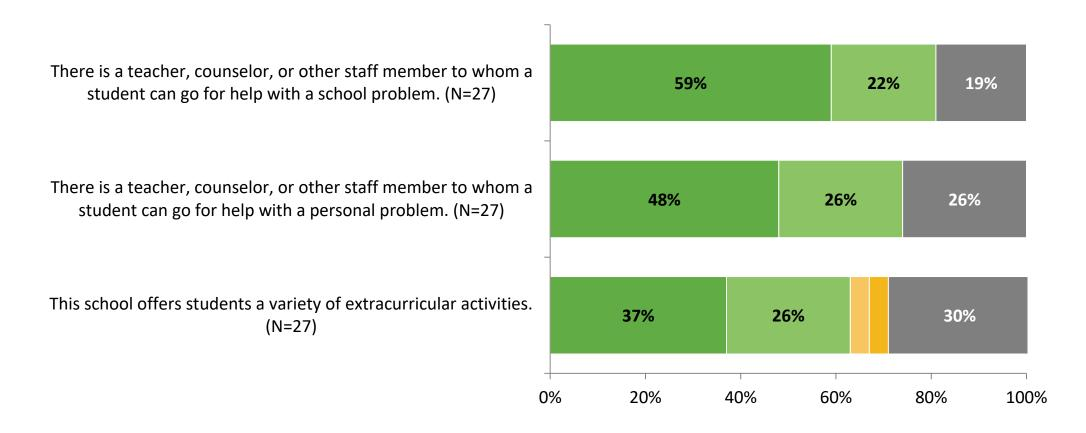
How strongly do you disagree or agree with the following statements?



■ Parents (N=27) ■ Staff (N=43)

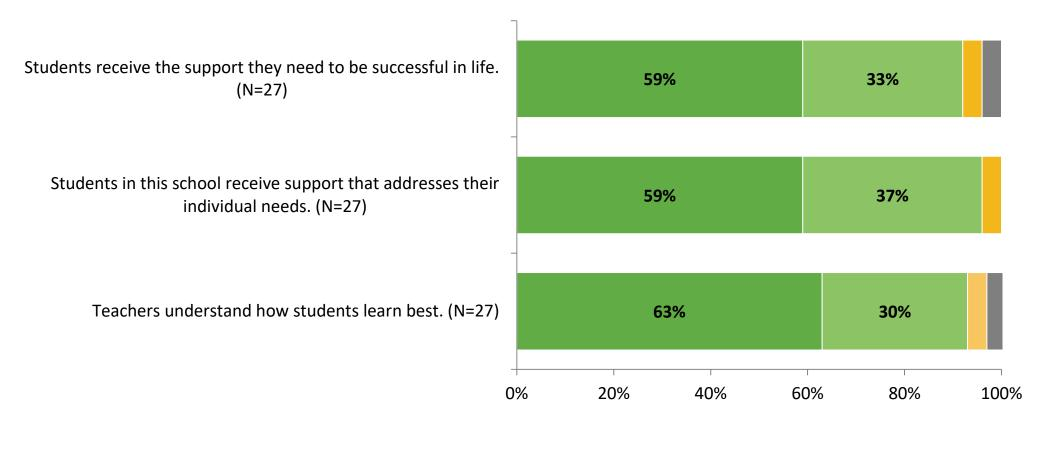
K12 Insight

Student Support



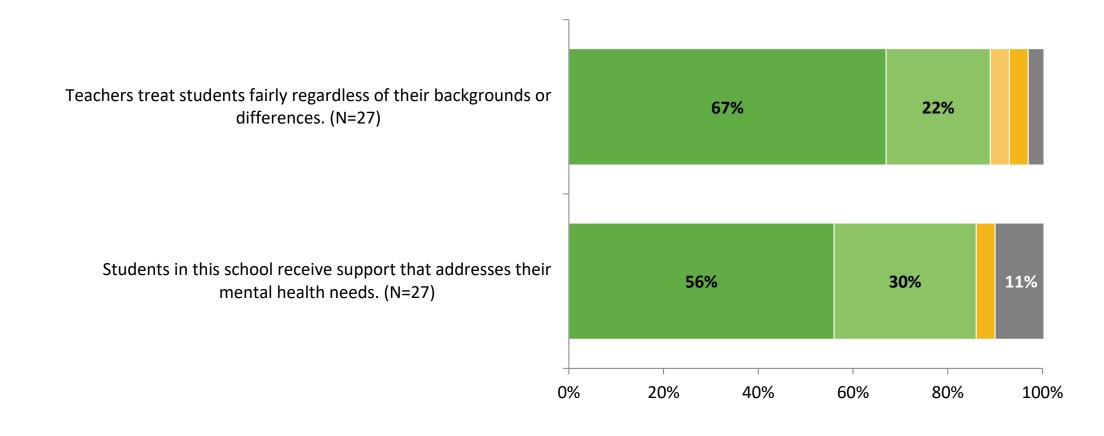


Student Support (Continued)



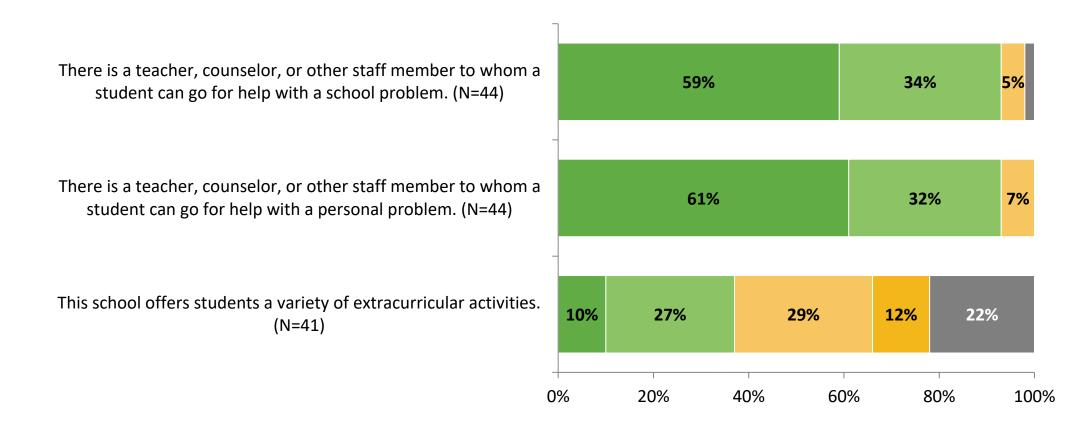


Student Support (Continued)



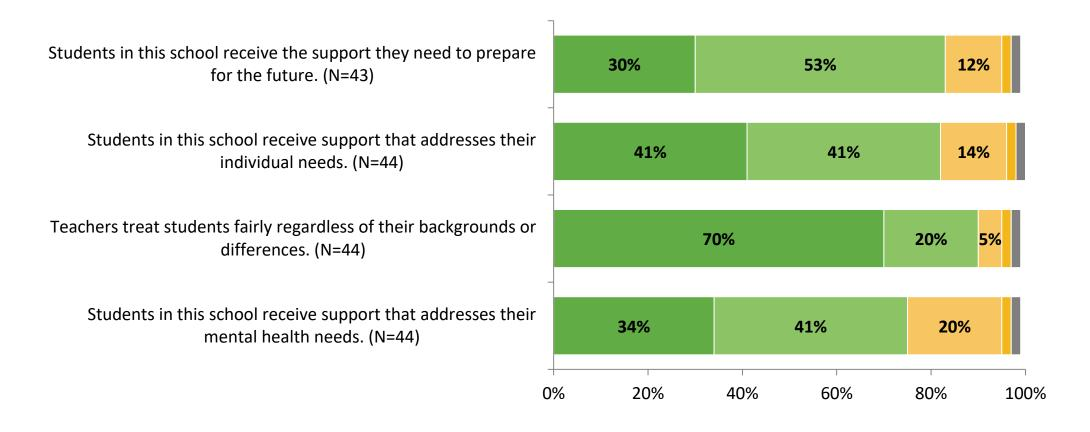


Student Support





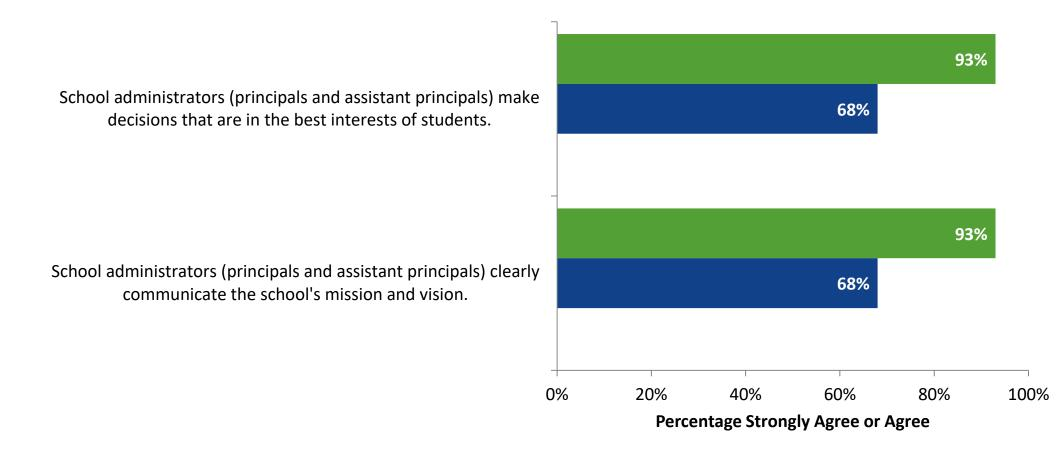
Student Support (Continued)





School Leadership: Comparison by Respondent Type

How strongly do you disagree or agree with the following statements?

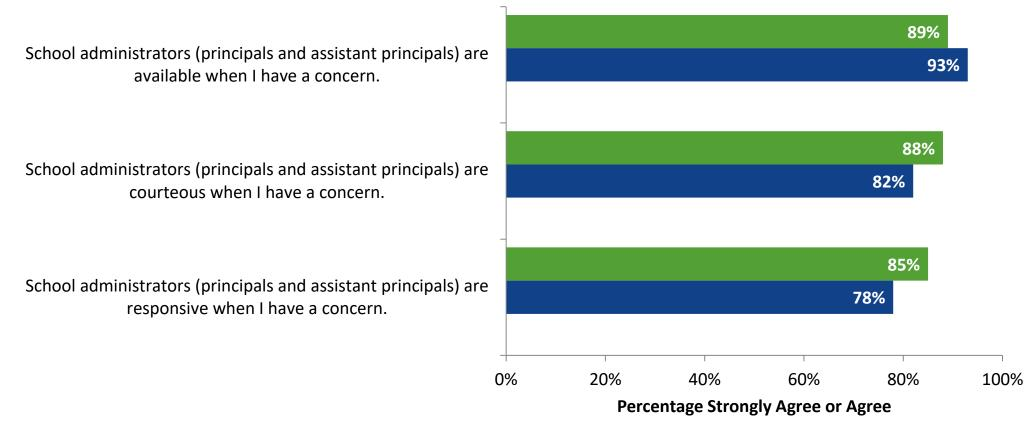


■ Parents (N=27) ■ Staff (N=45)

K12 Insight

School Leadership: Comparison by Respondent Type (Continued)

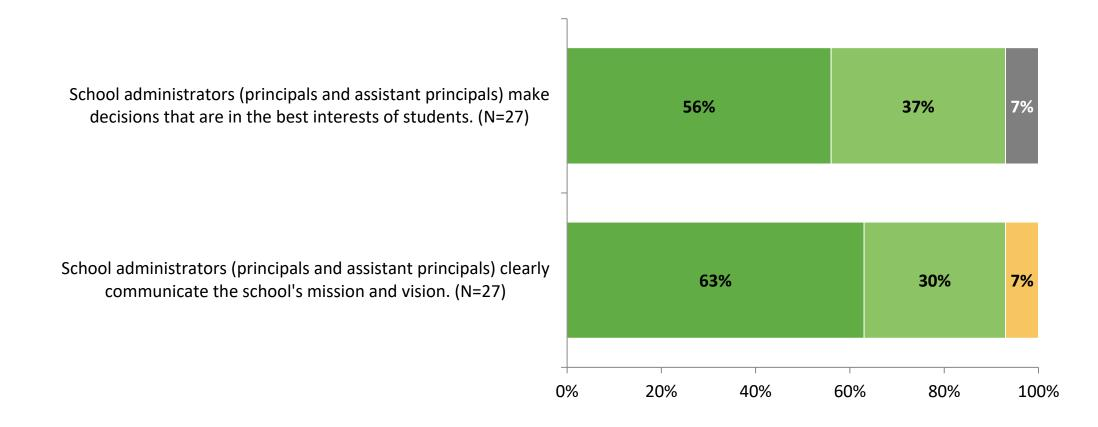
How strongly do you disagree or agree with the following statements?



■ Parents (N=27) ■ Staff (N=45)

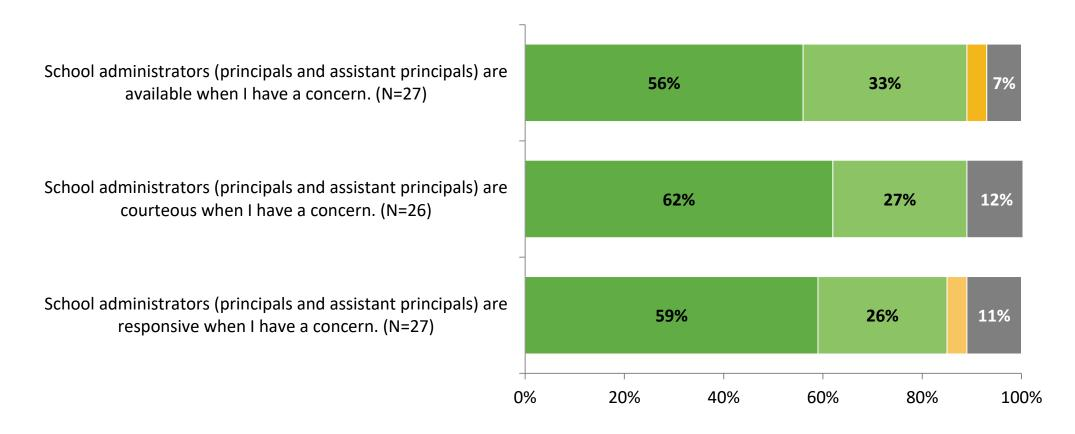
K12 Insight

School Leadership





School Leadership (Continued)





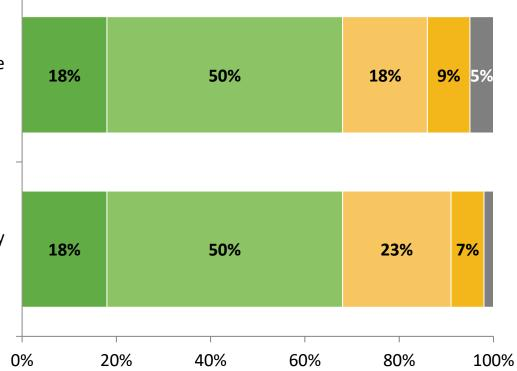
Staff

School Leadership

How strongly do you disagree or agree with the following statements?

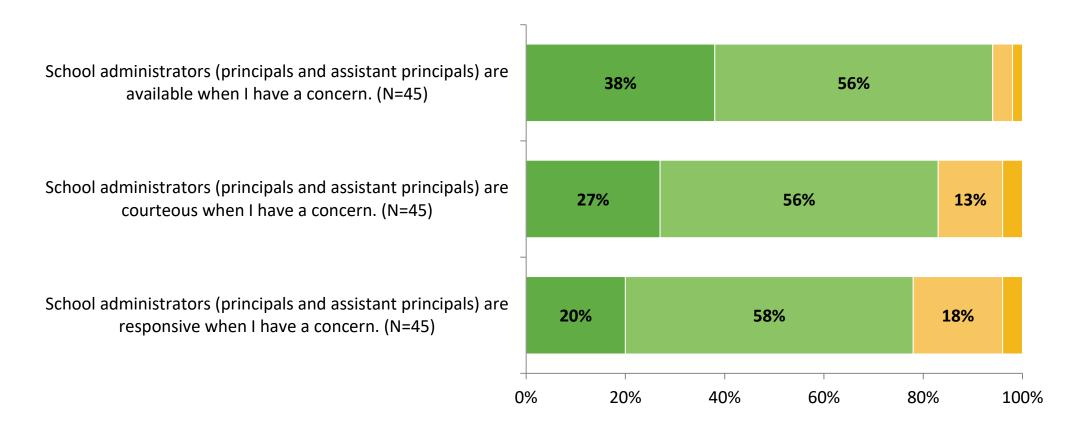
School administrators (principals and assistant principals) make decisions that are in the best interests of students. (N=44)

School administrators (principals and assistant principals) clearly communicate the school's mission and vision. (N=44)





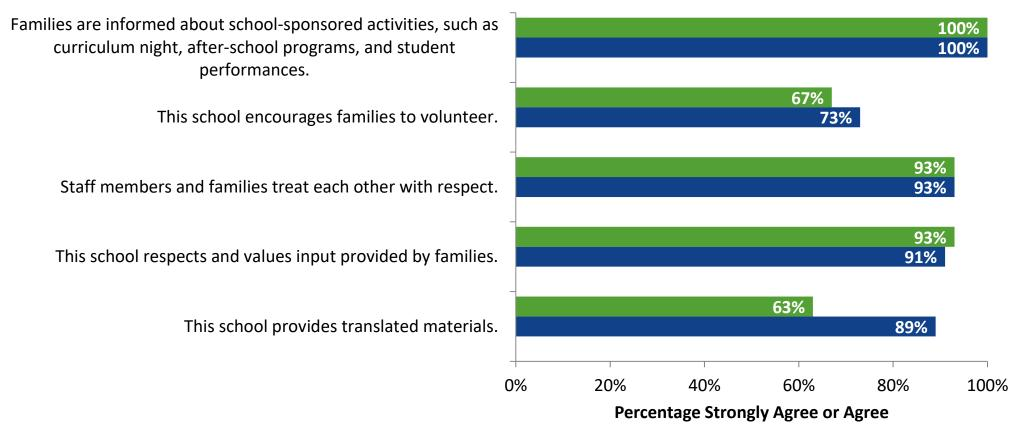
School Leadership (Continued)





Family Involvement: Comparison by Respondent Type

How strongly do you disagree or agree with the following statements?

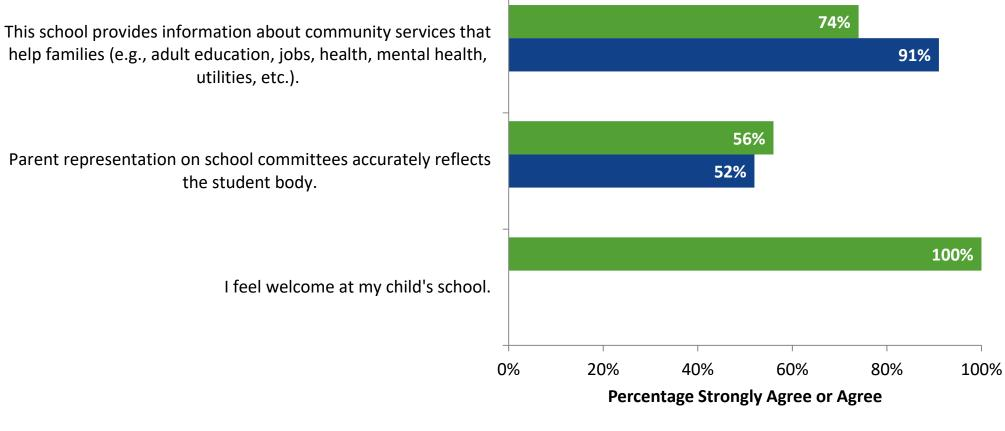


■ Parents (N=27) ■ Staff (N=44)



Family Involvement: Comparison by Respondent Type (Continued)

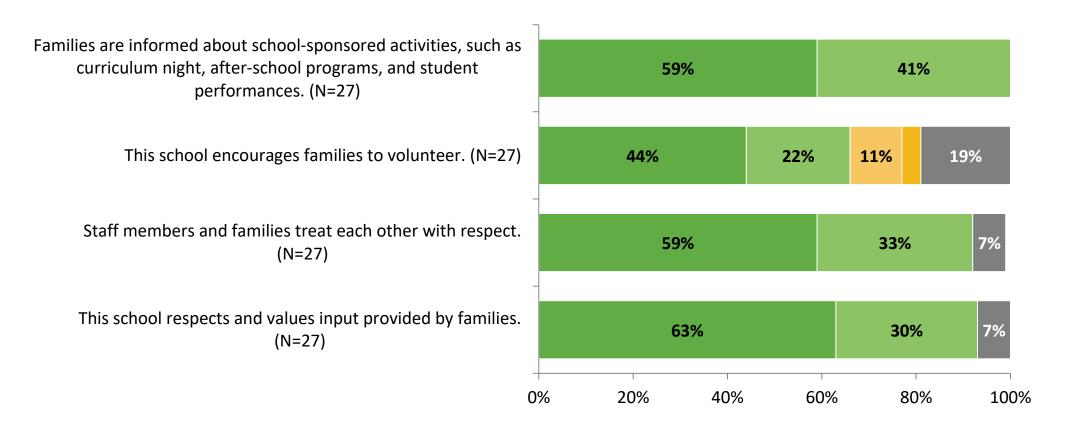
How strongly do you disagree or agree with the following statements?



■ Parents (N=27) ■ Staff (N=44)

K12 Insight

Family Involvement





Family Involvement (Continued)

How strongly do you disagree or agree with the following statements?

This school provides translated materials. (N=27) 22% 37% 41% This school provides information about community services that help families (e.g., adult education, jobs, health, mental health, 48% 26% 22% utilities, etc.). (N=27) Parent representation on school committees accurately reflects 30% 41% 26% the student body. (N=27) I feel welcome at my child's school. (N=27) 74% 26%

0%

20%

40%

60%

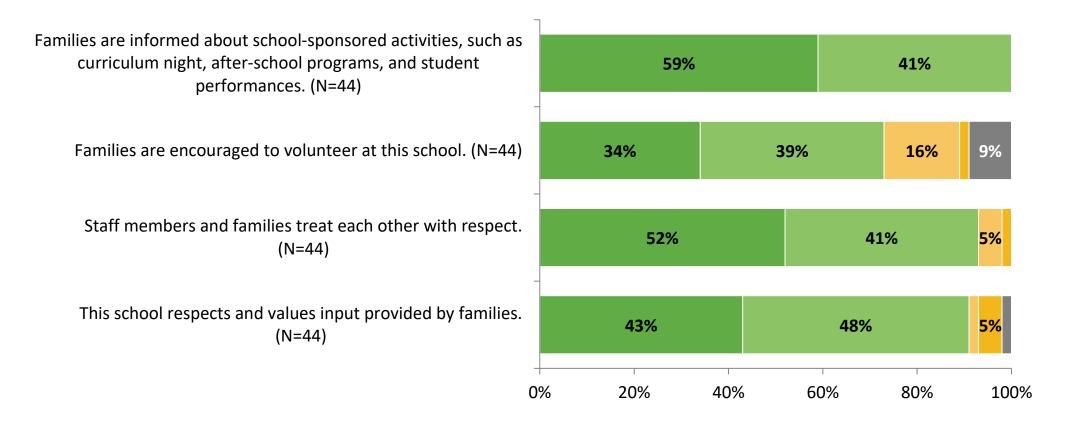
80%



100%

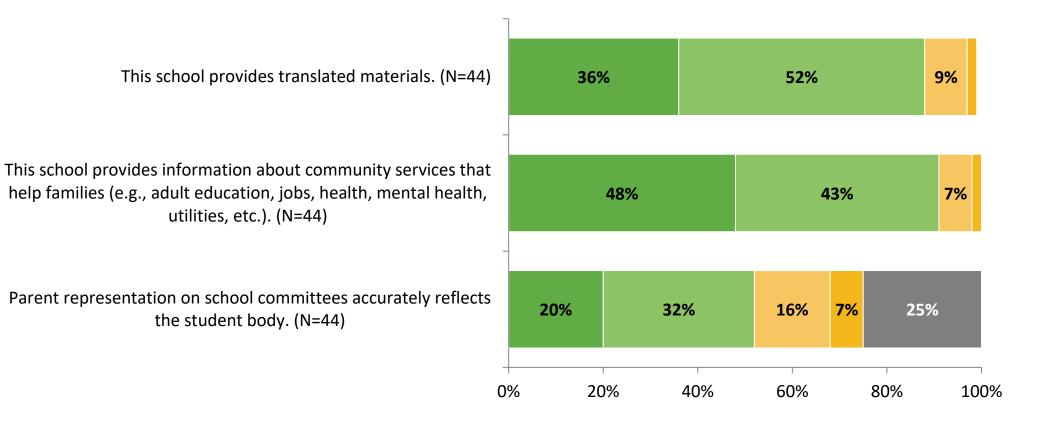
Staff

Family Involvement





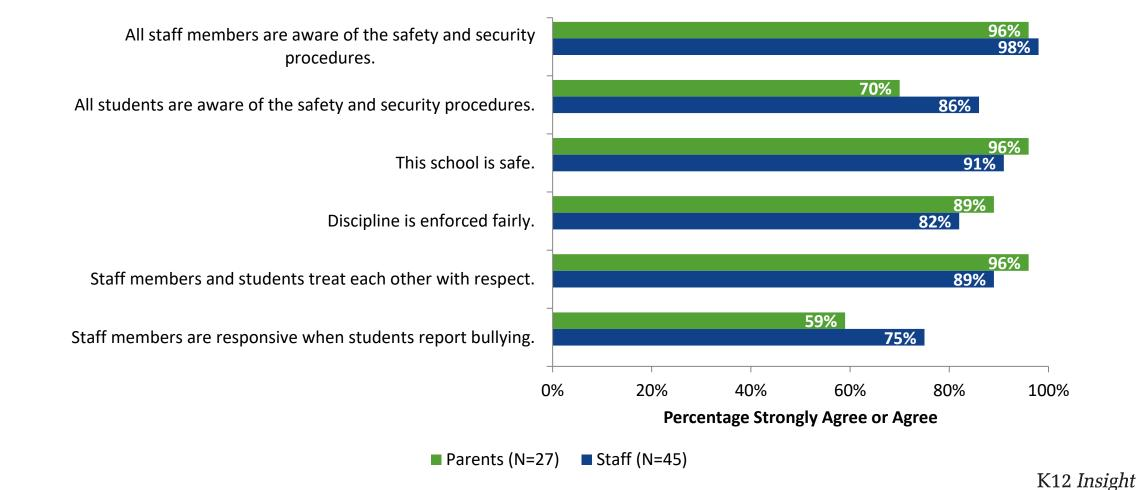
Family Involvement (Continued)





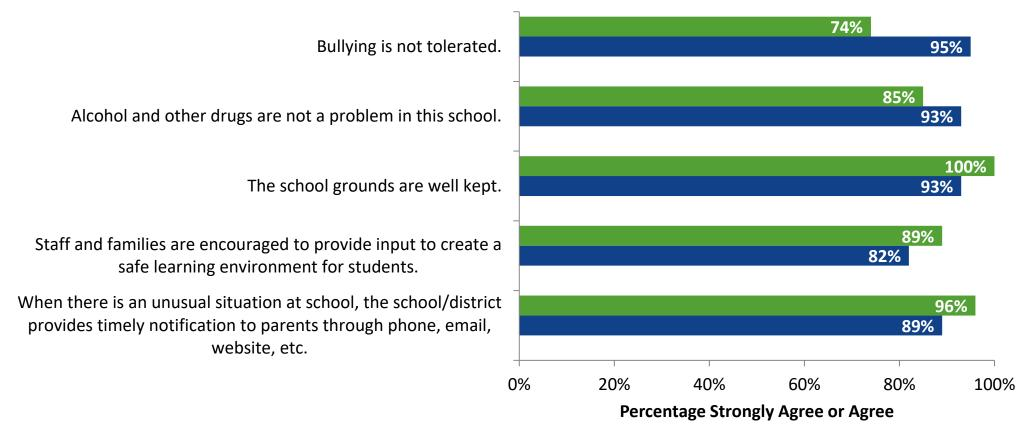
Safety and Behavior: Comparison by Respondent Type

How strongly do you disagree or agree with the following statements?



Safety and Behavior: Comparison by Respondent Type (Continued)

How strongly do you disagree or agree with the following statements?

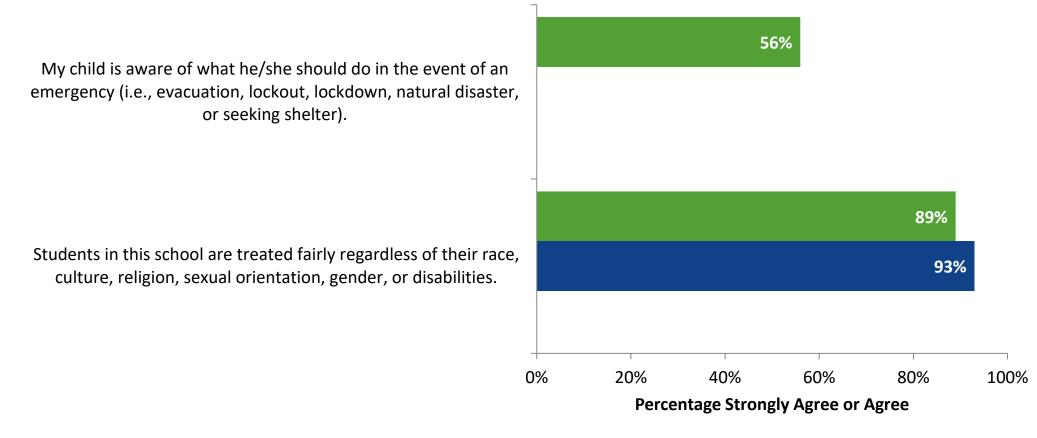


■ Parents (N=27) ■ Staff (N=45)

K12 Insight

Safety and Behavior: Comparison by Respondent Type (Continued)

How strongly do you disagree or agree with the following statements?

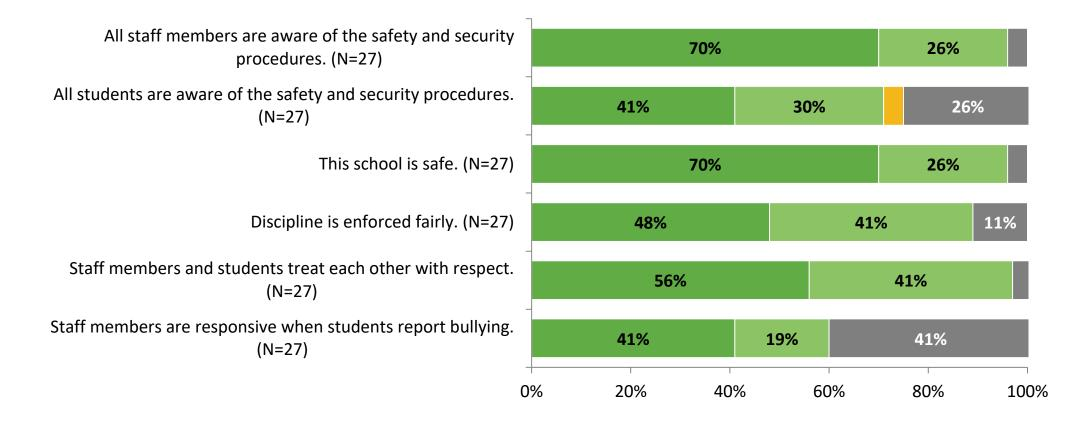


■ Parents (N=27) ■ Staff (N=45)

K12 Insigh

Safety and Behavior

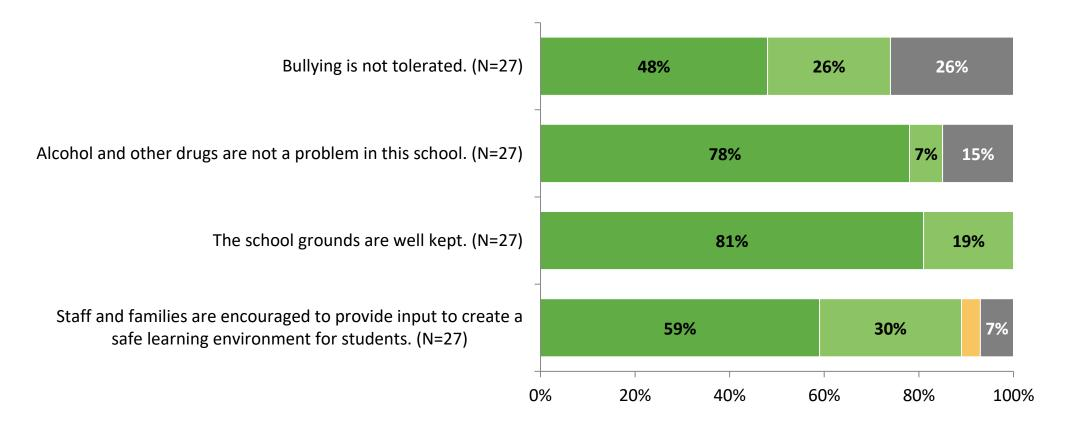
How strongly do you disagree or agree with the following statements?



■ Strongly Agree ■ Agree ■ Disagree ■ Strongly Disagree ■ Don't Know



Safety and Behavior (Continued)



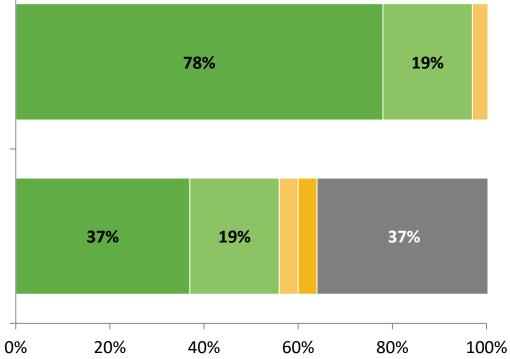


Safety and Behavior (Continued)

How strongly do you disagree or agree with the following statements?

When there is an unusual situation at school, the school/district provides timely notification to parents through phone, email, website, etc. (N=27)

My child is aware of what he/she should do in the event of an emergency (i.e., evacuation, lockout, lockdown, natural disaster, or seeking shelter). (N=27)

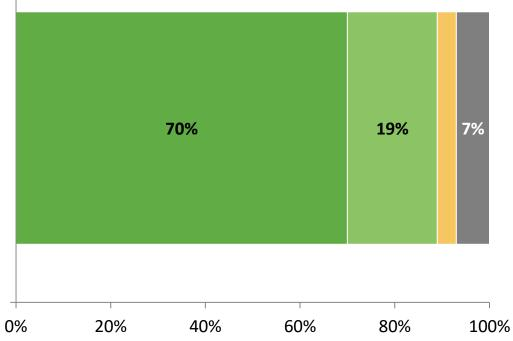




Safety and Behavior (Continued)

How strongly do you disagree or agree with the following statements?

Students in this school are treated fairly regardless of their race, culture, religion, sexual orientation, gender, or disabilities. (N=27)

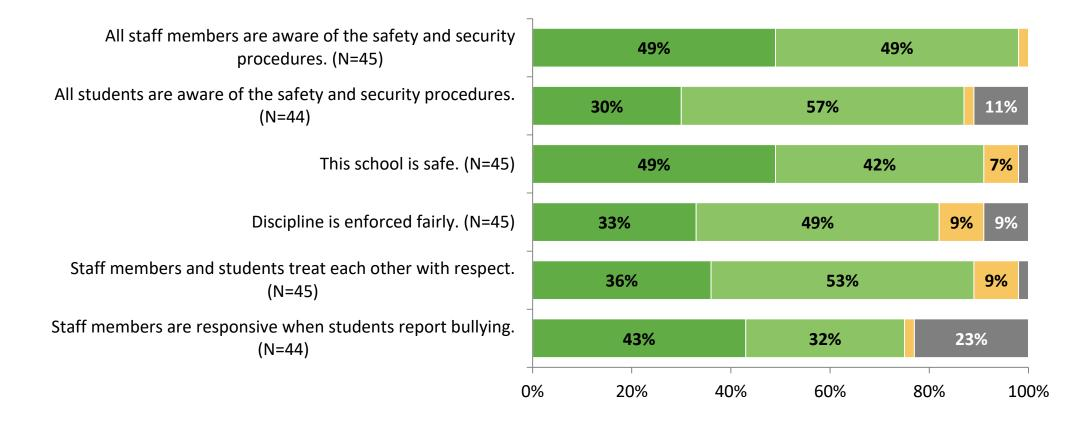




Staff

Safety and Behavior

How strongly do you disagree or agree with the following statements?

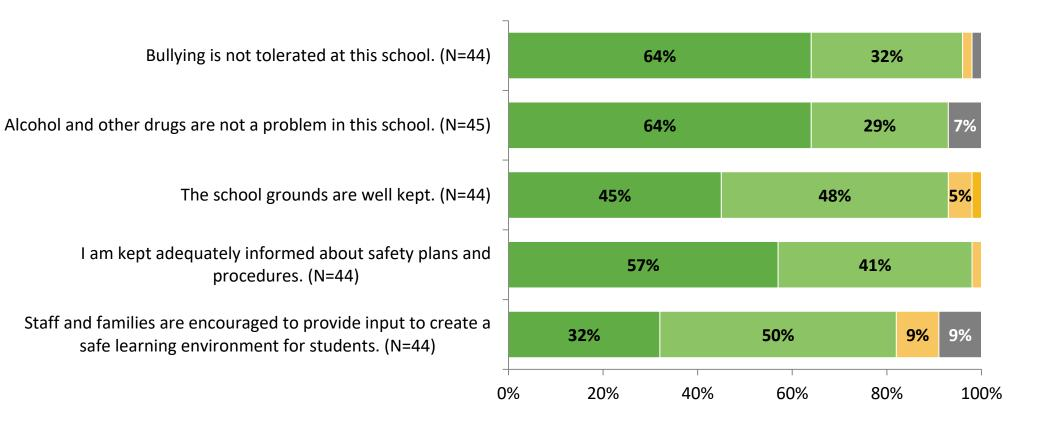


Strongly Agree Agree Disagree Strongly Disagree Don't Know



Safety and Behavior (Continued)

How strongly do you disagree or agree with the following statements?



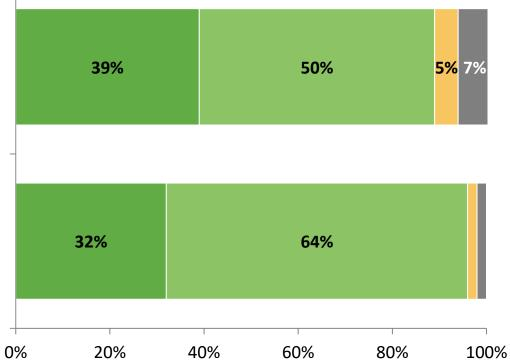


Safety and Behavior (Continued)

How strongly do you disagree or agree with the following statements?

When there is an unusual situation at school, the school/district provides timely notification to parents through phone, email, website, etc. (N=44)

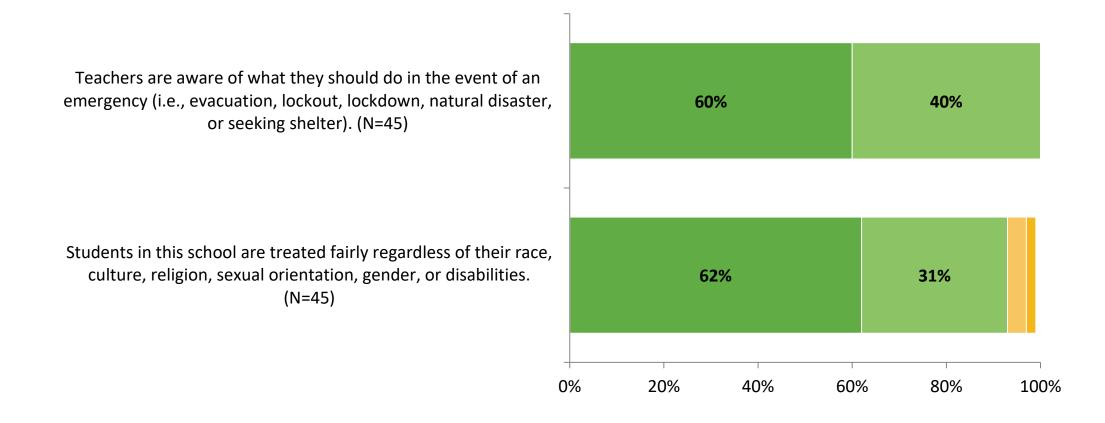
Students are aware of what they should do in the event of an emergency (i.e., evacuation, lockout, lockdown, natural disaster, or seeking shelter). (N=44)





Safety and Behavior (Continued)

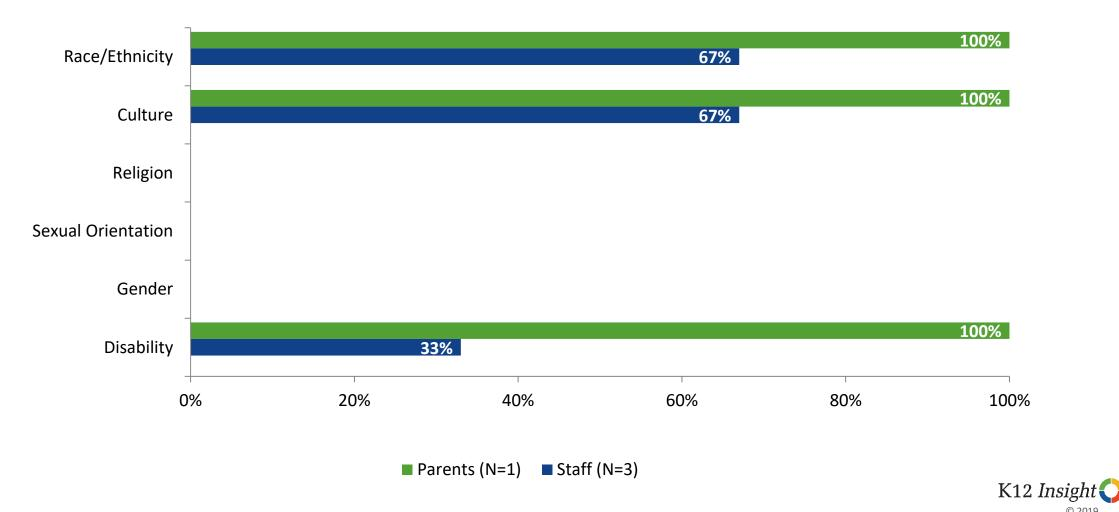
How strongly do you disagree or agree with the following statements?





Unfair Treatment: Comparison by Respondent Type

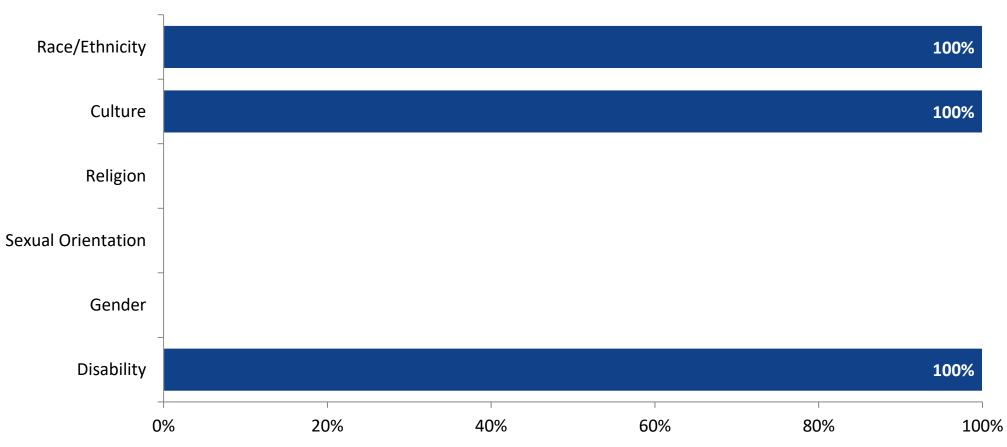
For which of the following are students treated unfairly?



© 2019

Unfair Treatment

For which of the following are students treated unfairly? (N=1)



K12 Insight

© 2019

Note: Only participants who indicated they strongly disagree or disagree that students are treated fairly regardless of their race, culture, religion, sexual orientation, gender, or disabilities responded to this question. The sum of percentages may exceed 100% because participants could select more than one response option.

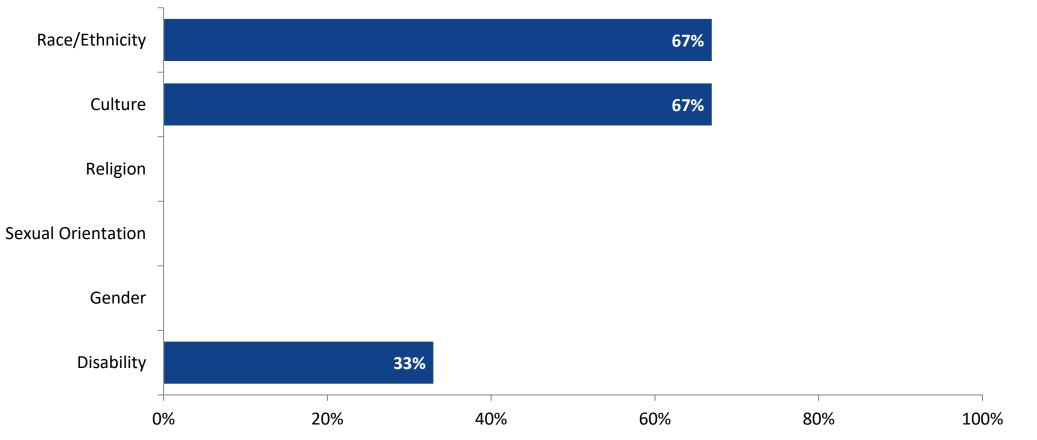
41

Staff

42

Unfair Treatment

For which of the following are students treated unfairly?Please select all that apply. (N=3)



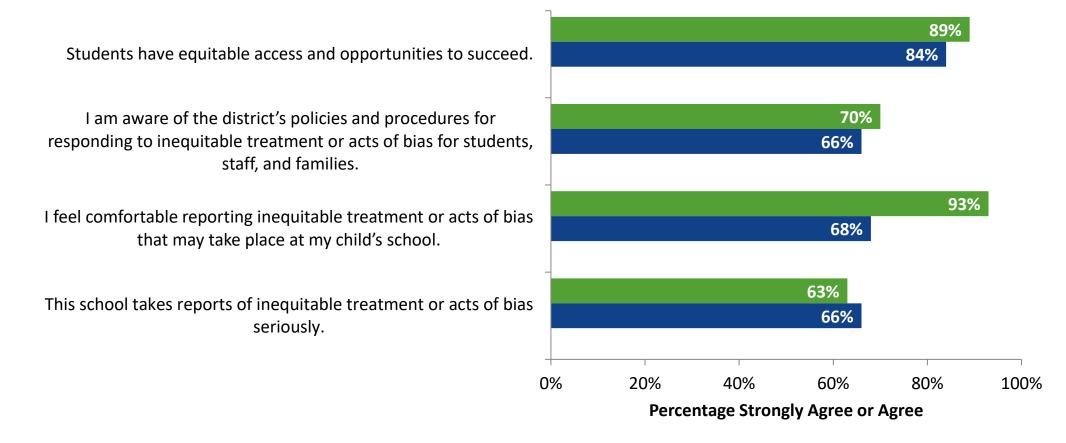
K12 Insight

© 2019

Note: Only participants who indicated they strongly disagree or disagree that students are treated fairly regardless of their race, culture, religion, sexual orientation, gender, or disabilities responded to this question. The sum of percentages may exceed 100% because participants could select more than one response option.

Equity: Comparison by Respondent Type

How strongly do you disagree or agree with the following statements?



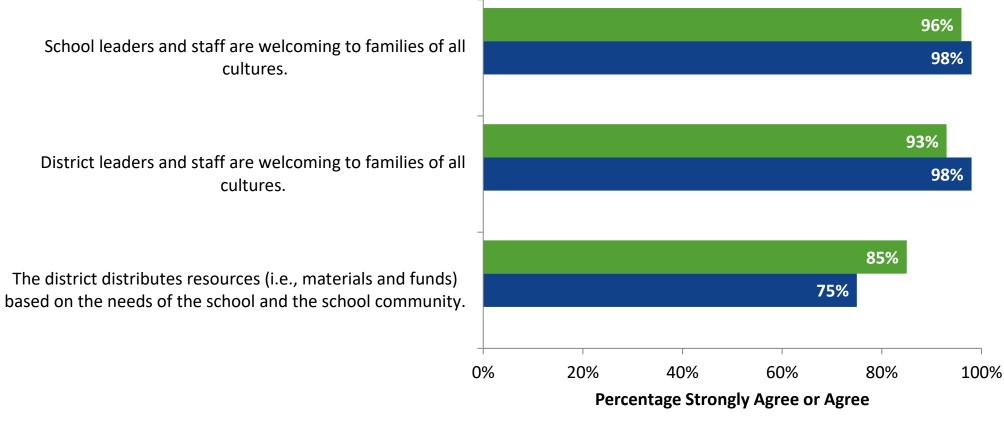
■ Parents (N=27) ■ Staff (N=44)

K12 Insight

© 2019

Equity: Comparison by Respondent Type (Continued)

How strongly do you disagree or agree with the following statements?



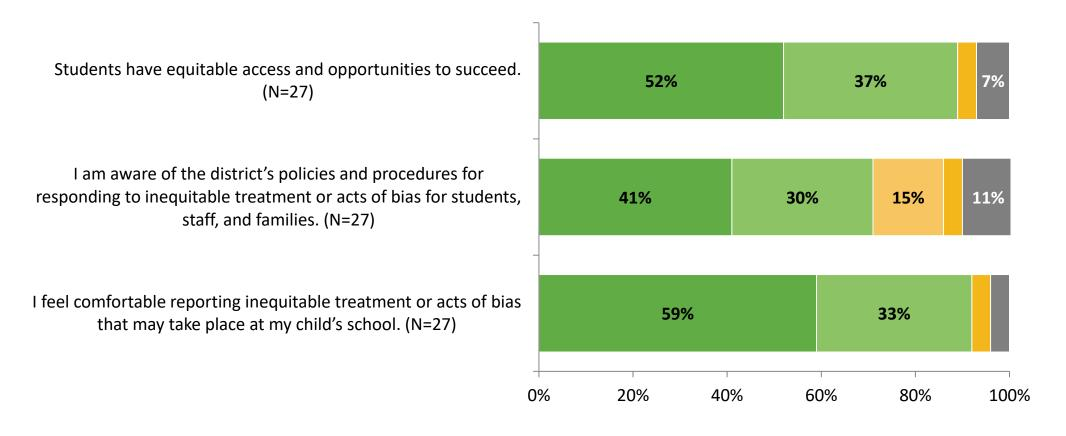
■ Parents (N=27) ■ Staff (N=44)

K12 Insight

© 2019

Equity

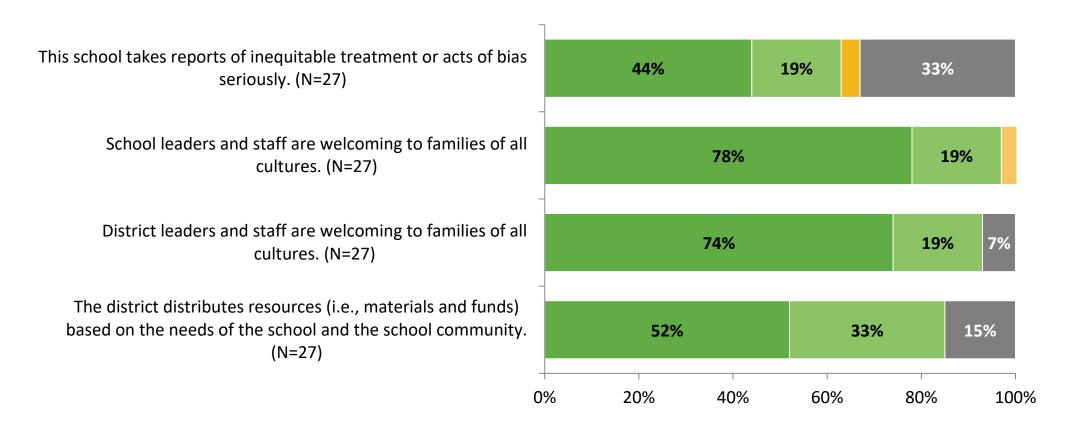
How strongly do you disagree or agree with the following statements?





Equity (Continued)

How strongly do you disagree or agree with the following statements?



■ Strongly Agree ■ Agree ■ Disagree ■ Strongly Disagree ■ Don't Know



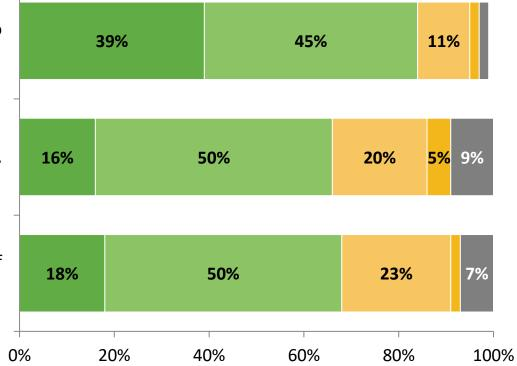
Equity

How strongly do you disagree or agree with the following statements?

All students have equitable access and opportunities to succeed. (N=44)

I am aware of the district's policies and procedures for responding to inequitable treatment or acts of bias for students, staff, and families. (N=44)

I feel comfortable reporting inequitable treatment or acts of bias that may take place at my school. (N=44)

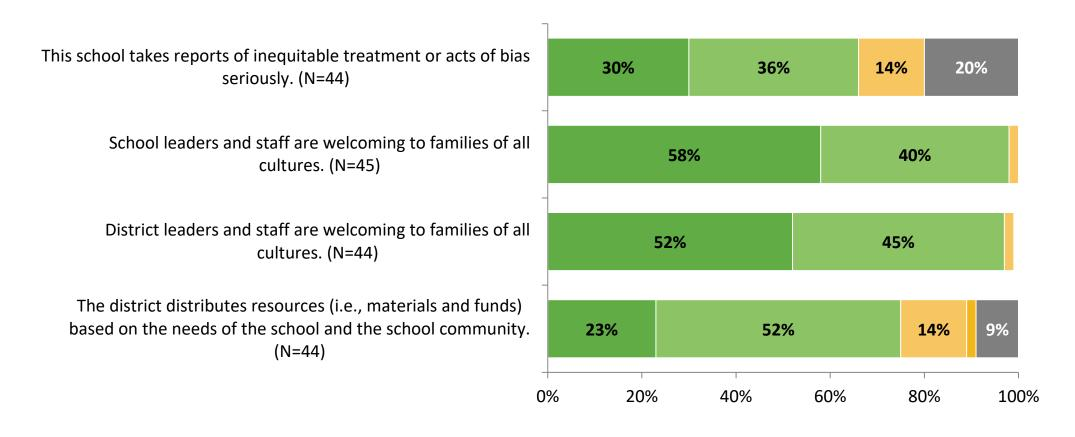




Staff

Equity (Continued)

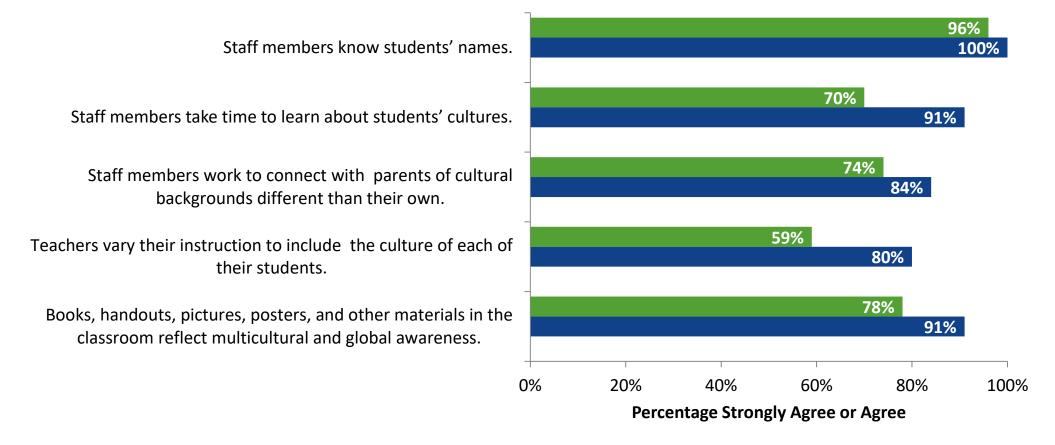
How strongly do you disagree or agree with the following statements?





Cultural Relevancy: Comparison by Respondent Type

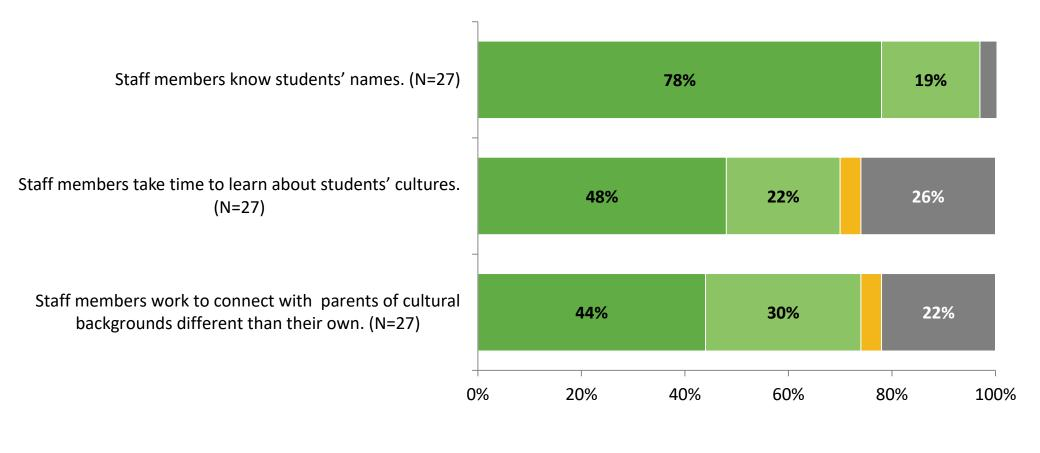
How strongly do you disagree or agree with the following statements?



■ Parents (N=27) ■ Staff (N=45)

Cultural Relevancy

How strongly do you disagree or agree with the following statements?

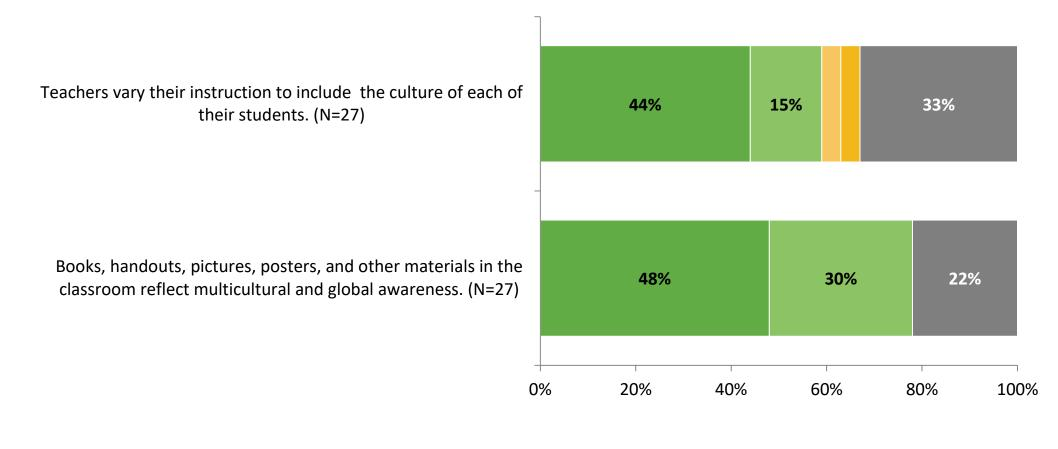


■ Strongly Agree ■ Agree ■ Disagree ■ Strongly Disagree ■ Don't Know



Cultural Relevancy (Continued)

How strongly do you disagree or agree with the following statements?

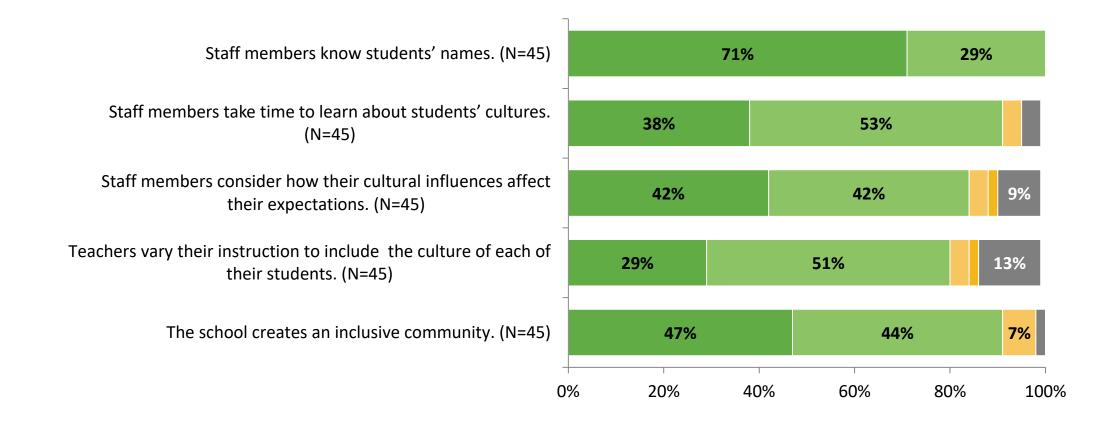




Staff

Cultural Relevancy

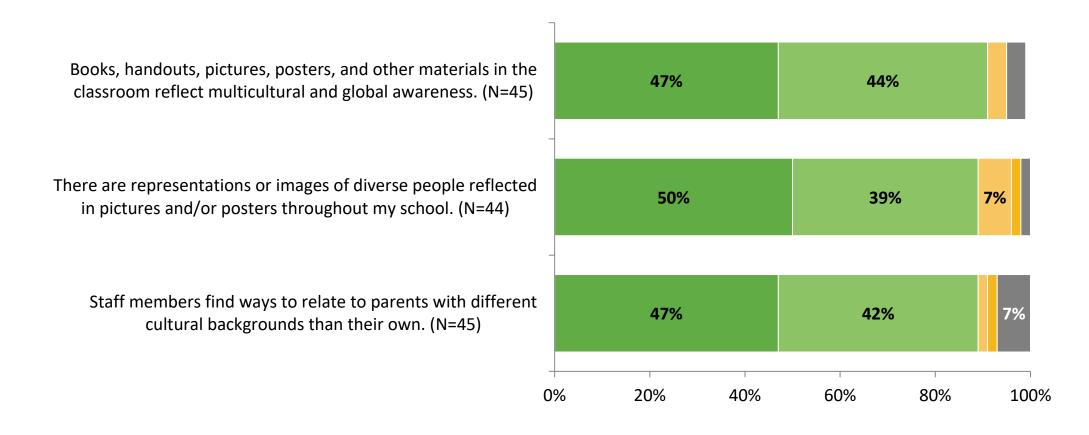
How strongly do you disagree or agree with the following statements?



■ Strongly Agree ■ Agree ■ Disagree ■ Strongly Disagree ■ Don't Know

Cultural Relevancy (Continued)

How strongly do you disagree or agree with the following statements?



Highest Ranking Indicators

Survey Item	Percentage Strongly Agree or Agree (%)	School Climate Topic
Families are informed about school-sponsored activities, such as curriculum night, after-school programs, and student performances.	100%	Family Involvement
I feel welcome at my child's school.	100%	Family Involvement
The school grounds are well kept.	100%	Safety and Behavior
This school has high learning standards for all students.	96%	Academic Support
Students in this school receive support that addresses their individual needs.	96%	Student Support



Lowest Ranking Indicators

Survey Item	Percentage Strongly Disagree or Disagree (%)	School Climate Topic
I am aware of the district's policies and procedures for responding to inequitable treatment or acts of bias for students, staff, and families.	19%	Equity
This school encourages families to volunteer.	15%	Family Involvement
School administrators (principals and assistant principals) clearly communicate the school's mission and vision.	7%	School Leadership
Teachers treat students fairly regardless of their backgrounds or differences.	7%	Student Support
Students are challenged by their schoolwork.	7%	Academic Support



Highest Ranking Indicators

Survey Item	Percentage Strongly Agree or Agree (%)	School Climate Topic
Families are informed about school-sponsored activities, such as curriculum night, after-school programs, and student performances.	100%	Family Involvement
Teachers are aware of what they should do in the event of an emergency (i.e., evacuation, lockout, lockdown, natural disaster, or seeking shelter).	100%	Safety and Behavior
Staff members know students' names.	100%	Cultural Relevancy
All staff members are aware of the safety and security procedures.	98%	Safety and Behavior
I am kept adequately informed about safety plans and procedures.	98%	Safety and Behavior



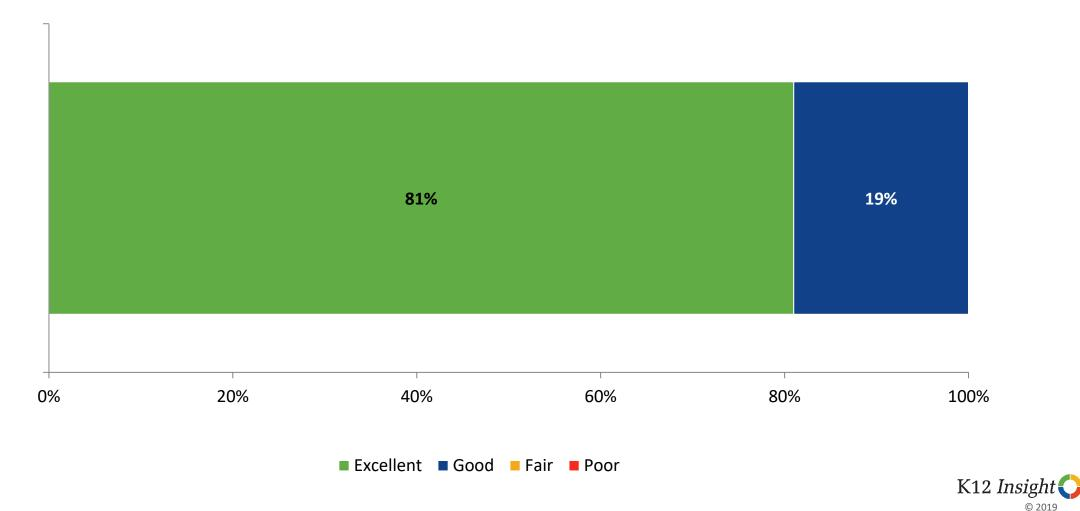
Lowest Ranking Indicators

Survey Item	Percentage Strongly Disagree or Disagree (%)	School Climate Topic
This school offers students a variety of extracurricular activities.	41%	Student Support
School administrators (principals and assistant principals) clearly communicate the school's mission and vision.	30%	School Leadership
This school meets the needs of all students.	27%	Academic Support
School administrators (principals and assistant principals) make decisions that are in the best interests of students.	27%	School Leadership
I feel comfortable reporting inequitable treatment or acts of bias that may take place at my school.	25%	Equity



Overall School Quality

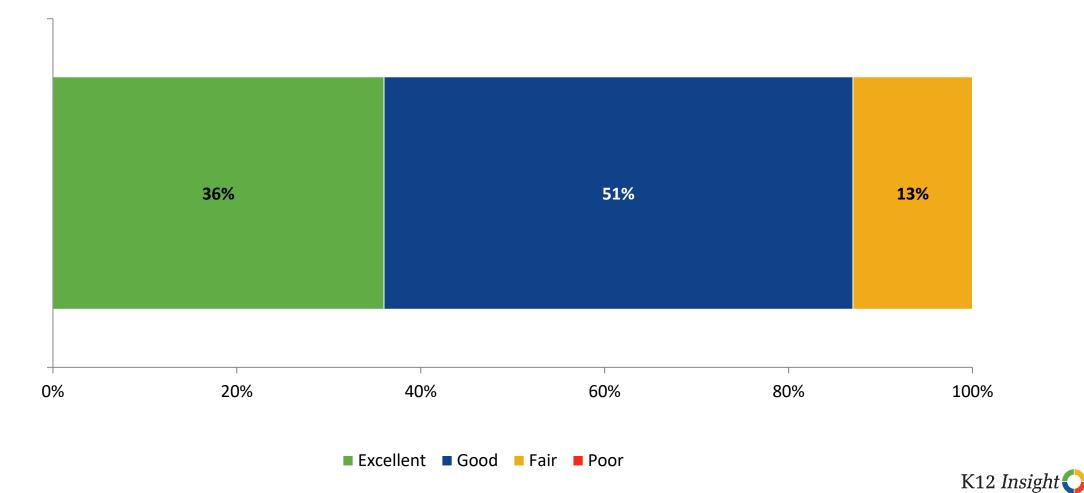
How would you rate the overall quality of this school? (N=27)



Staff

Overall School Quality

How would you rate the overall quality of this school? (N=45)

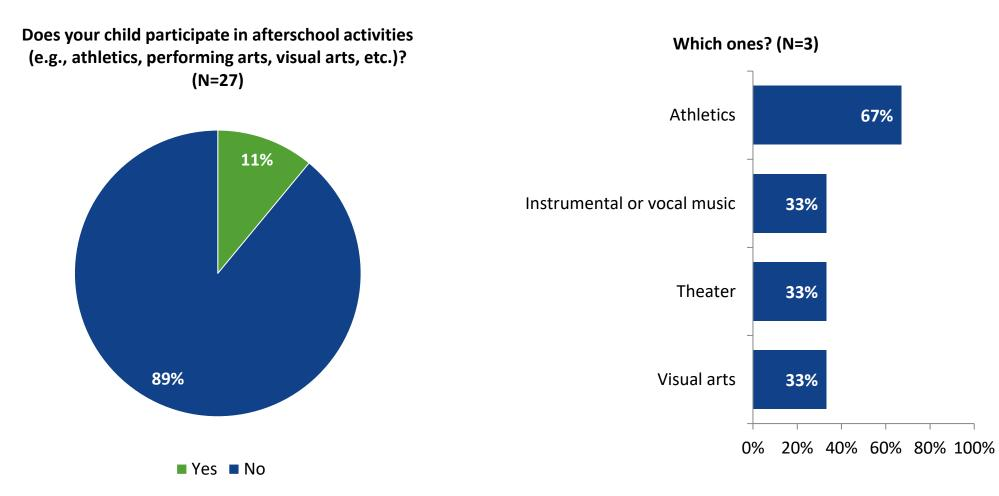


© 2019

59

60

Participation in Afterschool Activities

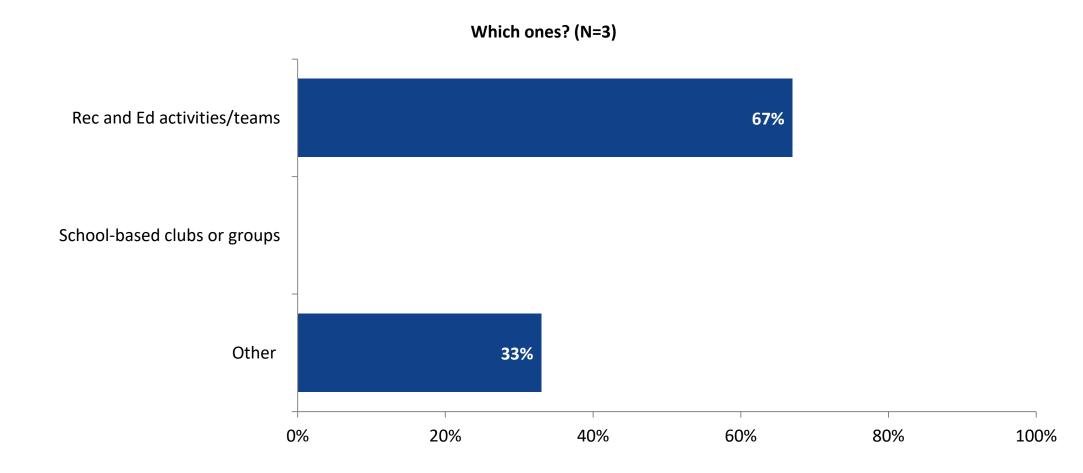


Note: Only parents who indicated their child participates in afterschool activities responded to this item. The sum of percentages may exceed 100% because participants could select more than one response option.



61

Participation in Afterschool Activities (Continued)



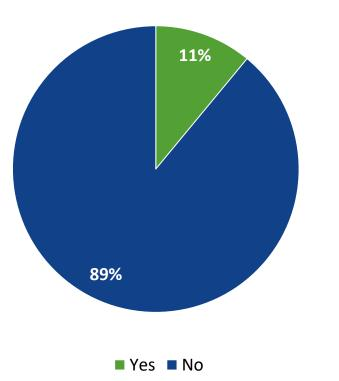
Note: Only parents who indicated their child participates in afterschool activities responded to this item. The sum of percentages may exceed 100% because participants could select more than one response option.



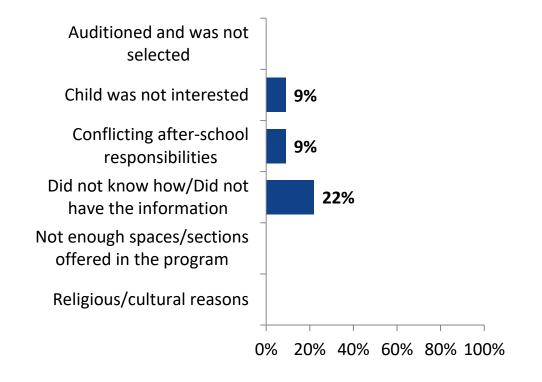
62

Participation in Afterschool Activities (Continued)

Does your child participate in afterschool activities (e.g., athletics, performing arts, visual arts, etc.)? (N=27)



Which of the following best describes your child's reasons for not participating in after school activities? (N=23)

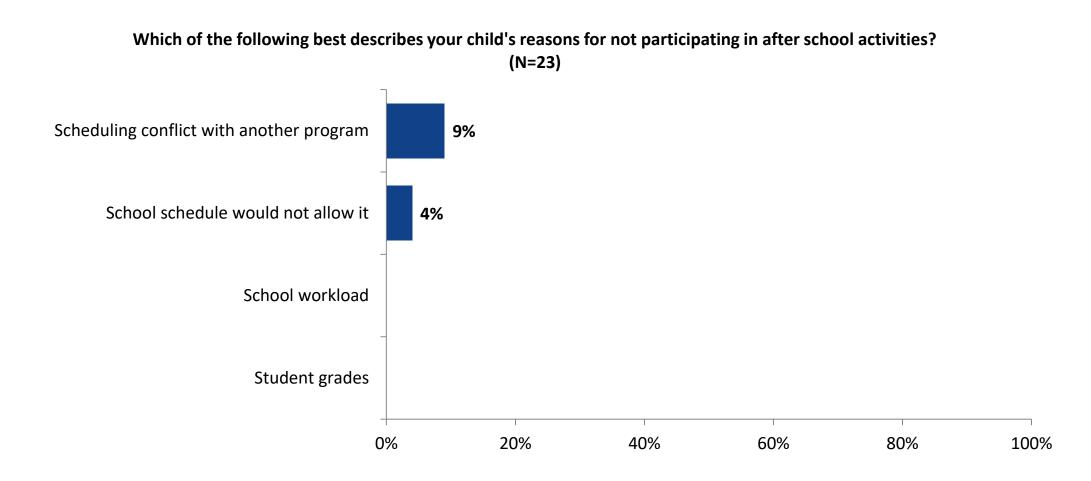


Note: Only parents who indicated their child does not participate in afterschool activities responded to this item. The sum of percentages may exceed 100% because participants could select more than one response option.



63

Participation in Afterschool Activities (Continued)

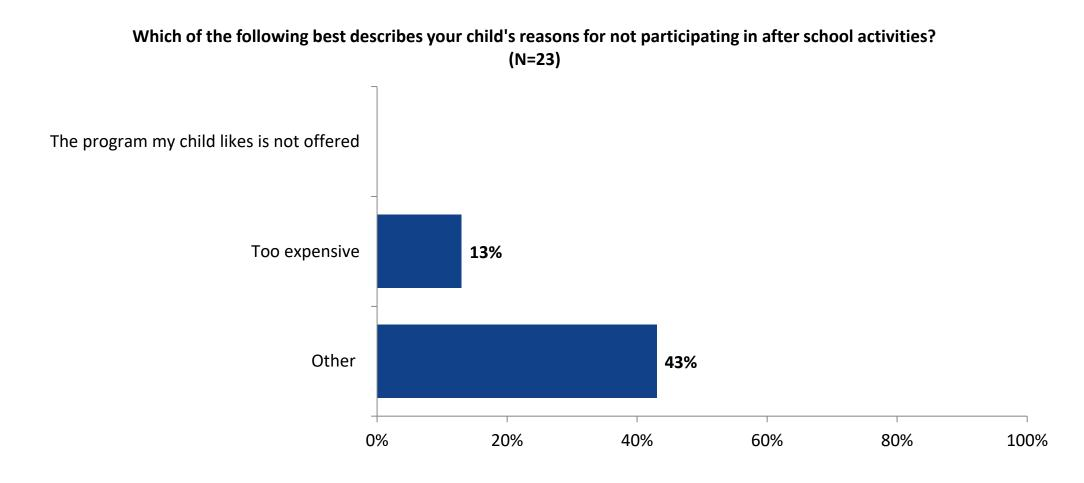


Note: Only parents who indicated their child does not participate in afterschool activities responded to this item. The sum of percentages may exceed 100% because participants could select more than one response option.



64

Participation in Afterschool Activities (Continued)



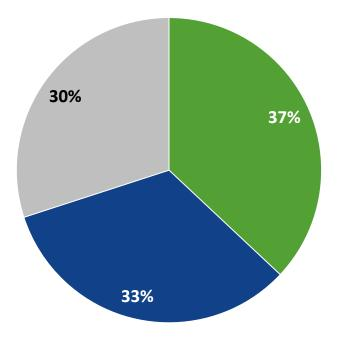
K12 Insight

© 2019

Note: Only parents who indicated their child does not participate in afterschool activities responded to this item. The sum of percentages may exceed 100% because participants could select more than one response option.

Inclement Weather

Please indicate your preferences regarding the use of a two-hour delay during short-term, early-morning inclement weather. (N=27)



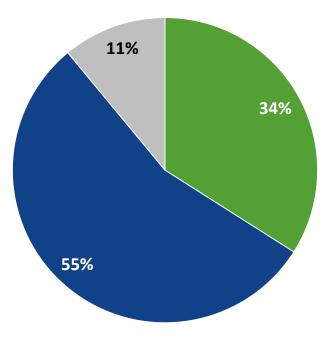
- I am in favor of a two-hour delay when weather conditions are likely to improve.
- I am not in favor of a two-hour delay and prefer that school be closed in the event of inclement weather.
- I have no preference regarding a two-hour delay.



Staff

Inclement Weather

Please indicate your preferences regarding the use of a two-hour delay during short-term, early-morning inclement weather. (N=44)



- I am in favor of a two-hour delay when weather conditions are likely to improve.
- I am not in favor of a two-hour delay and prefer that school be closed in the event of inclement weather.
- I have no preference regarding a two-hour delay.



Net Promoter Score (School)

How likely are you to recommend this school to a friend or colleague? (N=27)

Response	Count (N)	Percentage (%)
10 - Extremely Likely	21	78%
9	2	7%
8	3	11%
7	0	0%
6	0	0%
5	1	4%
4	0	0%
3	0	0%
2	0	0%
1	0	0%
0 - Not at All Likely	0	0%



Net Promoter Score (School)

How likely are you to recommend this school to a friend or colleague? (N=43)

Response	Count (N)	Percentage (%)
10 - Extremely Likely	16	37%
9	8	19%
8	8	19%
7	1	2%
6	4	9%
5	2	5%
4	1	2%
3	1	2%
2	1	2%
1	0	0%
0 - Not at All Likely	1	2%



Net Promoter Score (District)

How likely are you to recommend Ann Arbor Public Schools to a friend or colleague? (N=27)

Response	Count (N)	Percentage (%)
10 - Extremely Likely	21	78%
9	2	7%
8	2	7%
7	2	7%
6	0	0%
5	0	0%
4	0	0%
3	0	0%
2	0	0%
1	0	0%
0 - Not at All Likely	0	0%



Net Promoter Score (District)

How likely are you to recommend Ann Arbor Public Schools to a friend or colleague? (N=44)

Response	Count (N)	Percentage (%)
10 - Extremely Likely	17	39%
9	2	5%
8	12	27%
7	3	7%
6	5	11%
5	3	7%
4	0	0%
3	1	2%
2	0	0%
1	1	2%
0 - Not at All Likely	0	0%





Follow us on Twitter: @k12insight

www.k12insight.com