


Presentation of 2023 Student State Assessment Data

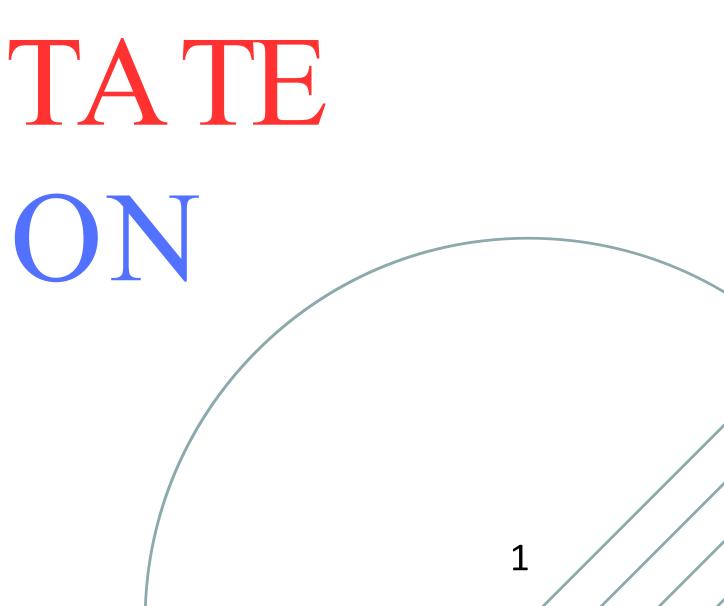




Regular Board Meeting October 26, 2023



HLPUSD TO STATE COMPARISON



2022-23 CAASPP ELA FOR HLPUSD VS STATE

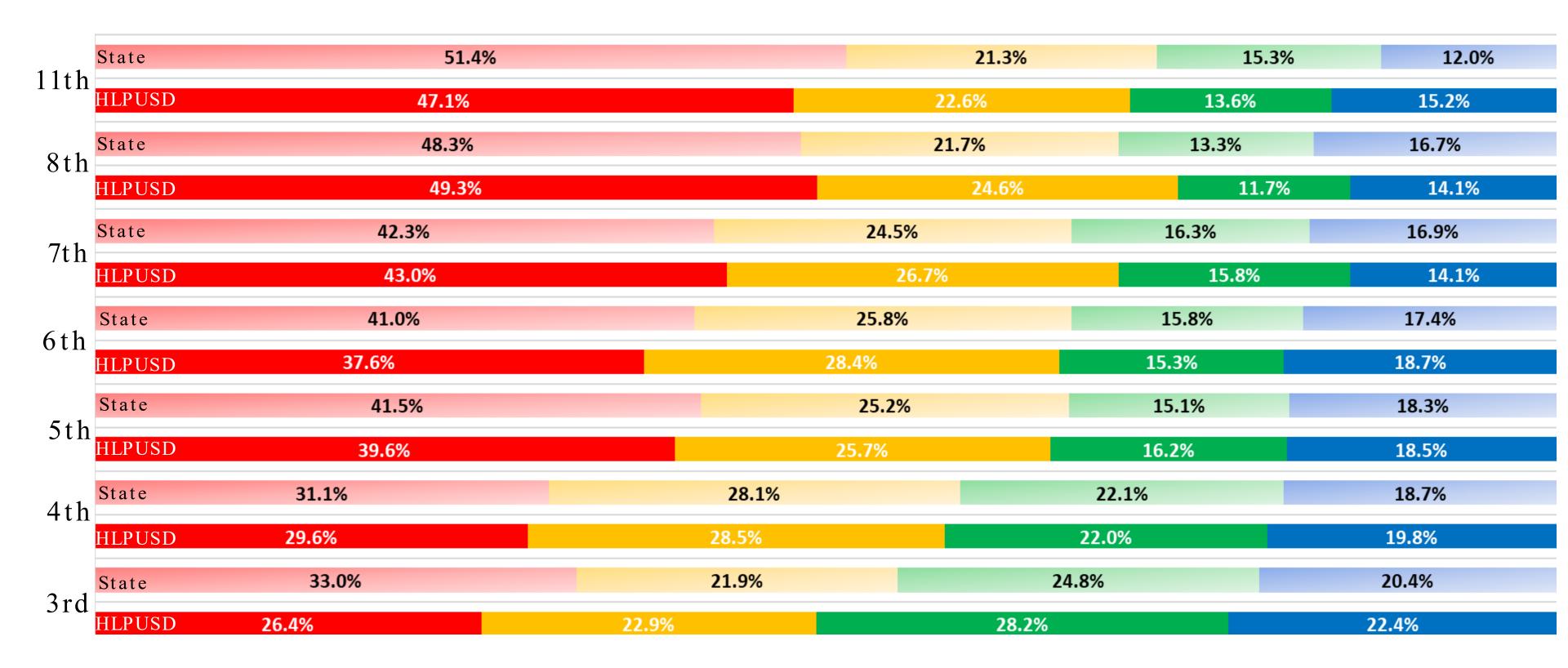
Standard Nearly Met - Level 2 Standard Not Met - Level 1 29.4 21.2% 23.4% State 11th 22.2% 28.3 HLPUSD 22.2% 24.7% 29.7% State 8th 26.4% 26.8% HLPUSD 22.6% 30.0% State 7th HLPUSD 22.7% 27.7% State 30.8% 25.0% 6th HLPUSD 27.1% 26.3% 20.0% 33.4% State 5th HLPUSD 21.3% 31.0% State 36.9% 19.4% 4th HLPUSD 19.9% 35.0% State 34.6% 22.4% 3rd HLPUSD 22.7% 29.8%

Standard Met - Level 3
Standard Exceeded - Level 4

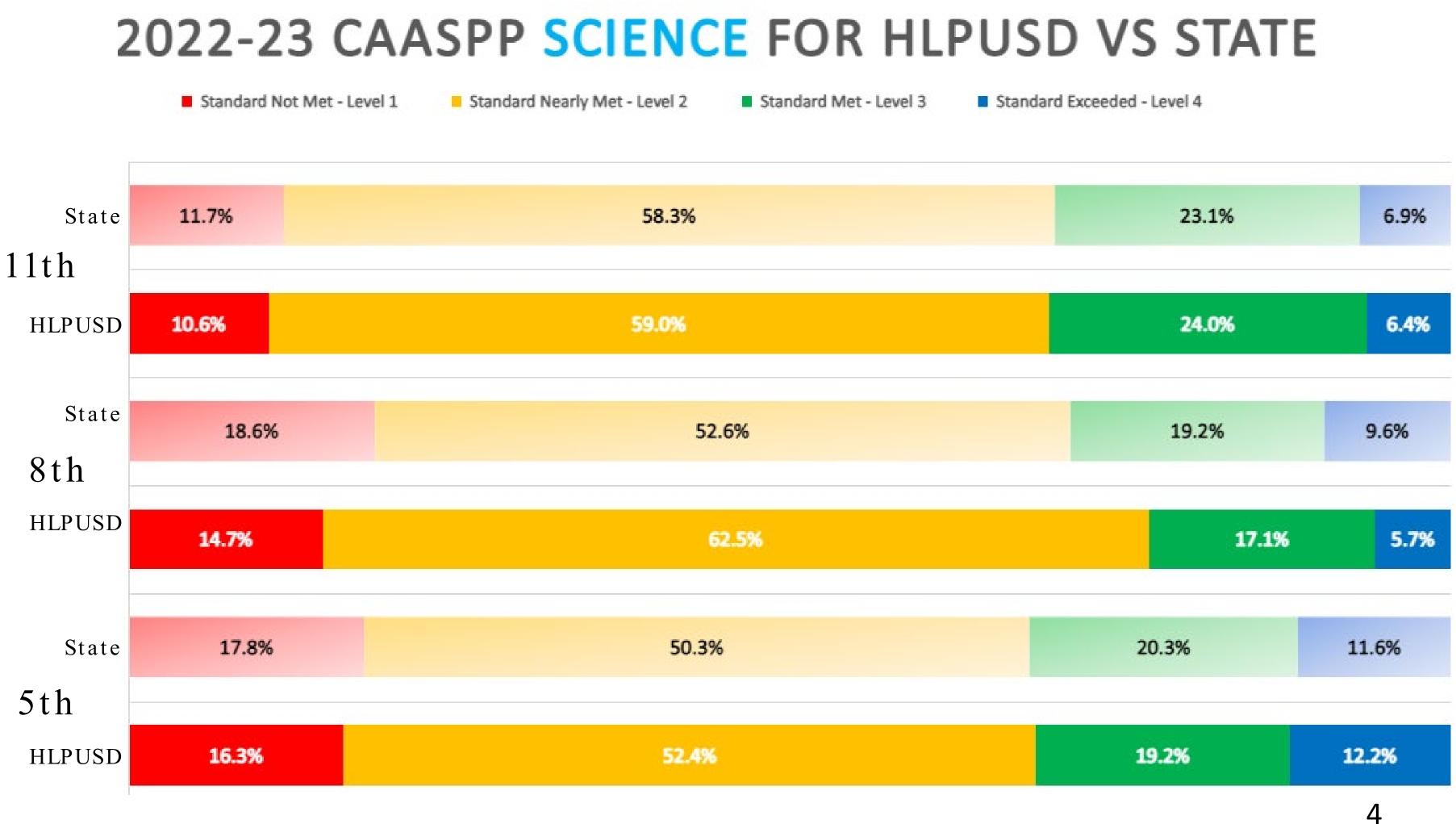
4%	26.0%	
3%	26.4%	
29.8%	15.9%	
33.2%	13.4%	
30.5%	16.9%	
31.4%	17.9%	
27.3%	16.9%	
29.4%	16.8%	
24.8%	21.9%	
23.7%	23.7%	
19.7%	24.0%	
20.9%	24.0%	
19.6%	23.4%	
20.8%	26.5%	

2022-23 CAASPP MATH FOR HLPUSD VS STATE

Standard Not Met - Level 1 Standard Nearly Met - Level 2 Standard M



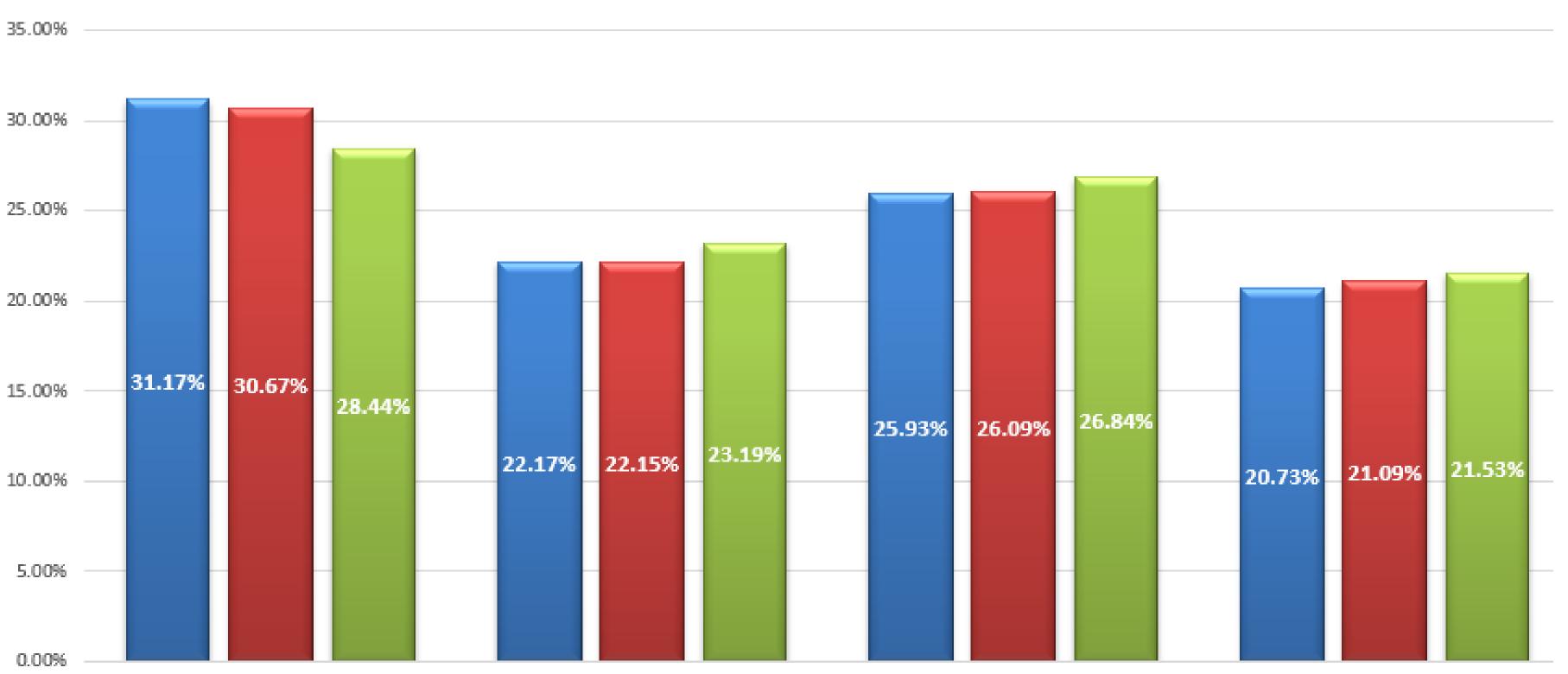
Standard Met - Level 3 Standard Exceeded - Level 4





HLPUSD TO COUNTY COMPARISON





2022-23 ELA - Overall Achievement

State of California

Standard Not Met - Level 1

Los Angeles County

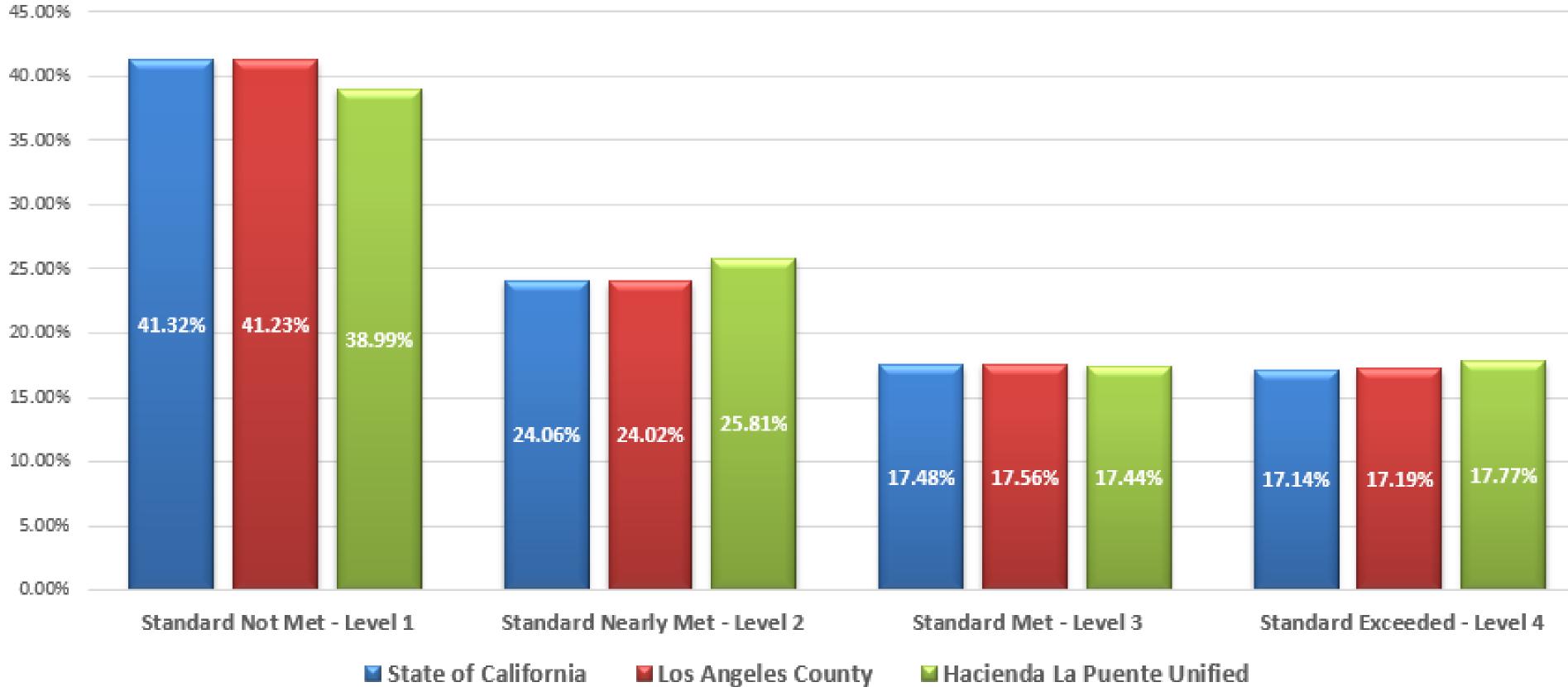
Standard Nearly Met - Level 2

Hacienda La Puente Unified

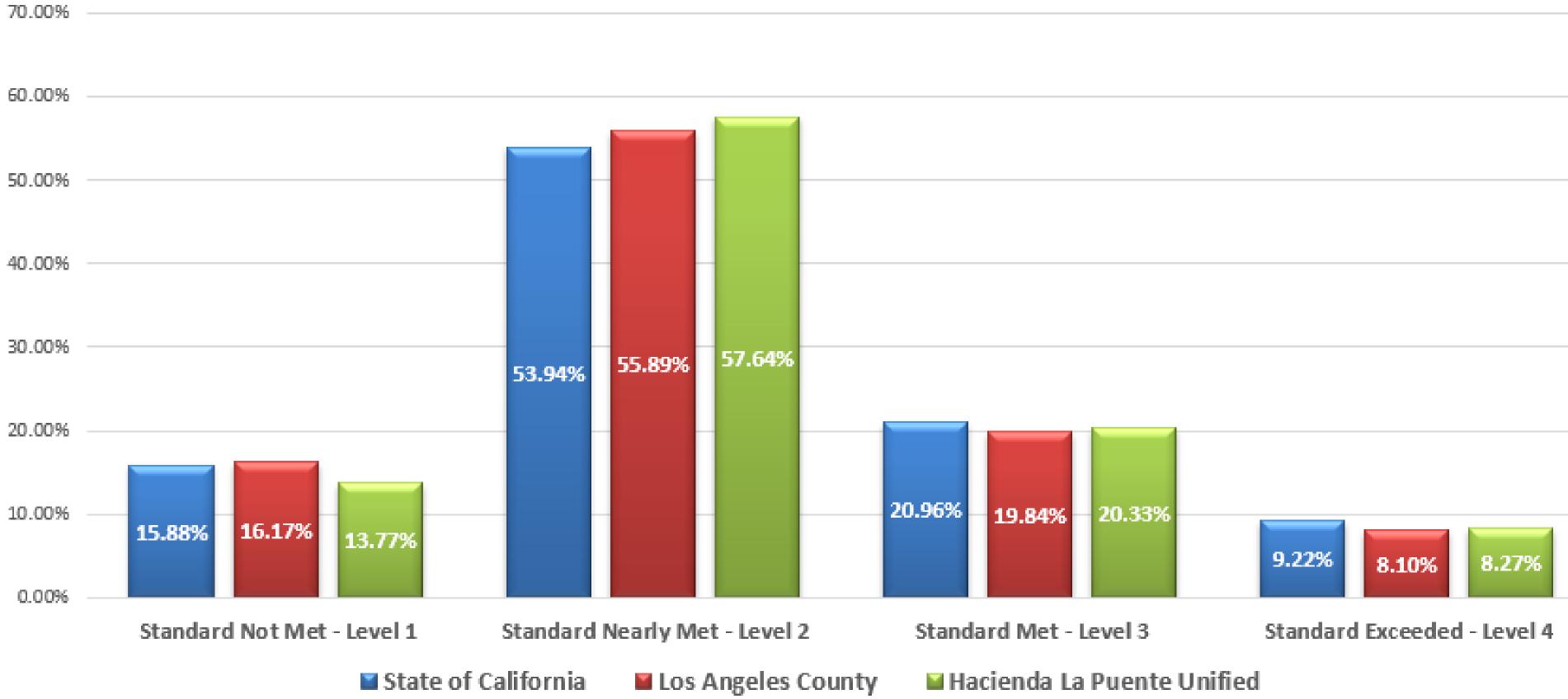
Standard Met - Level 3

Standard Exceeded - Level 4

2022-23 Math - Overall Achievement



2022-23 Science - Overall Achievement





YEARLY COMPARISONS 2021-2022 2022-2023

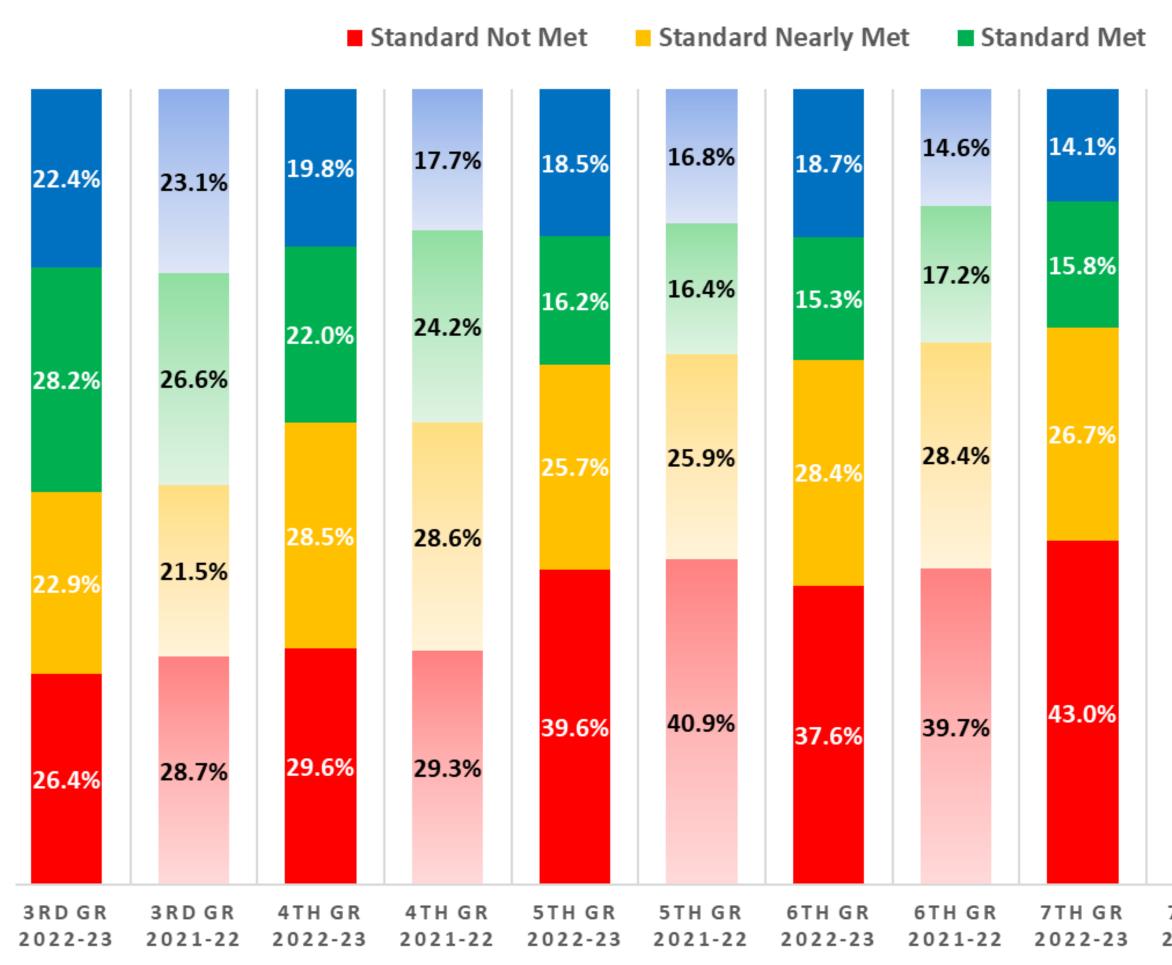
CALIFORNIA ELA TEST - HLPUSD 2021-22 VS 2022-23

Standard Not Met
Standard Nearly Met Standard Met 16.8% 17.9% 19.8% 22.3% 23.7% 24.0% 26.5% 26.3% 31.6% 21.5% 29.4% 20.4% 31.4% 20.9% 23.7% 20.6% 20.8% 26.1% 19.9% 30.9% 29.8% 21.3% 22.7% 27.1% 22.7% **28.5%** 23.7% 35.0% 31.0% 29.8% 27.9% 27.7% 27.3% 26.3% 24.6% 18.5% 3RD GR 3RD GR 4TH GR 4TH GR 5TH GR 5TH GR 6TH GR 6TH GR 7TH GR 2021-22 2022-23 2021-22 2022-23 2021-22 2022-23 2021-22 2022-23 2022-23

Standard Exceeded

	36.2%	13.4% 33.2%	32.8%	26.4%	29.7%
	24.1%		26.9%	28.3%	18.5%
		26.4%	22.9%	22.2%	20.5%
	23.6%	26.8%	17.1%	22.2%	30.3%
R 3	7TH GR	8TH GR 2022-23	8TH GR	11TH GR 2022-23	11TH GR 2021-22

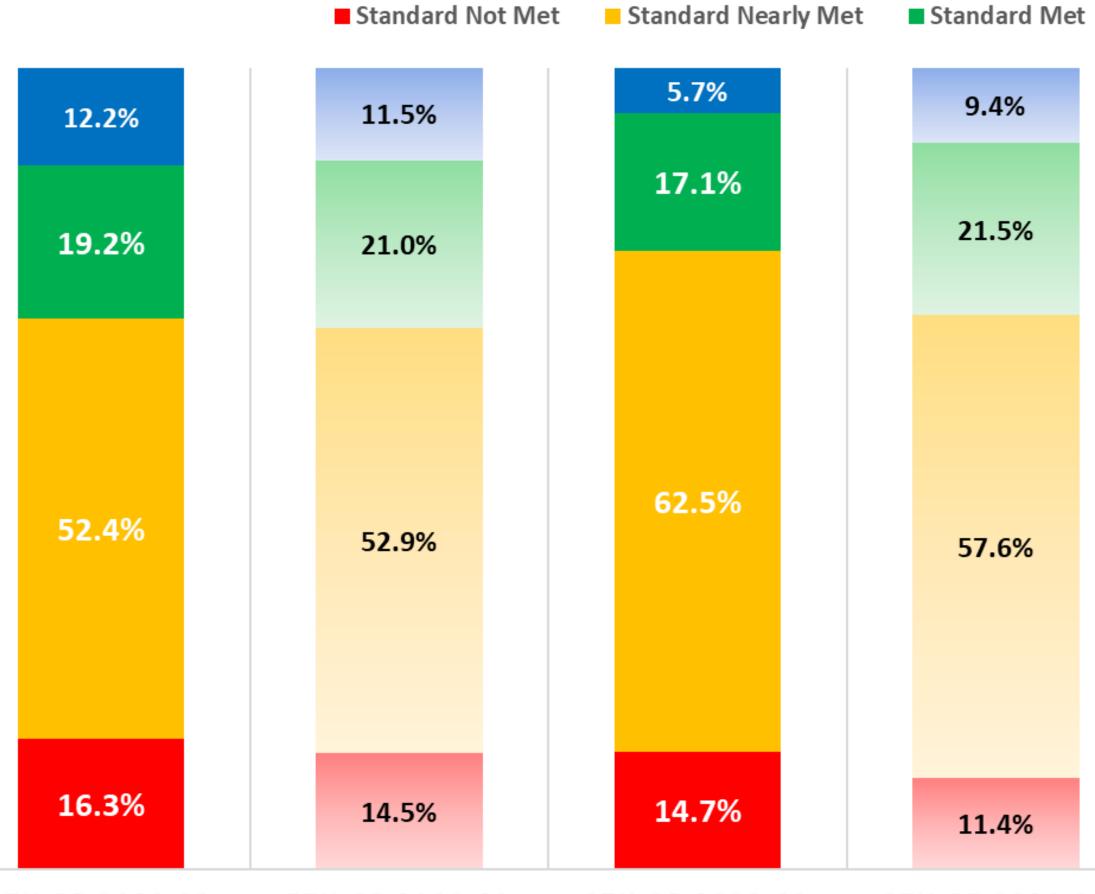
CALIFORNIA MATH TEST - HLPUSD 2021-22 VS 2022-23



Standard Exceeded

12.2%	14.1%	16.7%	15.2%	13.7%
16.5%	11.7%	16.0%	13.6%	17.2%
28.6%	24.6%	23.9%	22.6%	21.7%
42.6%	49.3%	43.2%	47.1%	46.1%
	8TH GR 2022-23	8TH GR 2021-22	11TH GR 2022-23	

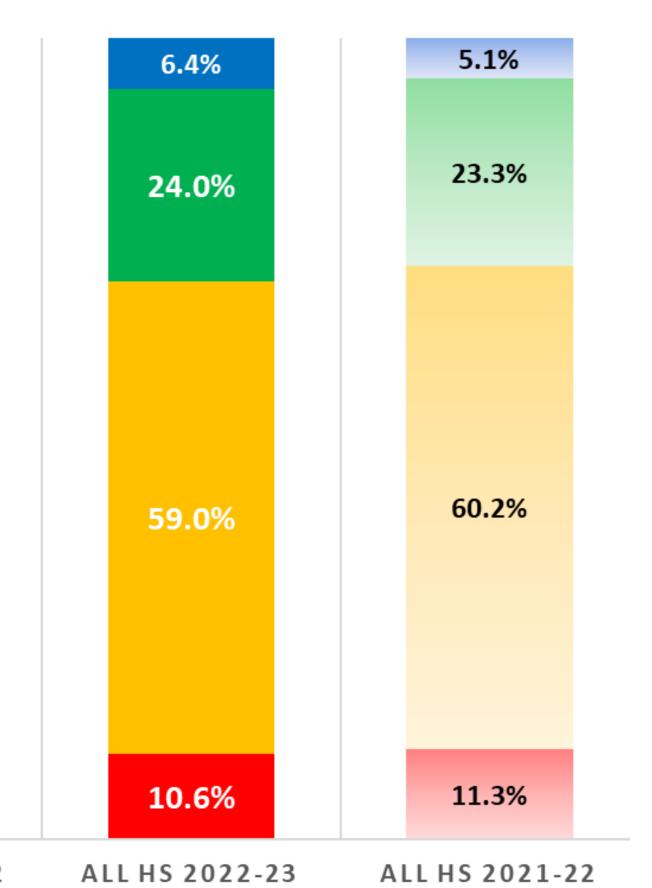
CALIFORNIA SCIENCE TEST - HLPUSD 2021-22 VS 2022-23



5TH GR 2022-23 5TH GR 2021-22 8TH GR 2022-23

8TH GR 2021-22

Standard Exceeded

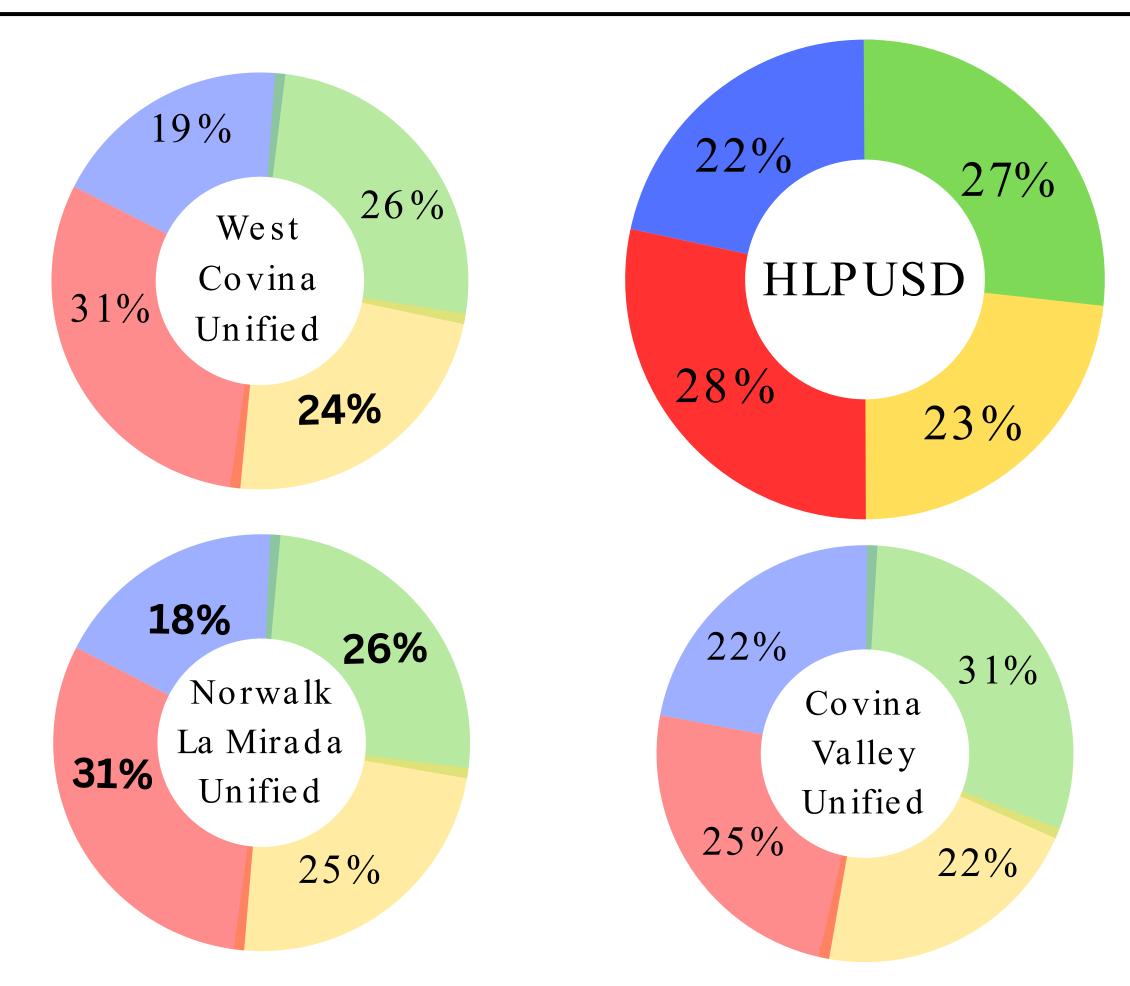


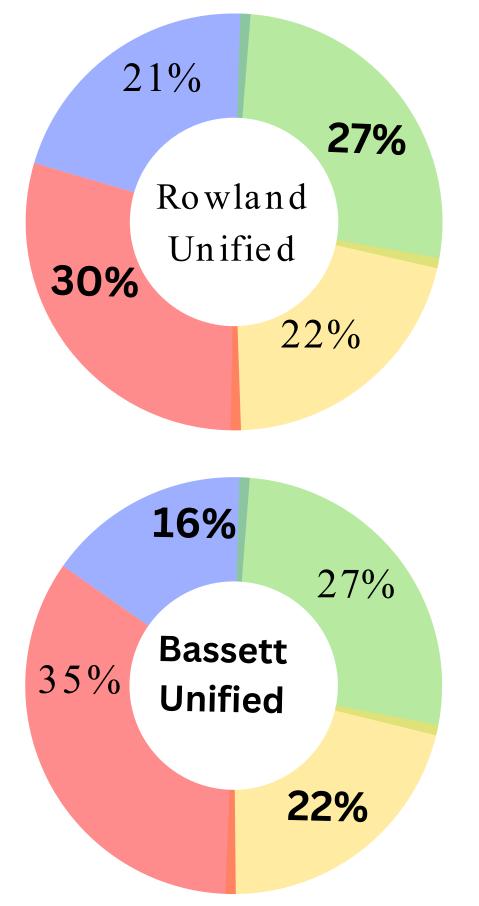


HLPUSD TO SURROUNDING DISTRICT COMPARISON

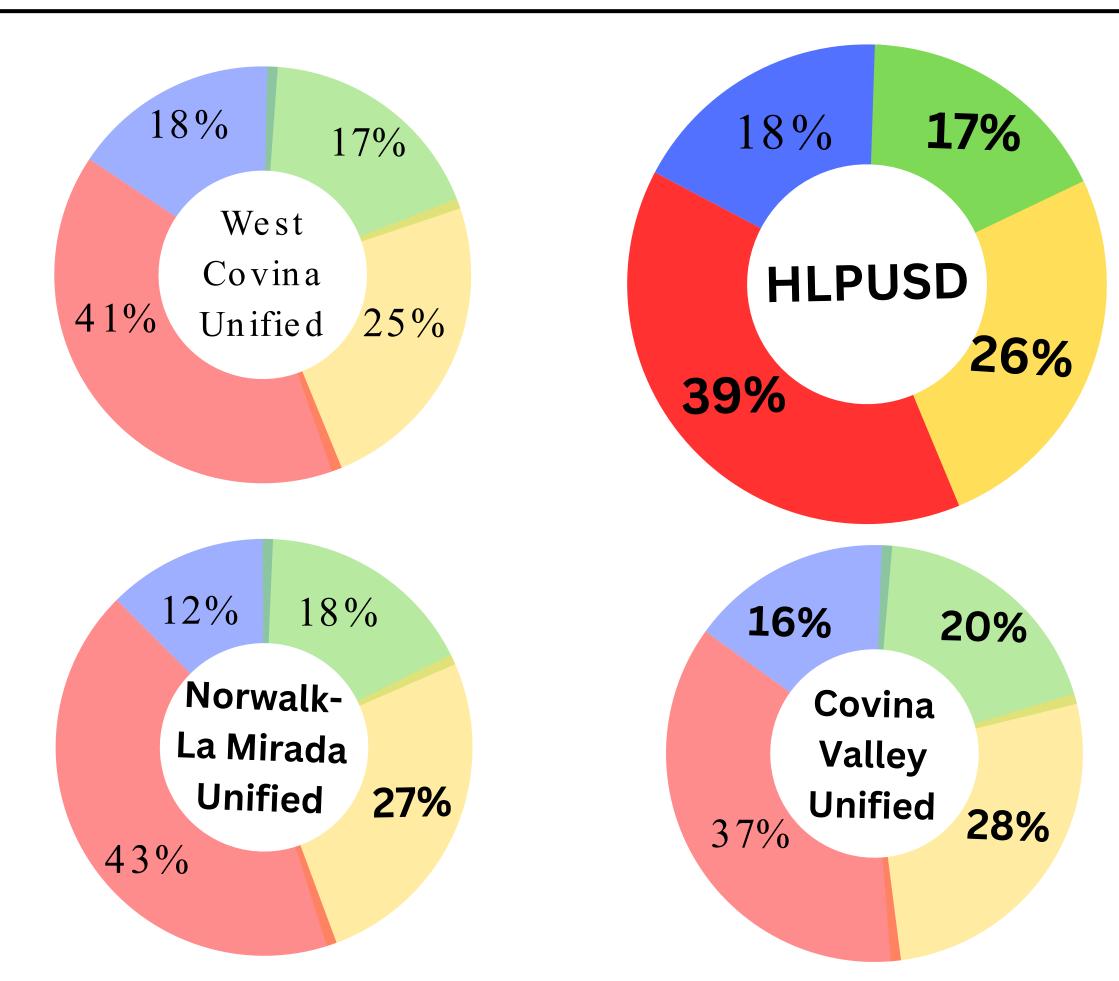


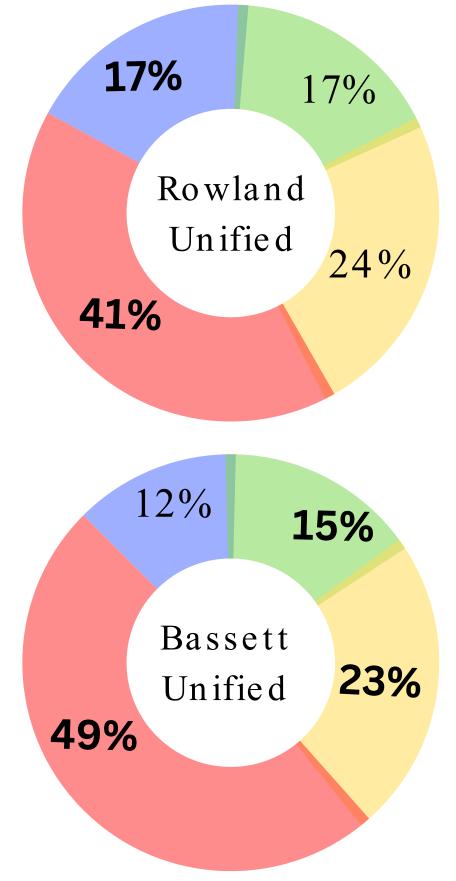
HLPUSD vs Local Districts - ELA 2022-23



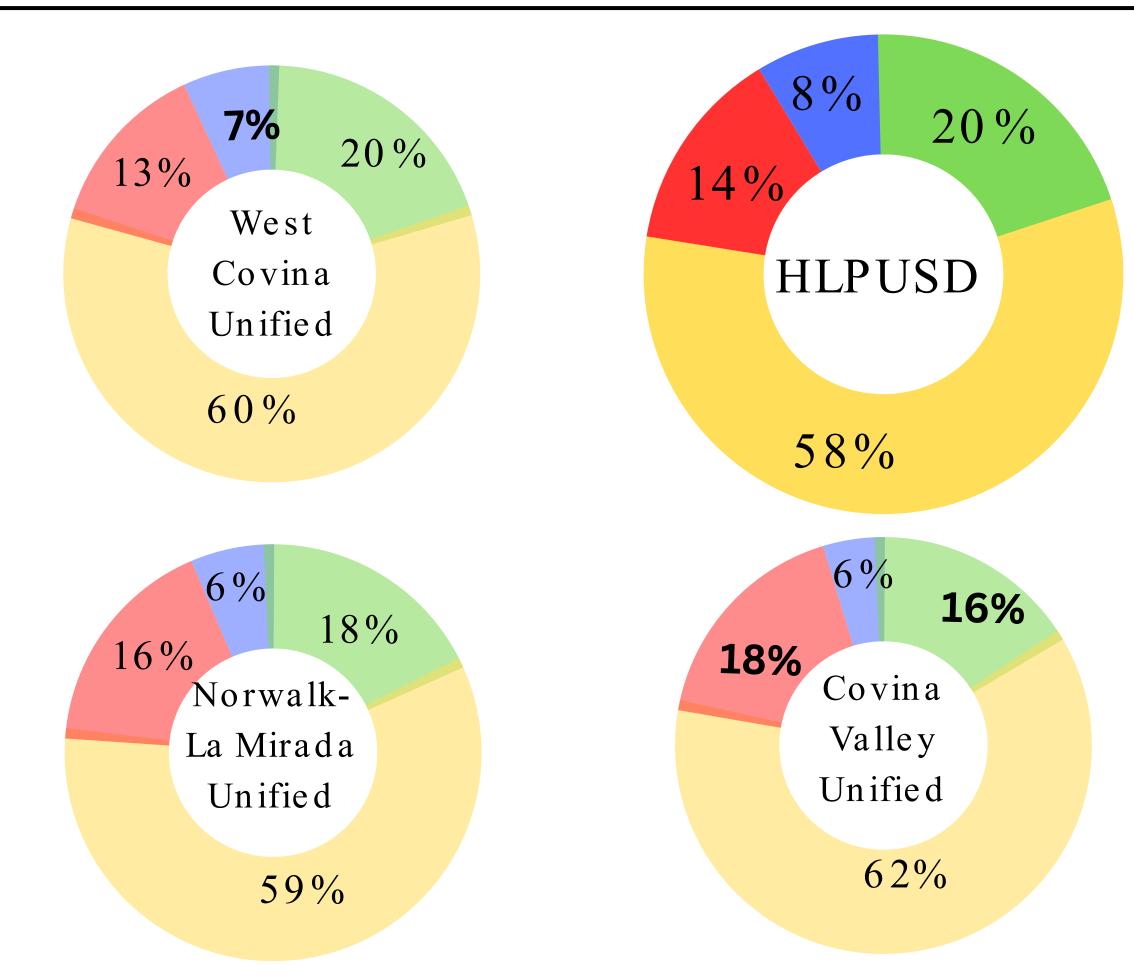


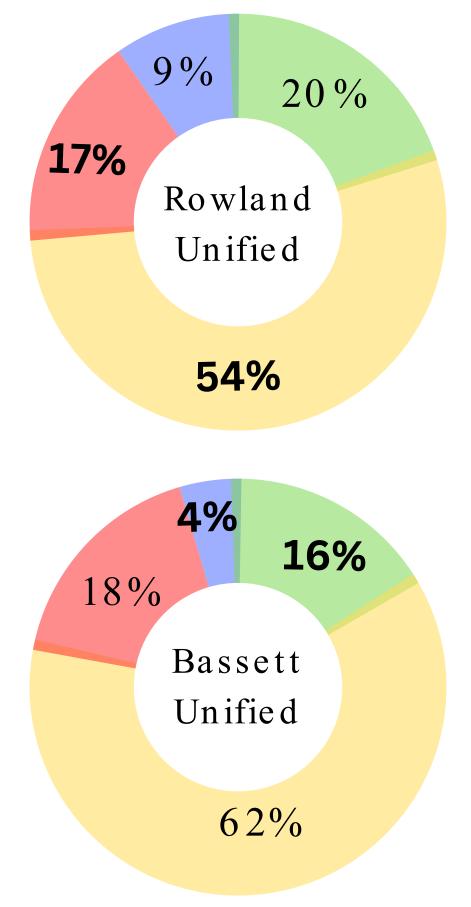
HLPUSD vs Local Districts - Math 2022-23





HLPUSD vs Local Districts - Science 2022-23





Academic Supports


- Quality Universal Tier 1 Best First Instruction
 - Active Student Engagement
 - Differentiation
- Instructional Framework with NPDL: 4Es, 6Cs
 - Pedagogical Practices, Partners, Leveraging Digital, Environment
 - Character, Citizenship, Collaboration, Communication, Creativity, Critical Thinking
- Academic MTSS
 - Tier 2 and 3 Interventions offered per site
- Ongoing PD at both site and district levels via: Quad Meetings, PLC, Staff Meeting, Admin Summits, department, and grade level meetings





Academic Supports

- Working on structures and systems districtwide
- Restructuring SBL to support PD for Administrators
- Classroom Visitations and Lesson Studies
- Providing training to site Interventionists on district platforms and best practices to support students
- Site-based tutoring before and after school
- Monitor student and school growth with S -MAP testing
- All sites monitor cohort data for CAASPP
- Focus on each grade level and prioritize data chats and professional learning on the greatest needs, as well as areas for improvement
- Each school has analyzed their data, and evaluated if they reached their goals in the School Plan for Student Achievement (SPSA)



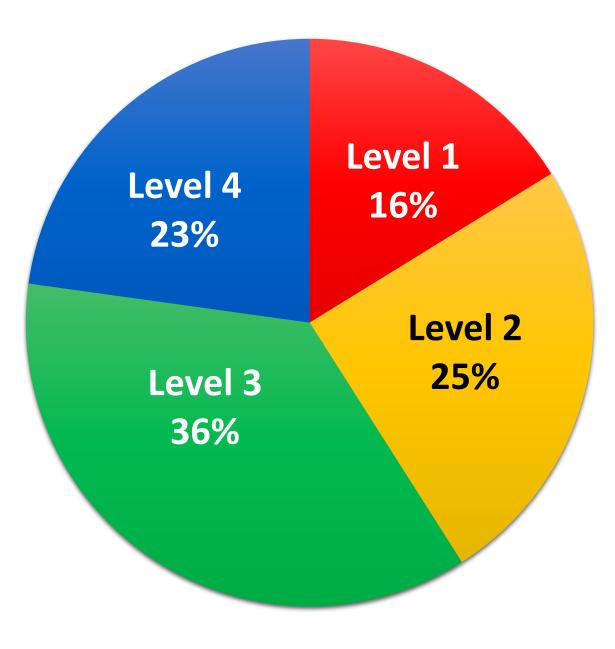




HLPUSD ELPAC DATA English Language Proficiency Assessments for California



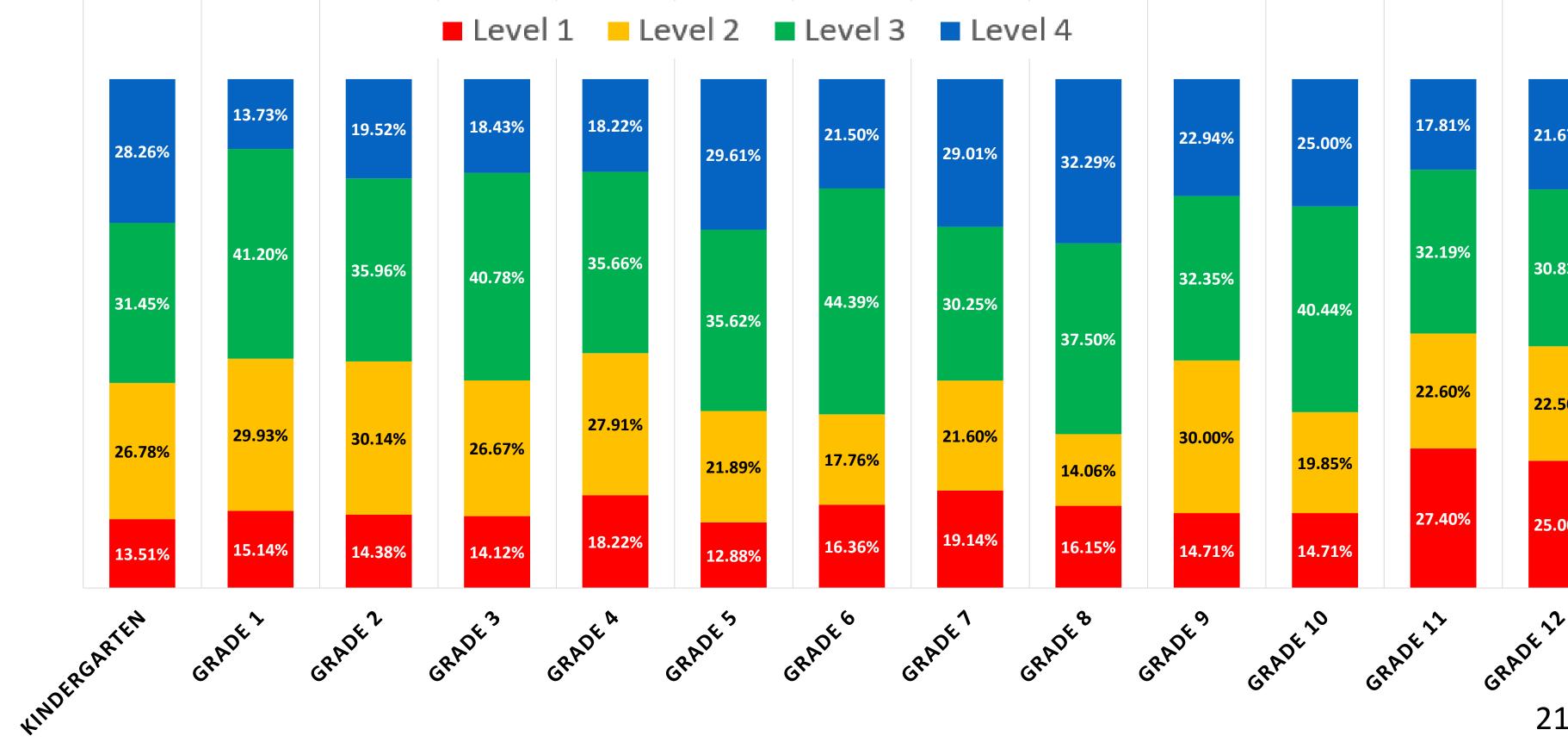
2022-23 HLPUSD ELPAC SUMMATIVE ASSESSEMENT*



ELPAC Overall Scores: Reported in Four Levels Level 4 Students at this level have <u>well developed</u> English skills. Level 3 Students at this level have *moderately developed* English skills. Level 2 Students at this level have *somewhat developed* English skills. Level 1 Students at this level are at a *beginning stage* of developing English skills.

*2,874 Students tested between 2/1/23-5/18/23

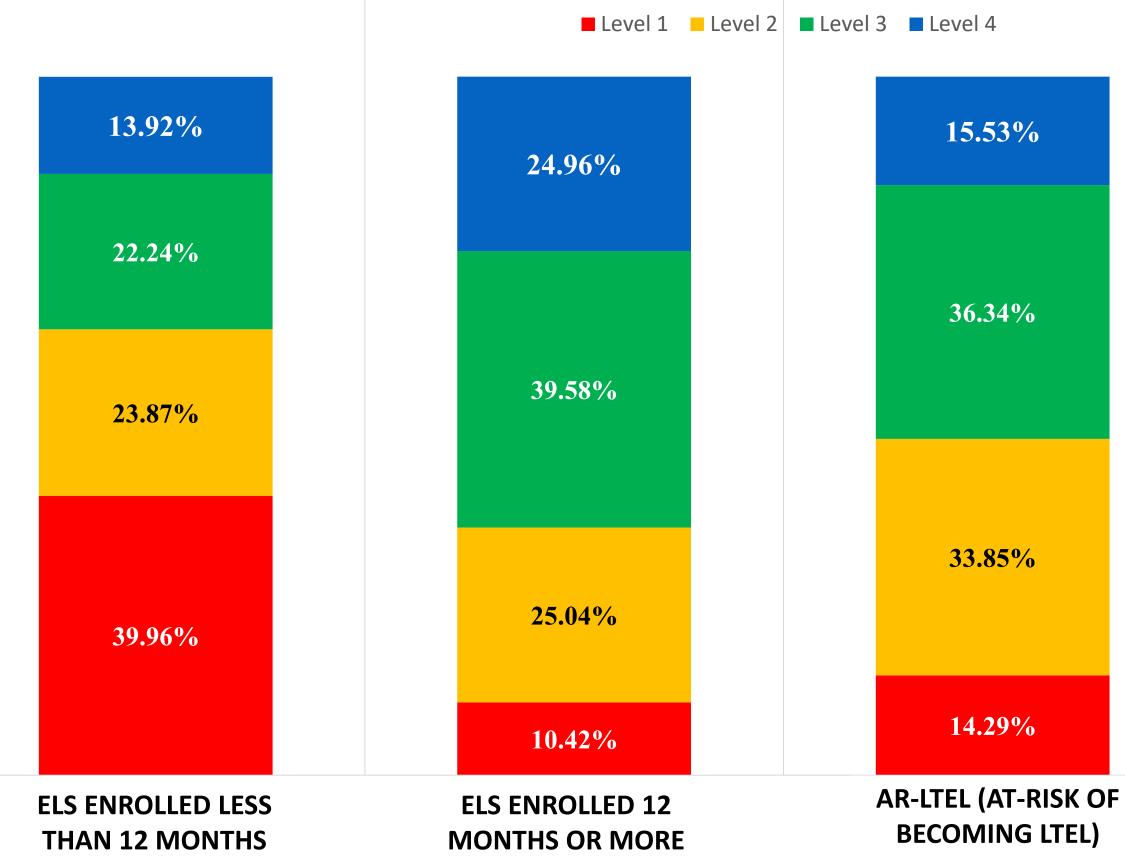
2022-23 HLPUSD ELPAC SUMMATIVE: FLUENCY LEVEL BY GRADE

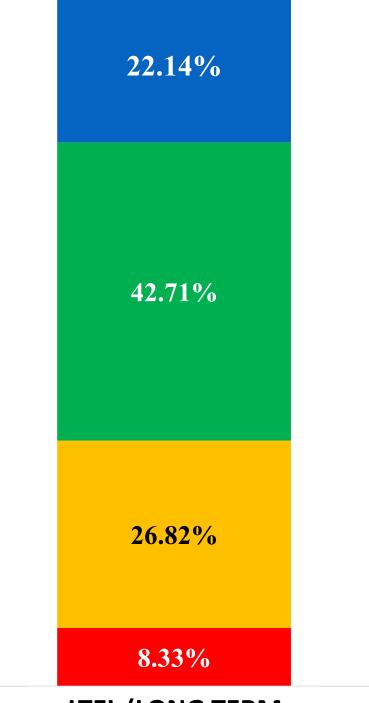


32.29%	22.94%	25.00%	17.81%	21.67%
37.50%	32.35%	40.44%	32.19%	30.83%
37.50%	30.00%		22.60%	22.50%
14.06%		19.85%	27.40%	
16.15%	14.71%	14.71%	27.40%	25.00%



2022-23 HLPUSD ELPAC SUMMATIVE BY STUDENT POPULATION: ENGLISH LEARNERS







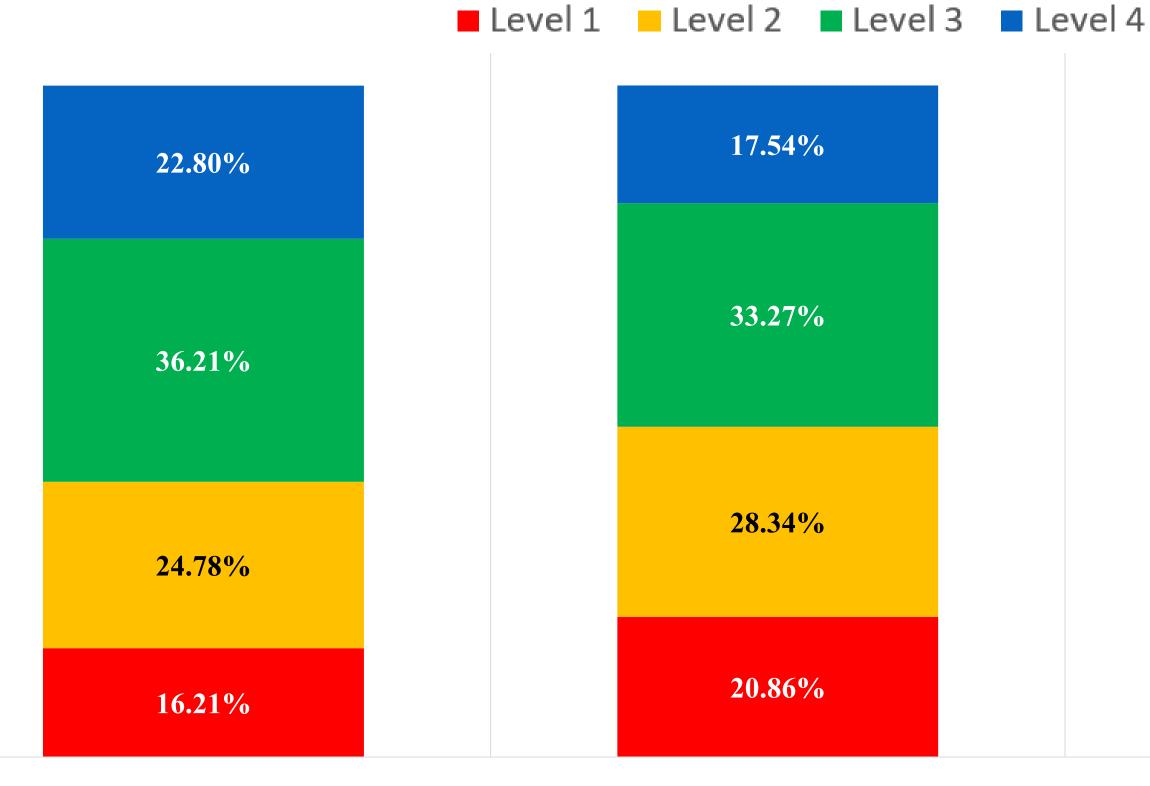
LTEL (LONG TERM **ENGLISH LEARNER**)

HLPUSD ELPAC SUMMATIVE CHANGE OVER TIME

■ Level 1 ■ Level 2 ■ Level 3 ■ Level 4

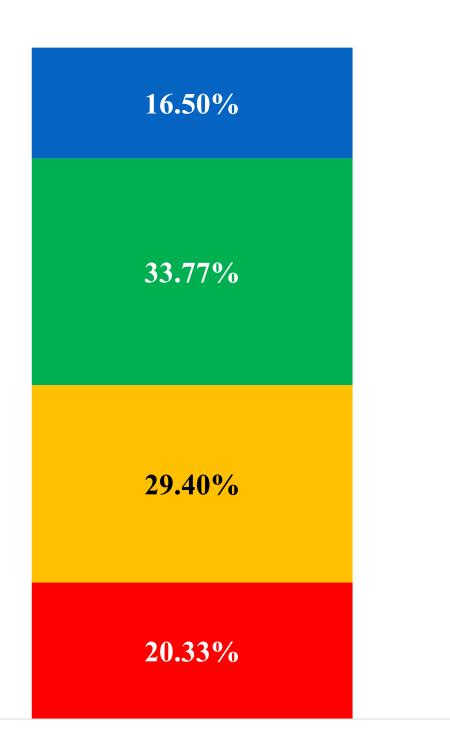
19.11%	24.43%	22.80%
37.65%	38.66%	36.21%
28.48%	23.71%	24.78%
14.77%	13.20%	16.21%
2021	2022	2023

2022-23 ELPAC SUMMATIVE ASSESSMENT DISTRICT-COUNTY-STATE COMPARISON



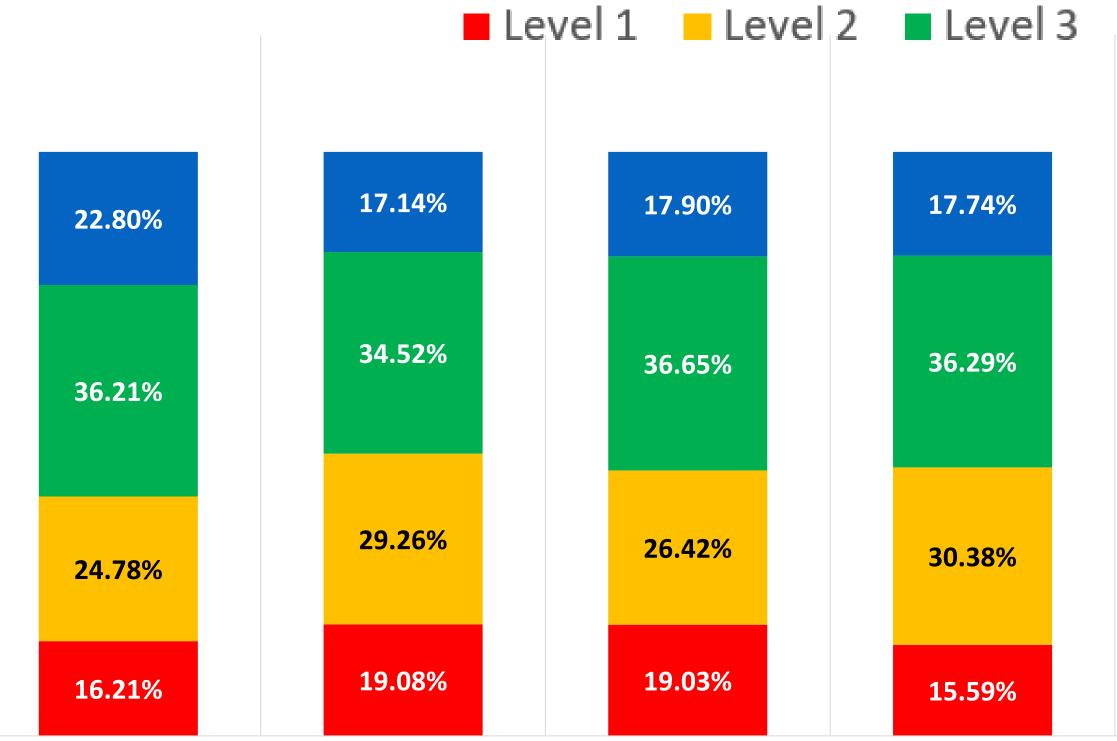
DISTRICT

COUNTY

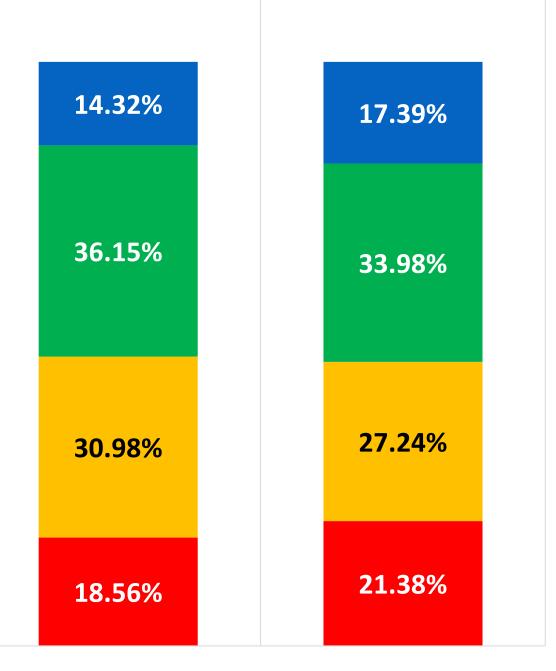


STATE

2022-23 ELPAC SUMMATIVE SURROUNDING SCHOOL DISTRICTS- COMPARISON Level 1 Level 2 Level 3 Level 4



HACIENDA LAROWLANDBASSETT UNIFIEDWEST COVINAPUENTE UNIFIEDUNIFIEDUNIFIEDUNIFIED




NORWALK LA COVINA VALLEY MIRADA UNIFIED UNIFIED

Additional Supports for English Learners

- After school tutoring to specifically address the identified needs of English Learners
- Continue to hire Bilingual Aides to work with small groups of students in classrooms
- Student Data Chats to discuss assessment results in order to establish student goals
- Professional Development on Designated and Integrated ELD
- PLC collaboration with staff at sites to support ELs at all language levels
- Best practices and research -based GLAD strategy lessons in all content areas
- Newcomer support and strategies for Teachers (TK -12)
- Professional Development in the Implementation of the English Learner (EL) Roadmap
- Restructuring EL student assessments to support the vision of the EL Roadmap
- Parent Education Workshops including CABE Project 2 Inspire for EL Families





Thank You!

