
Saint Paul Public Schools Designing for 21st Century Learning





CUNINGHAM



WELCOME!



Envisioning the Future



Recap Workshop 1



Facilities Master Plan



"Plans are nothing; planning is everything" -Dwight D. Eisenhower

- Provides roadmap for District to implement sustainable and responsive facility projects by:
 - Establishing district-wide baseline facility needs
 - Identifying facility gaps and inequities across district
 - Providing criteria to fulfill projects fairly and efficiently
 - Determining implementation priorities for construction projects



Facilities Master Plan - Planning Process



Plan Committee

Collaborate

Inform

School Design Committee

Responsible for shaping the work at **Humboldt High School**. Includes all stakeholders.

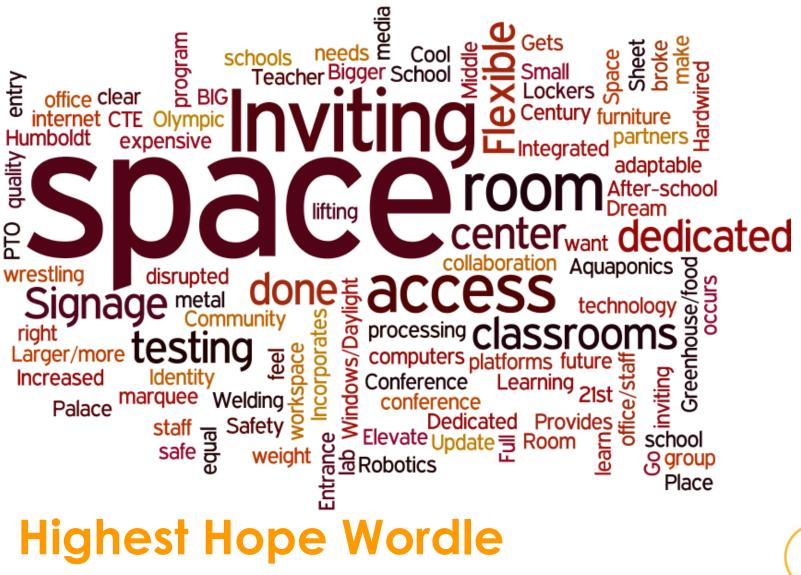
School Steering Committee

Responsible for guiding the overall process at Humboldt. Includes: the principal, district academic and facilities leadership, building engineer, a parent and a staff member,



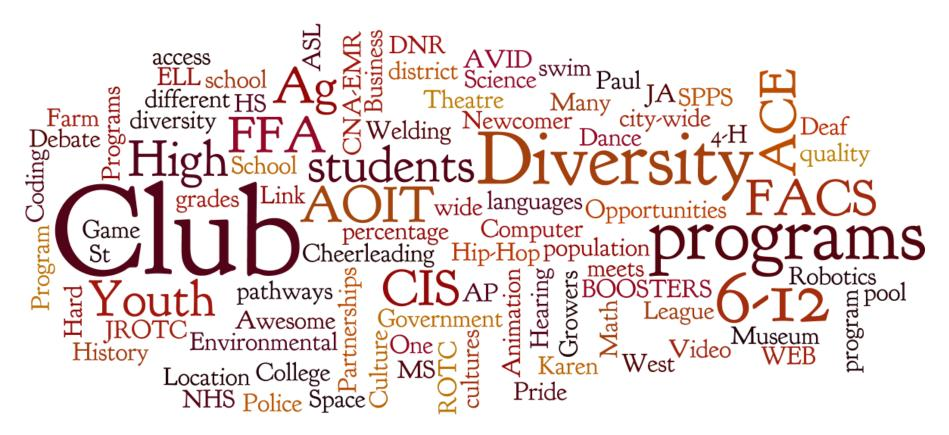
DESIGN WITH, NOT FOR Welcome to the design team!

HUMBOLDT HS





HUMBOLDT HS



What's Special Wordle





GOAL

To orient the School Design Committee to their charge and the framework of the FMP to date including the Facilities Vision, Principles, Standards and the priorities and project scope identified for St. Anthony Park Elementary School.

ACTIVITIES

- Introduction to process and conceptual scope
- Small Group work on what's special about St. Anthony Park Elementary School



GOAL

0

To provide and explore examples of what learning environments could look like to support 21st century learning.

ACTIVITIES

- Introduction to what others are doing
- How do facilities impact learning?
- Small Group work



April 28

4-6

GOAL

0

Program and adjacency exploration/validation

ACTIVITIES

- Review of space, program and what's included
- Design thinking hands-on exercise
- Report back and next steps



May 12 4-6

GOAL

Conceptual Design Validation

ACTIVITIES

- Report back outcomes of Workshop 3
- Synthesis: Presentation of conceptual design
- Small Group discussion
- Report back and next steps

21st CENTURY & BEYOND

"If you're not prepared to be wrong, you'll never come up with anything original."

TED

- SIR KEN ROBINSON

FORCES OF CHANGE



LIMITING BELIEFS



INNOVATION ECONOMY



Day in the Life

FORCES OF CHANGE:

Please identify the major forces of change that you believe will impact public education over the next 10 years.

Please add your thoughts to the scroll



Predicting the future is hard, it hasn't happened yet. Yogi Berra



PRECONCEPTIONS: {i.e. limiting beliefs}

Identify personal and/or institutional beliefs that might prevent or limit you in facing the challenges presented by these forces.

Tour Debrief – Alexandria Area High School

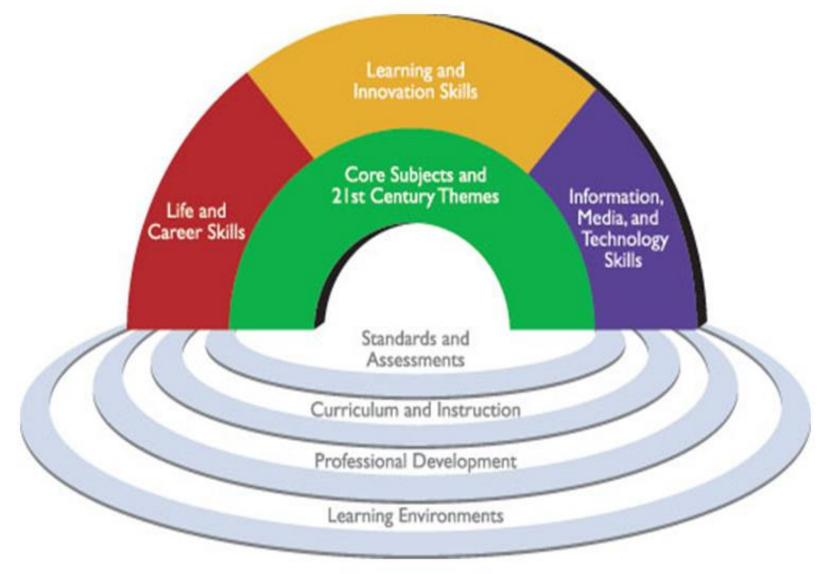




21st Century Skills

- Critical thinking
- Creativity
- Collaboration
- Communication

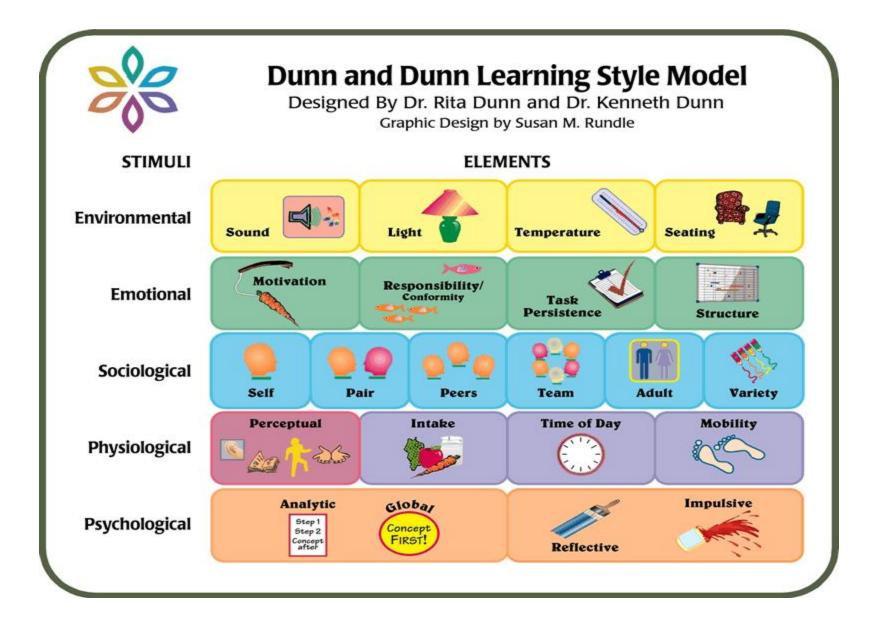
Partnership for 21st Century Learning http://www.p21.org/



Educational TRENDS

- Learning is Personal mass customization of learning
- Learning Happens Everywhere formal and informal
- Flexibility and Adaptability of both space and furniture
- **Collaboration** students need to see adults model working together
- **Project Based Learning** relevant, engaging
- **Technology** seamless, ubiquitous, BYOD


DERSONAL










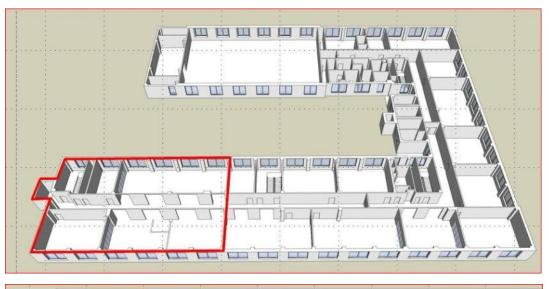




SCHOOL OF ONE


School of ONE New York City, NY








learning happens EVERYWHERE





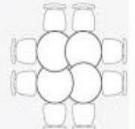


FAIR School Downtown Minneapolis, MN



Institute of Science & Technology Aurora, CO

flexibility and ADAPTABLITY



learning studios



Variety of spaces for all learning styles.


for ng es. We believe in forming spaces that **form ideas.**



Creating your unique

kit of parts.





Surfaces that are multifunctional.

small group



Vertical display surfaces encourage ideation and interaction.



Designed to support information sharing —whether it's an individual or a group of peers conversing





gathering space





encourages mixing and mingling



enables presentations, group instruction and learning



Acts as the vibrant and dynamic heart of the landscape-










COLLABORATION



FAIR School Downtown Minneapolis, MN




Alexandria Area High School Alexandria Public Schools, Alexandria MN





project based LEARNING





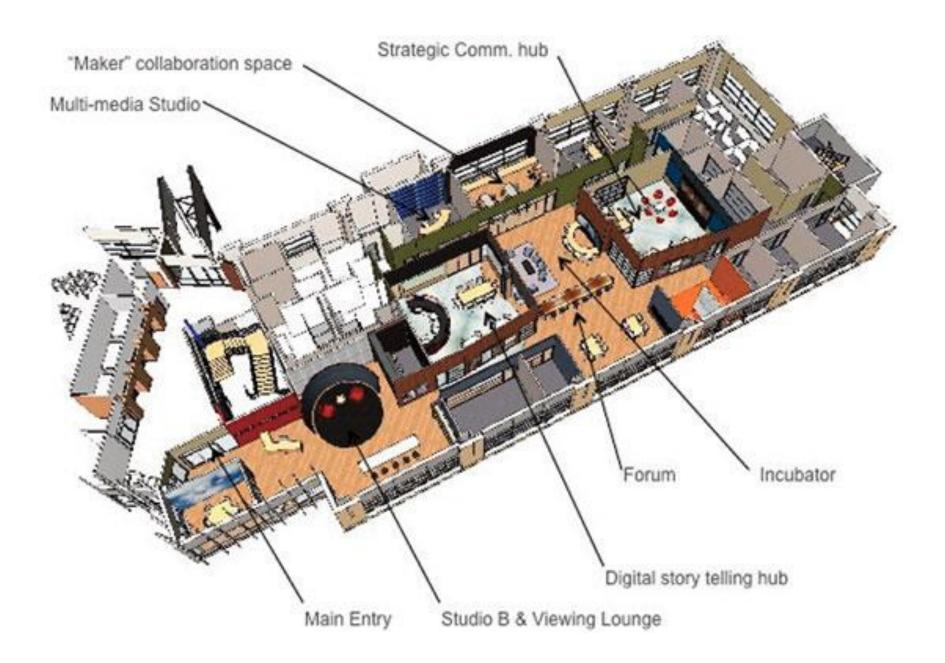





New High School Campus: Pathway Innovation Center & Roosevelt HS



Natrona County School District, Casper WY



TECHNOLOGY





New High School Campus: Pathway Innovation Center & Roosevelt HS

Natrona County School District, Casper WY



HONEWOBK

PROVOCATIONS: High Tech High & IDEA Videos

BEEFECTIONS

A DAY IN THE LIFE:

Imagine you are a student, teacher, parent, or community member...

- What does learning look like after this project is completed?
- What are you doing, with whom, and where?

Capture your thoughts in a story.



SCHEDULE

COMMUNITY ENGAGEMENT			
March-May 2016	DESIGN DEVELOPMENT		
	May-August 2016	DOCUMENTATION & BIDDING	
		Aug Dec. 2016	CONSTRUCTION
			Spring 2017 Start



Next Steps.... 0 GOAL To provide and explore examples where Envisioning Committee to their charge and of what learning environments are we? the Future the framework of the FMP to could look like to support 21st date including the Facilities century learning. Vision, Principles, Standards and the priorities and project scope WORKSHOP WORKSHOP identified for Como High School. 2 ACTIVITIES **ACTIVITIES** Introduction to process and April 21 Introduction to what others conceptual scope are doing 4-6 pm Small Group work on what's How do facilities impact special about Como High learning? School Small Group work 0 0 GOAL GOAL Synthesis What Do Program and adjacency Conceptual Design Validation & Design exploration/validation We Want? Validation ACTIVITIES ACTIVITIES WORKSHOP Report back outcomes of Review of space, program WORKSHOP ٠ Workshop 3 and what's included 4 3 Synthesis: Presentation of Design thinking hands-on **April 28 May 12** conceptual design exercise Small Group discussion Report back and next steps ٠ 4-6 4-6

Report back and next steps

Resources

External: Food for Thought videos examples found on www.pinterest.com/meg0239

Internal: <u>http://www.spps.org/fmp</u>







BEFLECTIONS

Saint Paul

A World of Opportunities



CUNINGHAM G R O U P