Oregon achieves . . . together!

OREGON AT-A-GLANCE SCHOOL PROFILE **Westview High School**

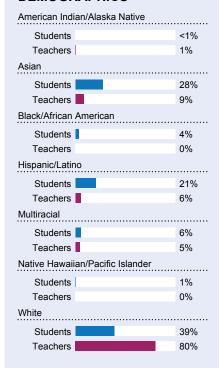
PRINCIPAL: Matthew Pedersen | GRADES: 9-12 | 4200 NW 185th Ave. Portland 97229 | 503-356-3020



Students We Serve



DEMOGRAPHICS



Ever English Learners



57 Spoken

Languages

Students

Required Childhood with Disabilities Vaccinations

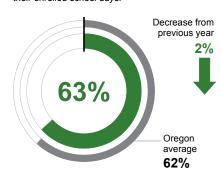
School Website: westview.beaverton.k12.or.us

Free/ Reduced Price Lunch

*<10 students or data unavailable

REGULAR ATTENDERS

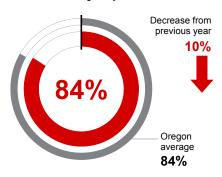
Students who attended more than 90% of their enrolled school days.



Academic Progress

ON-TRACK TO GRADUATE

Students earning one-quarter of graduation credits in their 9th grade year.



Academic Success

School Environment

Median size of classes in core subjects.

Increase from

previous vear

Oregon

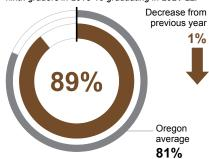
average

22

CLASS SIZE

ON-TIME GRADUATION

Students earning a diploma within four years. Cohort includes students who were first-time ninth graders in 2018-19 graduating in 2021-22.

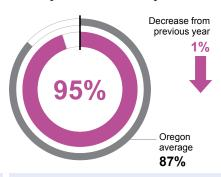


School Goals

Beaverton School District promotes a deep sense of belonging while supporting, challenging and inspiring all students to explore their passions, achieve their goals and graduate ready to thrive in their learning and life after high school. To achieve this mission, the district and its schools will implement strategies and track outcomes in four areas: Student Safety and Well-being, Strong Start in Early Learning, Academic Achievement for All, and Supporting Post-High School Success.

FIVE-YEAR COMPLETION

Students earning a high school diploma or GED within five years. Cohort Includes students who were firsttime ninth graders in 2017-18 finishing in 2021-22.

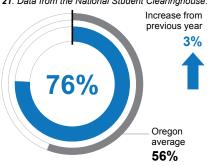


State Goals

The Oregon Department of Education is partnering with school districts and local communities to ensure a 90% ontime, four year graduation rate by 2027. To progress toward this goal, the state will prioritize efforts to improve attendance, provide a well-rounded education, invest in implementing culturally responsive practices, and promote continuous improvement to close opportunity and achievement gaps for historically and currently underserved students.

COLLEGE GOING

Students enrolling in a two or four year college within 16 months of completing high school in 2020-21. Data from the National Student Clearinghouse.



Safe & Welcoming Environment

WE are committed to providing all of our students and families with safe. caring and inclusive learning environments, free from bullying, intimidation, and harassment. We will not tolerate any form of discrimination and we will take swift action to address concerns. We have a Board Policy (AC) on non-discrimination. We will serve all students and families.

Students in grades 9 - 12 reporting:

- Feeling safe, welcomed, and accepted at school: 80%
- At least one adult at school really cares about them: 83%
- Not being bullied at or on the way to or from school: 78%



Our Staff (rounded FTE)

OREGON AT-A-GLANCE SCHOOL PROFILE CONTINUED

Westview High School

2022-23



Teachers



Educational assistants



Counselors/ Psychologists/ Social Workers



Average teacher retention rate over the past three years

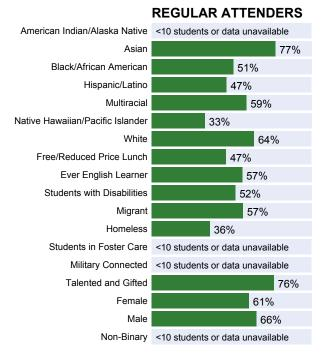


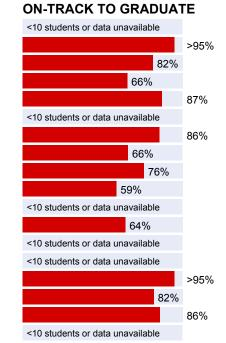
% of licensed teachers with more than 3 years of experience

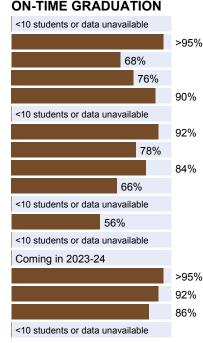


Same principal in the last 3 years

Outcomes







About Our School

ADVANCED COURSEWORK

WORLD LANGUAGE COURSES

Spanish, French, Japanese

HONORS & DUAL -ENROLLMENT COURSES

· 19 Advanced Placement (AP) courses

· Dual credit courses (contact school)

CAREER & TECHNICAL EDUCATION

Career Pathways in:

- · Business and Marketing
- · Digital/Interactive Media
- · Early Childhood Education
- · Hospitality & Tourism
- · Manufacturing
- In 2021-22.

97.7% of CTE Concentrators earned a dipl oma in four years.

EXTRACURRICULAR ACTIVITIES

Students in grades 9-12 reporting participating in at least one extracurricular activity: 70%

See school website for activities available to students.

PARENT & COMMUNITY ENGAGEMENT

Parents, community members, faith partners, businesses and non-profits are all committed to the success of all of our students.

67% of parents report they are valued as active participants in their child's education.

51% of parents report that the school encourages feedback from parents and the community.