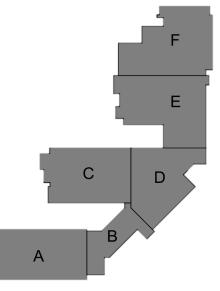


> Completed Work:

- > Continue CMU in Area B, D, F, E and Second Floor Area C.
- > Continue MEP in Area A, C, B, D and installing temporary lights.
- > Grouted Area A hollow core planks.
- > Form ICF in Area C, A and F.
- > Poured concrete at ICF in Area C.
- > Continue to install Storm Drain.
- > Continue to drill and grout geothermal wells.
- > Set Steel in Area D.


Upcoming Work/Look Ahead:

- > Continue to install and pour ICF in Area B, D and F.
- > Continue MEP in Areas A, C, B, F and D.
- > Continue to lay CMU in Area B, D, F, E and Second Floor Area C.
- > Continue to stack ICF in Area C Second Floor and Area F in Gym.
- > Stack ICF in Area B, D, and F.
- > Continue Fire Protection in Area C.
- > Continue to drill and grout geothermal wells (could be loud)
- > Finish setting steel in Area B and D.
- > Finish CMU in Area B and D to hollow core level.
- > Pour topping in Area A on Second Floor.






Area A – Hollow Core Planks Set on 2nd Floor






Area C – 1st Floor MEP Rough in Above Ceiling Continues






Area D – Media Center Steel Columns Set at Overhang





Area E – Cafeteria Stala Frame Windows Set






Area E – CMU Install at Cafeteria Started





Area F – Continue to Stack ICF Walls at Gym





Mockup –Brick and Stone Install Continues





Site – Geothermal Drilling Continues

