



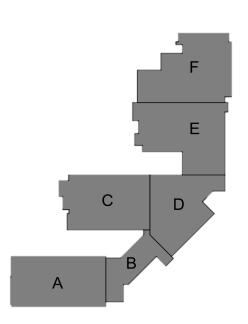


Completed Work:

- > Poured topping in Area C eastside.
- > Continue CMU in Area B and D.
- Continue MEP in Area A,C,B,D and installing temp lights.
- > Set hollow core in Area A and Grouted.
- > Wreck ICF in Area C, B and F.
- Stacking ICF in gym.
- Poured ICF Area B, F and D.
- > Installed stala frames in Area B.
- Continue to install Storm drain.
- > Continue drill and grout geothermal wells.

Upcoming Work/Look Ahead:

- > Continue to install and pour ICF in Area B, D and F.
- > Continue MEP in Areas A,C,B and D.
- > Continue to lay CMU in Area B and D.
- > Continue to stack ICF in Area F in gymnasium.
- > Wreck ICF in Area B, D and F.
- > Prep for second floor slab in Area C.
- > Start Fire protection.
- > Continue to drill and grout geothermal wells (could be loud)
- > Finish setting steel in Area B and D.
- > Finish CMU in area B and D to hollow core level.





Area B – ICF Concrete Pour at Admin Window





Area B – Main Entrance Window Frame Install






Area C – Before Pour of First Area of Topping Slab on 2nd Floor






Area C – Poured First Area of Topping Slab on 2nd Floor





Area D – Media Center CMU






Area E – Wood bucks Installed at Cafeteria





Area F – Above Ceiling Roughins Continue





Area F – ICF Stacking Continues at Gym

