OREGON AT-A-GLANCE SPECIAL EDUCATION PROFILE Lebanon Community SD 9

SUPERINTENDENT: Bo Yates | 485 S 5th St, Lebanon 97355 | 541-451-8511 DIRECTOR OF SPECIAL EDUCATION: Steve Woodcock | 541-259-8930



Students We Serve



675

Total Students in the Special Education Child Count

REGULAR CLASS

B5A. Students placed inside regular class 80% or more of day.



85.63%

Students

Oregon target - 76.00% or more

SEPARATE CLASS

B5B. Students placed inside regular class less than 40% of day.



6.52%

Students

Oregon target - 9.00% or less

SEPARATE SETTINGS

B5C. Students served in separate public or private schools, residential placements, or homebound/hospital settings.



0.30%

Students

Oregon target - 1.70% or less

Eligibility Timeline

B11. SPECIAL EDUCATION ELIGIBILITY

Students with parental consent to evaluate who were evaluated and had eligibility determined within 60 school days.

Improving Services

B8. PARENT SURVEY RESULTS

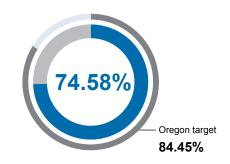
Parents who report schools facilitated parent involvement as means of improving services and results.

Transition

B13. SECONDARY TRANSITION

IEPs in effect when a student turns 16 that include post-secondary goals, transition services, and district evidence of IEP team meeting.







Information Provided by District/Program

*Information was not submitted for this section.

Oregon achieves . . . together!

Equity and Disproportionality

DISTRICT IDENTIFICATION

Target: No Significant Discrepancy or Disproportionate Representation

Suspension/expulsion

B4A. Significant discrepancy in rate of suspension/expulsion for more than 10 days



NO SIGNIFICANT DISCREPANCY **FOUND**

B4B. Significant discrepancy, by race or ethnicity, for more than 10 days; and, policies, procedures, or practices contributed and do not comply with requirements relating to IEP development and implementation.



NO **SIGNIFICANT** DISCREPANCY **FOUND**

Students Receiving Special **Education Services**

B9. Disproportionate representation of racial/ethnic groups in special education resulting from inappropriate identification



NO DISPROPORTIONATE REPRESENTATION **FOUND**

B10. Disproportionate representation of racial/ethnic groups in specific disability categories resulting from inappropriate identification



NO DISPROPORTIONATE REPRESENTATION **FOUND**

OREGON AT-A-GLANCE SPECIAL EDUCATION PROFILE **Lebanon Community SD 9**

SUPERINTENDENT: Bo Yates | 485 S 5th St, Lebanon 97355 | 541-451-8511 DIRECTOR OF SPECIAL EDUCATION: Steve Woodcock | 541-259-8930

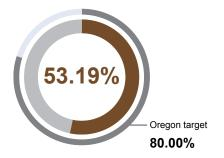
Academic Success

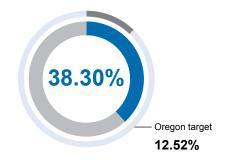
B1. GRADUATION RATE

Students with IEPs earning a regular or modified diploma

B2. DROPOUT RATE

Students with IEPs who drop out.





Outcomes

B14A. HIGHER ED

Students with an IEP who enrolled in higher education within one year of leaving high school.

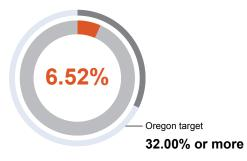
B14B. HIGHER ED/EMPLOYED

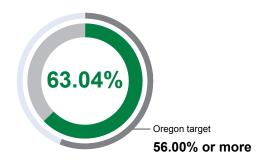
Students with an IEP who enrolled in higher education or were competitively employed within one year of leaving hiah school.

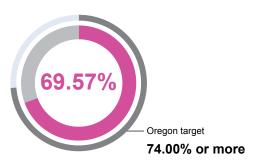
B14C. HIGHER ED/TRAINING/EMPLOYED

Students with an IEP who enrolled in higher education, enrolled in post secondary education/training or were competitively employed or had other employment within one year of leaving high school.

2021-22







Individualized Education Program (IEP)

A written statement for a child with a disability that is developed, reviewed, and revised by an IEP Team.

Special Education (SE)

Special education means specially designed instruction, at no cost to the parents, to meet the unique needs of a child with a disability.

District website: www.lebanon.k12.or.us



OREGON AT-A-GLANCE SPECIAL EDUCATION PROFILE Lebanon Community SD 9

2021-22

SUPERINTENDENT: Bo Yates | 485 S 5th St, Lebanon 97355 | 541-451-8511 DIRECTOR OF SPECIAL EDUCATION: Steve Woodcock | 541-259-8930

Academic Achievement



- Participation Rates for Students with IEPs
- Oregon target

B3B: Regular Assessment

- Proficiency Rates for Students with IEPs
 Meeting or Exceeding Grade Level
 Academic Achievement Standards
- Oregon target

B3C: Alternate Assessment

- Proficiency Rates for Students with IEPs
 Meeting or Exceeding Alternate Academic
 Achievement Standards
- Oregon target

B3D: Gap in Proficiency

- Gap in Proficiency for Students with IEPs and All Students Against Grade Level Academic Achievement Standards (Goal is to be less than or equal to Oregon target)
- Oregon target

