

2023-2024 Budget Preview

January 12, 2023 - Board of Education Meeting

Guiding Questions

How will Croton-Harmon Schools develop into a future-driven school system?

How will we create opportunities for thoughtful risk taking by students and educators in the pursuit of joy, interest, and passion in our schools?

How will we promote meaningful connection and engagement with all members of our school community and nurture a supportive environment that actively works through an equity lens?

How will we identify and implement effective approaches to ensure connection and engagement with our school district's families whose first or primary language is other than English?

Strategic Goals

PURSUIT OF PASSION AND EXPLORATION

Empower ourselves and each other to pursue purposeful, courageous exploration of our interests and passions to enhance learning, personal fulfillment, and community connections.

REIMAGINE LEARNING

Reimagine the learning experience by identifying and dismantling existing institutional and structural barriers in order to promote curiosity, growth, and innovation.

CULTURE OF WELLBEING

To create a culture that fosters the emotional, intellectual, and social well-being of every member of our school district's learning community.

Budget Development Timeline

September November January May March Budget Hearing Initial Budget Presentation Develop preliminary Meet with budget builders & Submit allowable tax levy to OSC Budget Vote: May 16, 2023 Governor's executive budget (tent) distribute budget worksheets assumptions & forecasts Budget 101-Budget Development Budget Presentations & Bus Props ¶ 6am-9pm @ C-H High School April October December **February** Budget work-session & presentation Governor's budget-state aid secured Preliminary budget discussion Begin budget development process NYSTRS FCR rate is released. (historical analysis & forecasting) BOE budget adoption & PTRC submission Spending moratorium



Budget Priorities

- Keep Our Students At The Center Of Our Decision-Making
- Preserve The Integrity Of Our Educational Programs
- Ensure Fiscal Responsibility & Accountability to Our Residents
- Maintain Compliance with the Allowable Tax Levy
- Support The Goals Of The Board Of Education
- Align Budget With Guiding Questions & Strategic Plan
- Provide High Quality Professional Learning for All Staff
- Preserve and Enhance our Learning Spaces and Campus
- Fulfill All Contractual Obligations
- Comply With New & Existing Mandates



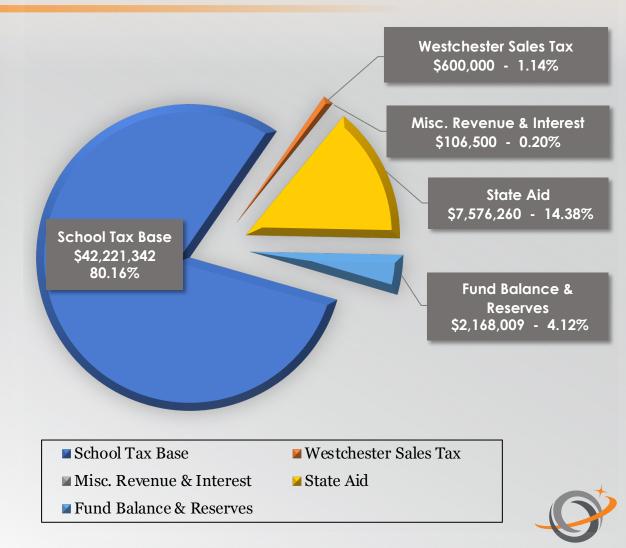


Revenue Assumptions

Revenue Analysis 2022-2023 (Prior Year)

> STATE AID

- > Foundation Aid Full Phase-in & Additional Increase
- > Building & Transportation Aid Anticipated Increases
- > INCREASES TO INTEREST INCOME
- > MISCELLANEOUS REVENUE
 - Westchester County Sales Tax & Other Revenue to Remain Stable
- > TAX LEVY
 - Allowable Growth Levy Factor Projected at 2%
 - Tax Based Growth Factor 1.0039 (up from 1.0025)
 - > No PILOT impacts in 2023-2024



Allowable Levy Growth Factor (AGF)

- ALGF is the lesser of 1.02 or the Inflation Factor (maximum growth of 2%).
- Inflation is based upon 12-month unadjusted CPI-U.
- 2023 expected January 13th

Office of the New York State Comptroller

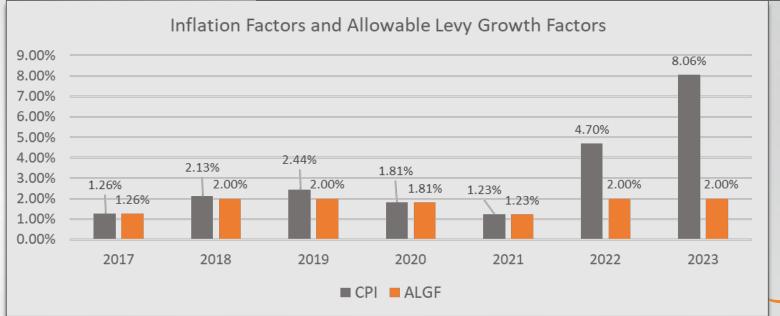
Thomas P. DiNapoli • State Comptroller

Property Tax Cap

Inflation and Allowable Levy Growth Factors

December 2022

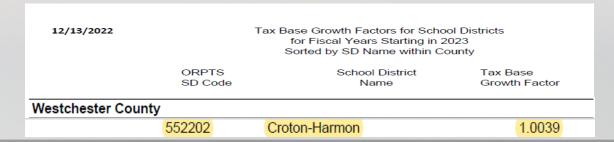
Fiscal Year	Fiscal Years Beginning							
	2020		2021		2022		2023	
	Inflation Factor	Allowable Levy Growth Factor	Inflation Factor	Allowable Levy Growth Factor	Inflation Factor	Allowable Levy Growth Factor	Inflation Factor	Allowable Levy Growth Factor
Jan 1 - Dec 31	2.07%	1.0200	1.56%	1.0156	2.30%	1.0200	7.17%	1.0200
Mar 1- Feb 28	1.90%	1.0190	1.46%	1.0146	3.00%	1.0200	7.69%	1.0200
Apr 1 - Mar 31	1.85%	1.0185	1.43%	1.0143	3.33%	1.0200	7.92%	1.0200
Jun 1 - May 31	1.78%	1.0178	1.31%	1.0131	4.23%	1.0200	8.06%	1.02
Jul 1 - Jun 30	1.81%	1.0181	1.23%	1.0123	4.70%	1.0200	Coming January 2023	
Aug 1 - Jul 31	1.89%	1.0189	1.14%	1.0114	5.21%	1.0200		
Sep 1 - Aug 31	1.96%	1.0196	1.09%	1.0109	5.72%	1.0200		
Oct 1 - Sep 30	1.93%	1.0193	1.18%	1.0118	6.22%	1.0200		

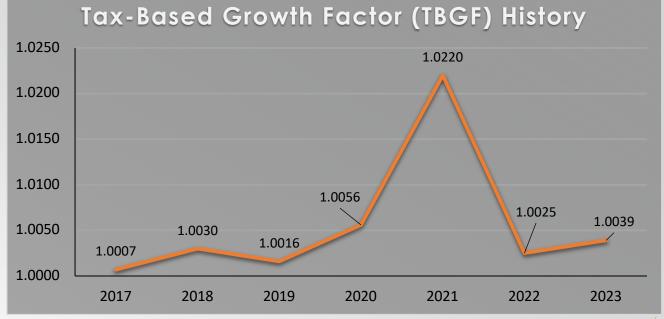




Tax-Based Growth Factor (TBGF)

- TBGF measures the quantity change in assessments impacted by new construction, growth, new equipment and improvements made to taxable properties
- This number can change prior to the March 1st filing of Tax Levy







Expenditure Assumptions

- > Salaries
 - Contract obligations for all bargaining units are being projected with the exception of our Transportation Unit
 - Staffing will be informed by enrollment and programming goals
- ➤ Health insurance increases 5.5%
- ➤ Employer Pension Rates & Payroll taxes on 2023-24 Salaries
 - > TRS Rates projected at 9.5% 10% (previously 10.29%)
 - > ERS Rates published at 13.1% (previously 11.6%)
 - > FICA FICA Wages to \$160,200 (previously \$147,000)





Expenditure Assumptions

- > Special Education placements will minimally remain stable
- > BOCES administration, capital & services costs increases (2%)
- ➤ Utility Costs 20 25% Initial Increase
- Debt Service projections to incorporate Future Facilities
 Project (no impact to "local share")
- > Technology Increases to maintain 1:1 device program
- > Maintain all Athletics & Co-curricular programs





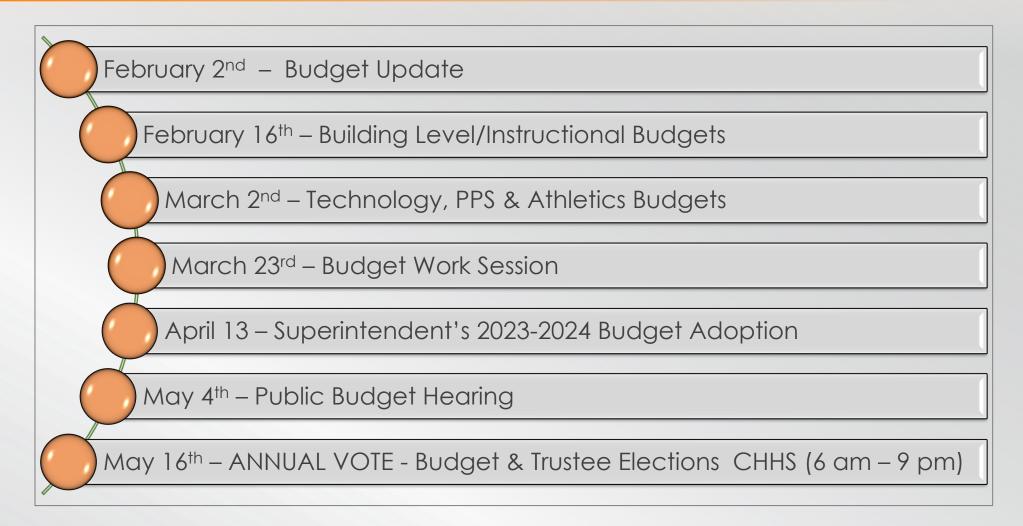
Next Steps

- ➤ Analyze upcoming State Aid Projections
- > Review and update enrollment projections
- > Assess staffing plans & potential retirements
- Project & implement salaries for negotiated contracts
- > Incorporate instructional initiatives & priorities
- Prioritize school building and department budget requests
- > Determine transportation vehicle replacement needs
- Assess current-year performance
- > Monitor Inflation Factors
- Prepare Fund Balance projections
- Continually reassess expenditure projections and performance





Upcoming Dates







Connect with Croton UFSD Online

Visit our website

https://www.chufsd.org





BUDGET QUESTIONS?

Budget.Questions@chufsd.org



FACEBOOK

https://www.facebook.com/crotonschools



INSTAGRAM

https://www.instagram.com/crotonschools



