Educational Effectiveness SurveyTM



9 Characteristics of High Performing Schools

South Whidbey Elementary-South Campus

South Whidbey School District

2021 N=149

2022 N=155 **2023** N=100

Student Edition v4.1





The Center for Educational Effectiveness (CEE) is a service, consulting, and research organization dedicated to the mission of partnering with K-12 schools to improve student learning.

NOTICE

The Center for Educational Effectiveness, Inc. (CEE) makes substantial effort to ensure the accurate scoring, analysis, and reporting of the results of the Educational Effectiveness Survey. However, CEE makes no warranty of any kind with regard to this material, including, but not limited to, the implied warranties of merchantability and fitness for a particular purpose. CEE shall not be liable for errors contained herein or for incidental or consequential damages in connection with the furnishing, performance, or use of this material.

No part of these materials may be copied, reproduced, republished, posted, modified, edited, transmitted, distributed, or used to create derivative works in any form or by any means without the prior written consent of Center for Educational Effectiveness, Inc. These materials are copyright protected under U.S. and international copyright laws and treaties. Violation of these laws will lead to prosecution.

Trademark notice: Center for Educational EffectivenessTM and affiliated logo, Better Data. Better Decisions. Better Schools.TM and affiliated logo, Educational Effectiveness SurveyTM, EES-Leadership 360^{TM} are all trademarks of Center for Educational Effectiveness, Inc. All other trademarks cited here are the property of their respective owners.

Published by:

Center for Educational Effectiveness, Inc.

© 2003-2022 Center for Educational Effectiveness, Inc. All Rights Reserved.

Printed in the U.S.A.

Contact Information:

Phone: 425-283-0384 info@effectiveness.org www.effectiveness.org



Introduction

Educational Effectiveness Survey, Student SEL Edition

While there is no single solution for all schools, research on effective schools identified common characteristics of high-performing schools known as the 9 Characteristics. Successful schools engaged in improvement activities focus on these characteristics of "organizational and educator capacity" to create and improve the system(s) that ultimately drive performance outcomes. Understanding the perceptions of your student population is essential to inform changes for improvement.

Student voice is an integral part of compiling an accurate view of these school improvement constructs. In both stand-alone reporting and through common questions between staff, students, and families, the EES Student survey brings this voice to the table. Beyond the value for school staff to learn from student perspectives, CEE can make the EES Student data available to student leadership through the interactive tools. This allows students to take ownership of the school culture, efforts to improve this culture, and the ability to monitor growth over time.

Demographics

Gender

Female | 49 (49.0%)

Male | 48 (48.0%)

Other | 3 (3.0%)

Grade

6th Grade | 51 (51.0%)

5th Grade | 47 (47.0%)

9th Grade | 1 (1.0%)

12th Grade | 1 (1.0%)

English at Home

Always | 81 (81.0%)

Most of the time | 18 (18.0%)

Rarely or never | 1 (1.0%)

Ethnicity

White | 65 (76.5%)

Am Indian/ AK Native | 9 (10.6%)

Two or more races | 5 (5.9%)

Asian | 3 (3.5%)

Hisp/Lat of any race | 2 (2.4%)

Blk / Afr American | 1 (1.2%)

Services

Highly Capable | 9 (39.1%)

Section 504 Plan | 7 (30.4%)

Special Education | 6 (26.1%)

EL (English Learner) | 2 (8.7%)

Activities

Three or more times a week | 31 (31.0%)

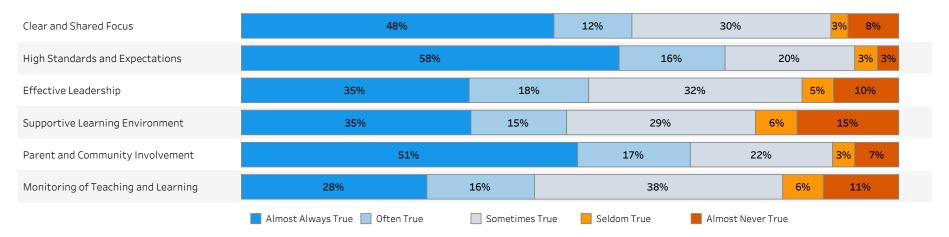
Once or twice a week | 29 (29.0%)

A few times a year | 19 (19.0%)

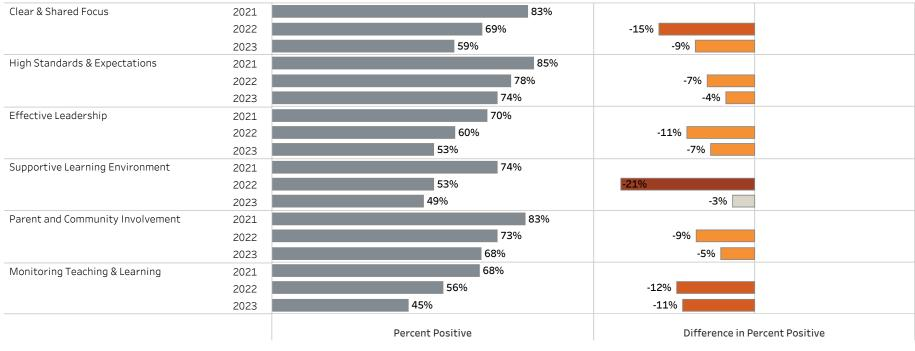
Not at all | 16 (16.0%)

Once or twice a month | 5 (5.0%)

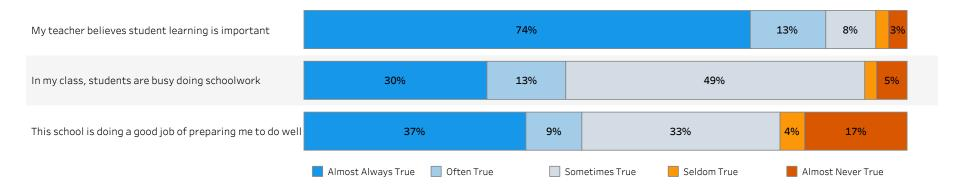
9 Characteristics Summary



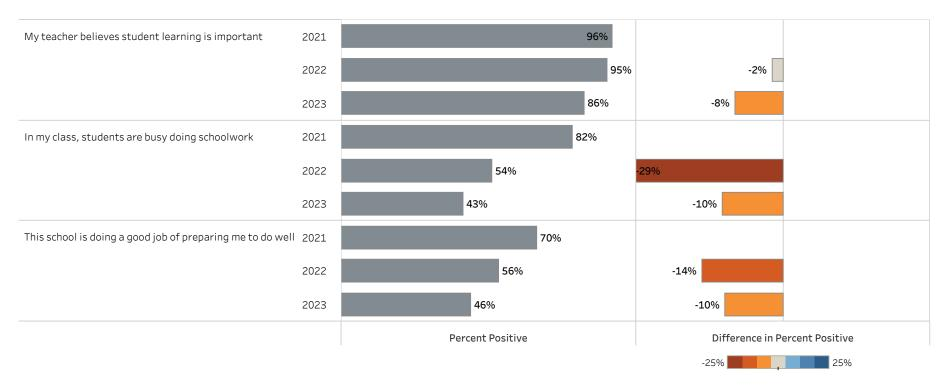
9 Characteristics LONGITUDINAL



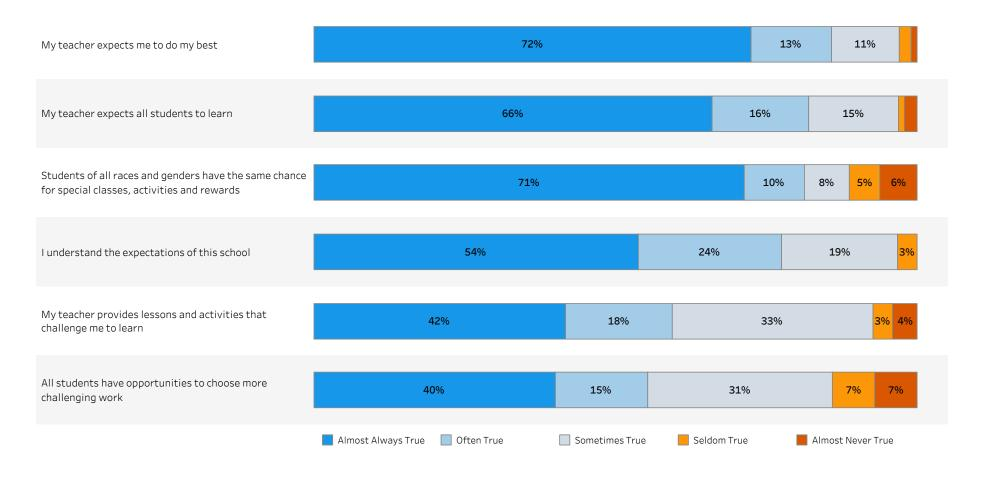
Clear and Shared Focus



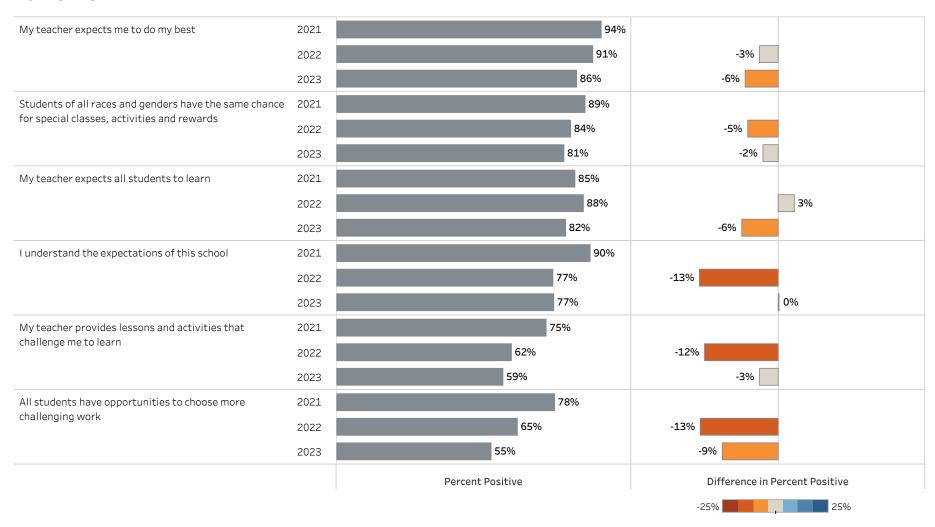
Clear and Shared Focus LONGITUDINAL



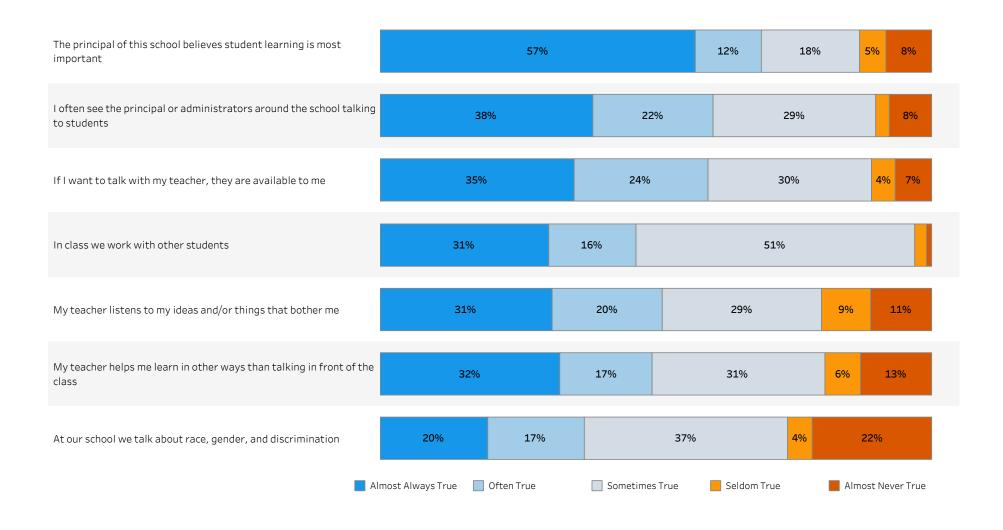
High Standards and Expectations



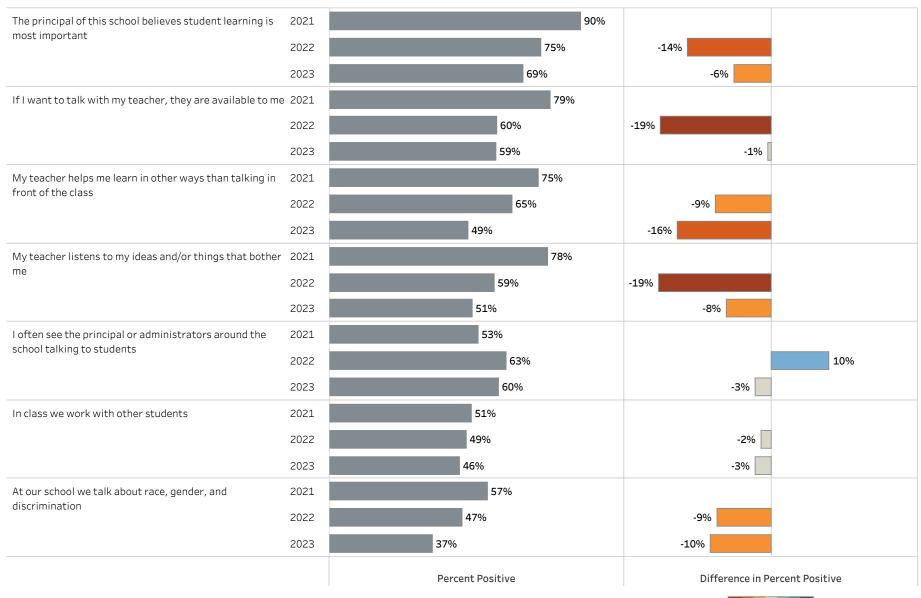
High Standards and Expectations LONGITUDINAL



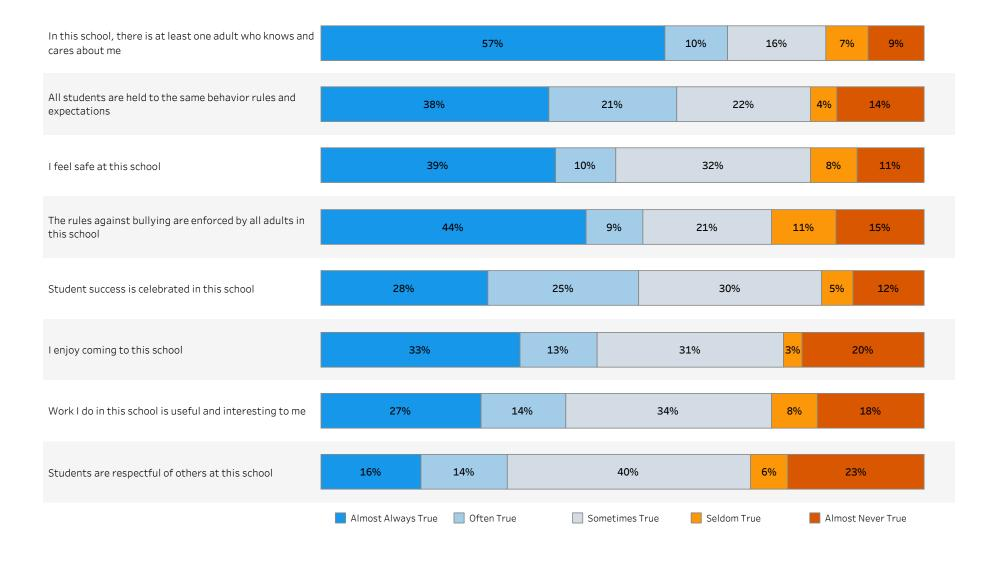
Effective Leadership



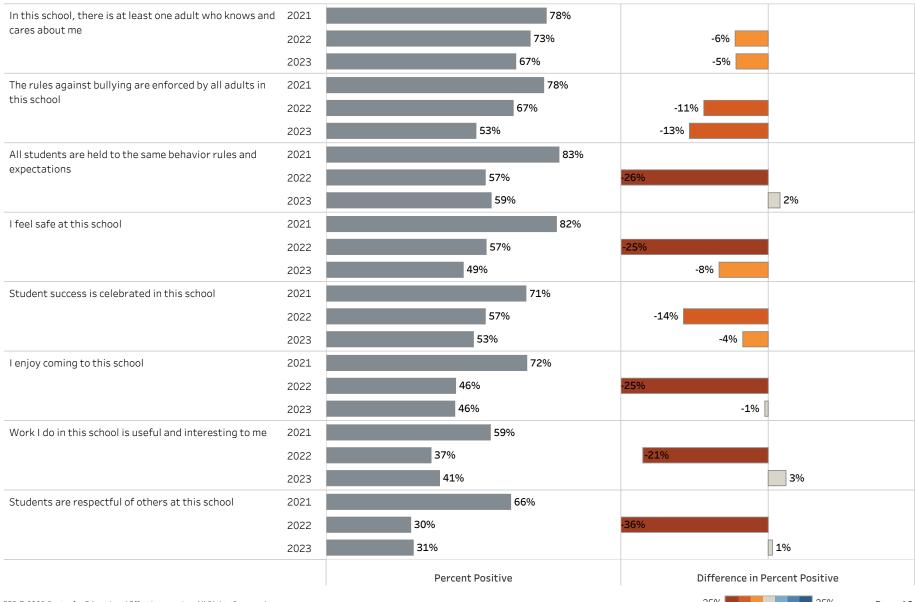
Effective Leadership LONGITUDINAL



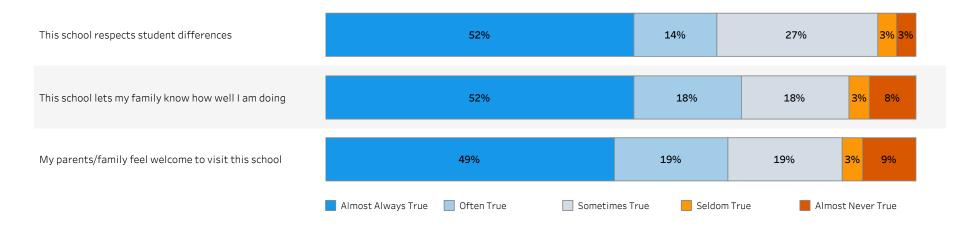
Supportive Learning Environment



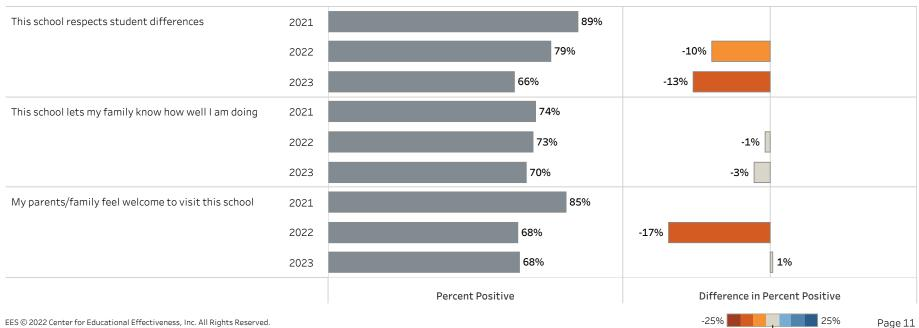
Supportive Learning Environment LONGITUDINAL



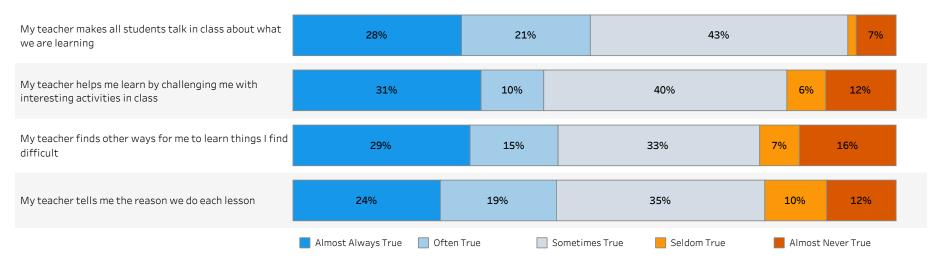
Parent and Community Involvement



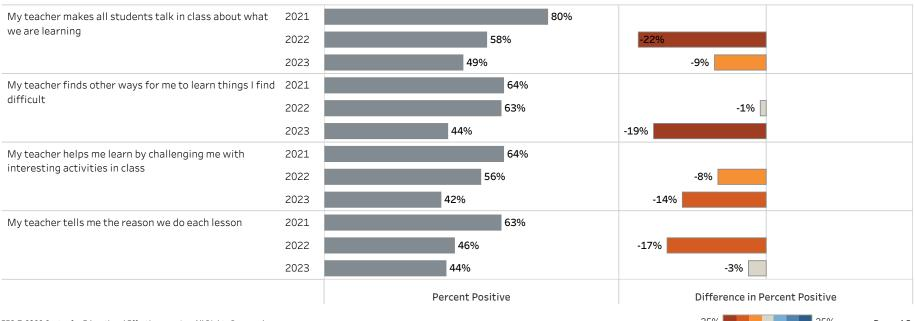
Parent and Community Involvement LONGITUDINAL



Frequent Monitoring of Teaching and Learning

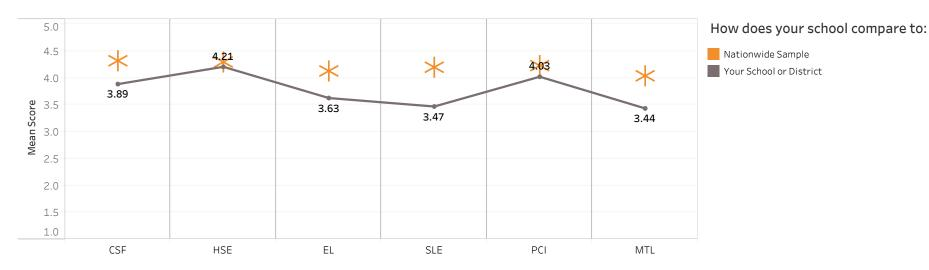


Frequent Monitoring of Teaching and Learning LONGITUDINAL

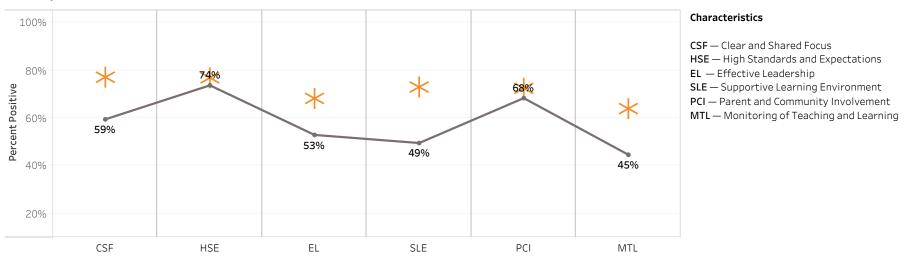


Comparison - 9 Characteristics Mean Scores

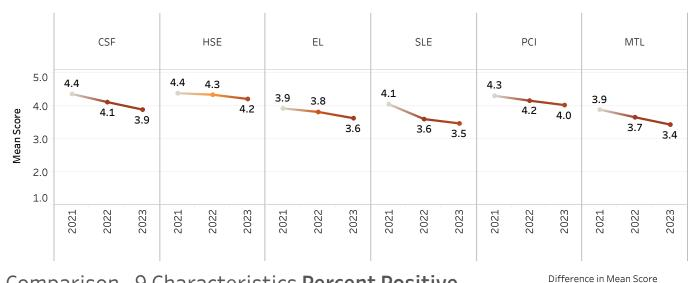
South Whidbey Elementary-South Campus



Comparison - 9 Characteristics Percent Positive

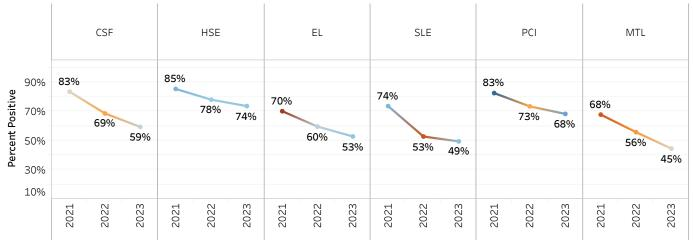


Comparison - 9 Characteristics **Mean Scores** LONGITUDINAL



The color shading of the bar indicates the strength of improvement or the significance of the decline. Celebrate the blue, and investigate the darker orange and red.

Comparison - 9 Characteristics **Percent Positive** LONGITUDINAL



Characteristics

CSF — Clear and Shared Focus

HSE — High Standards and Expectations

EL — Effective Leadership

SLE — Supportive Learning Environment

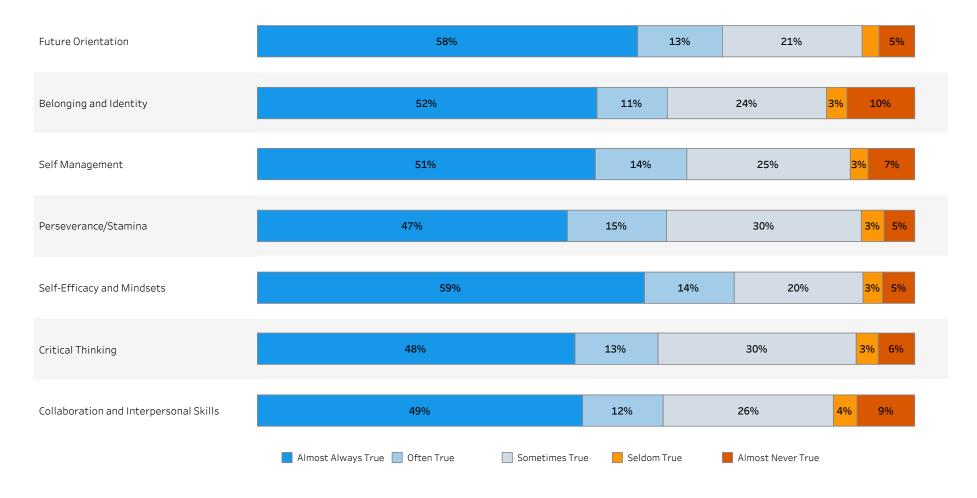
PCI — Parent and Community Involvement

MTL — Monitoring of Teaching and Learning

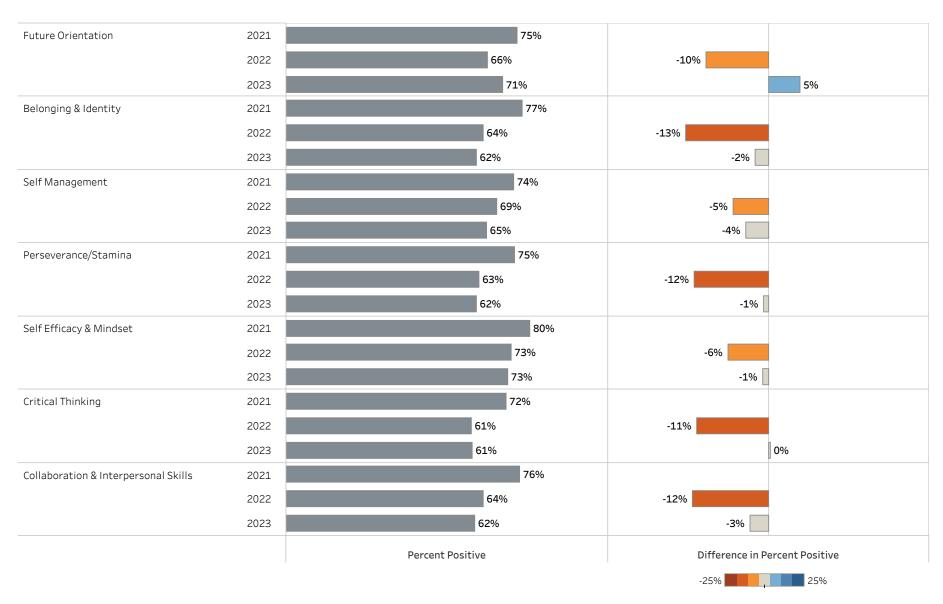
Difference in Percent Positive 15%

-0.15

Social Emotional Learning Summary

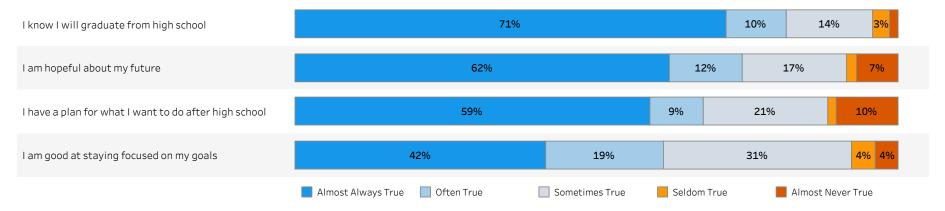


Social Emotional Learning Summary LONGITUDINAL

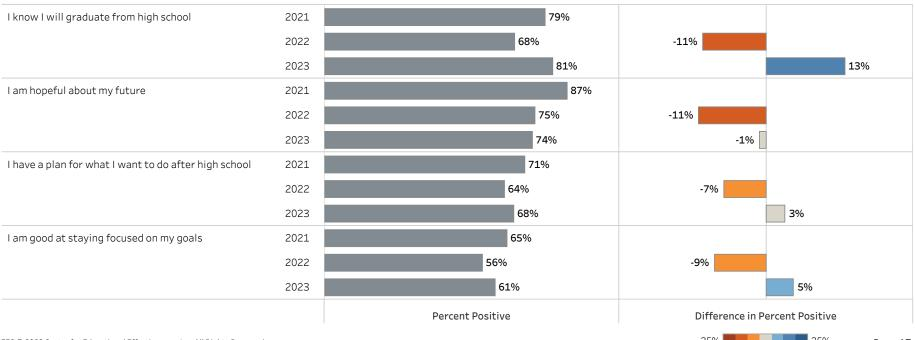


Future Orientation

- Goal management—Setting short- and long-term goals and monitoring progress
- Hope and optimism—Positive beliefs regarding one's future potential, goals and choices

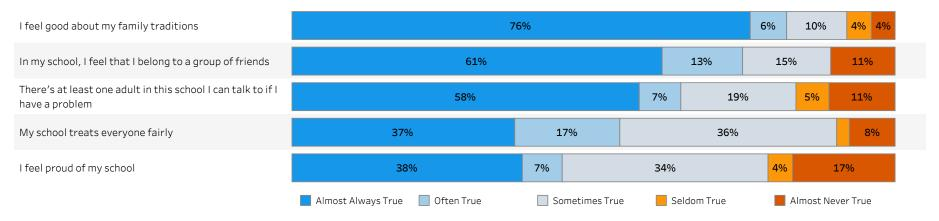


Future Orientation LONGITUDINAL

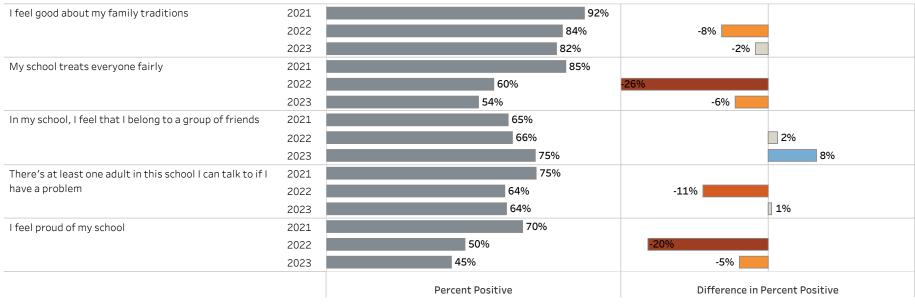


Belonging and Identity

- Sense of belonging—Perception of acceptance and support in a learning community
- Relationship building—Establishing and maintaining positive relationships with adults and peers in school setting
- Personal identity—Understanding and valuing one's own culture and beliefs
- Social capital—Recognizing and using family, school, and community resources; asking for help when needed

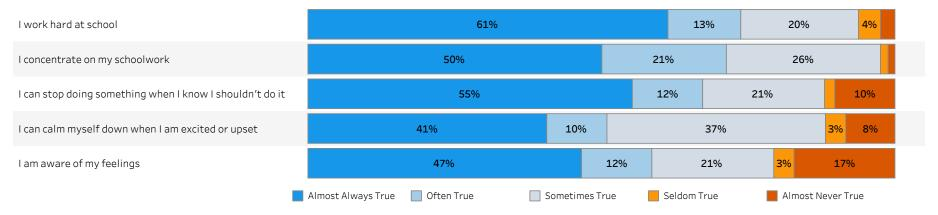


Belonging and Identity LONGITUDINAL

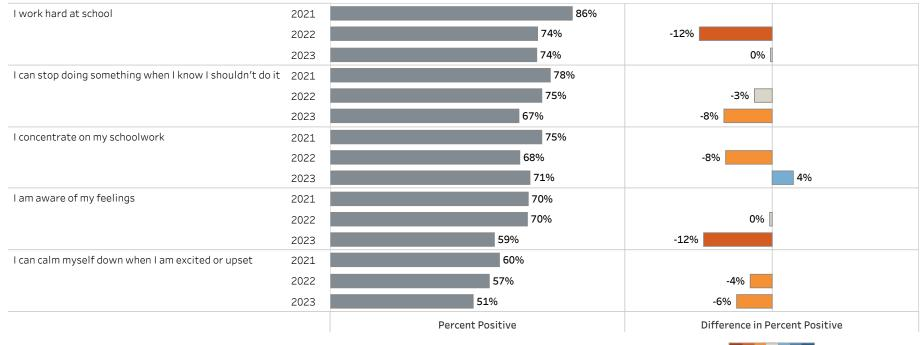


Self Management

- Emotional regulation—Assessing and regulating one's feelings and emotions
- Self-discipline—Ability to focus on a task in spite of distractions

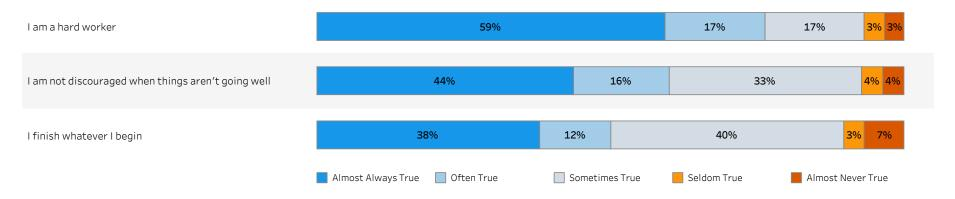


Self Management LONGITUDINAL

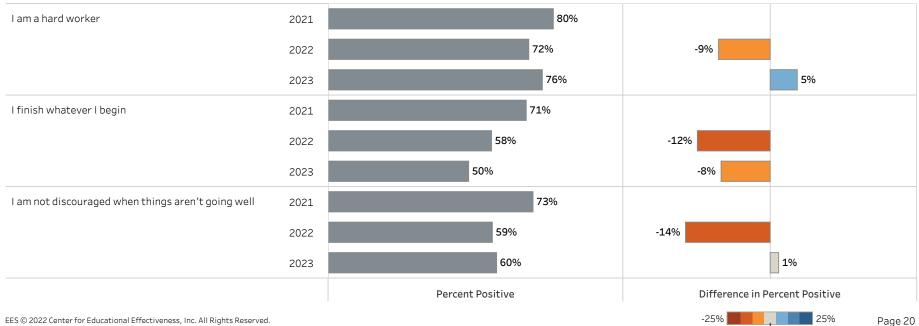


Perseverance/Stamina

- Perseverance—Tendency to persist in spite of obstacles or setbacks
- Goal orientation—Commitment to the achievement of goals over time

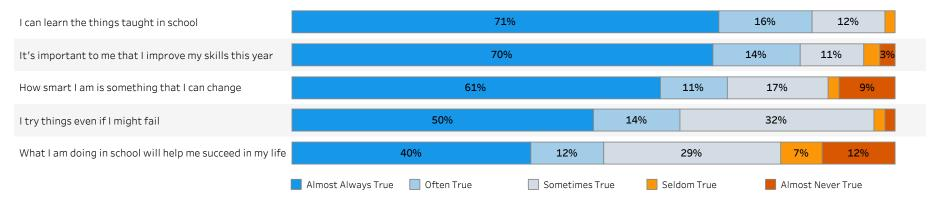


Perseverance/Stamina LONGITUDINAL

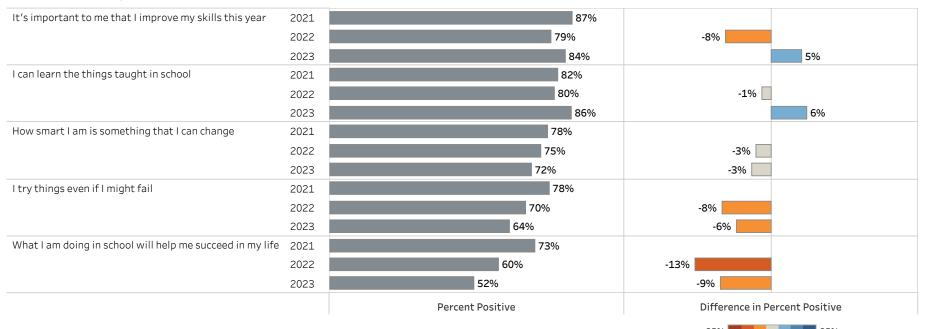


Self-Efficacy and Mindsets

- Self-Efficacy—Belief in one's own capabilities and capacity to learn and succeed
- Growth mindset—Belief that intelligence and ability can increase through effort
- Mastery orientation—Enjoyment of learning and desire to master new skills; willingness to try new things
- Relevance—Belief that work done in school is related to personal aspirations

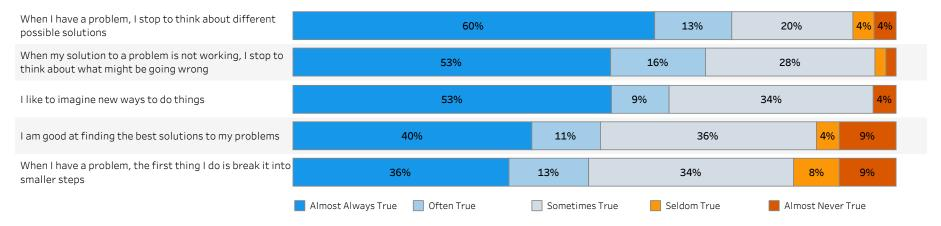


Self-Efficacy and Mindsets LONGITUDINAL

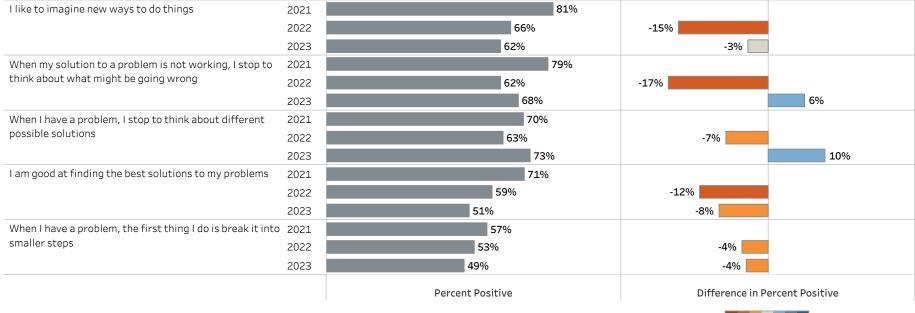


Critical Thinking

- Metacognition—Ability to reflect on one's assumptions and thinking for the purposes of deeper understanding and self-evaluation.
- Problem solving—Generating and selecting from alternatives based on desired outcomes
- Analytical thinking—Separating problems or issues into their component parts

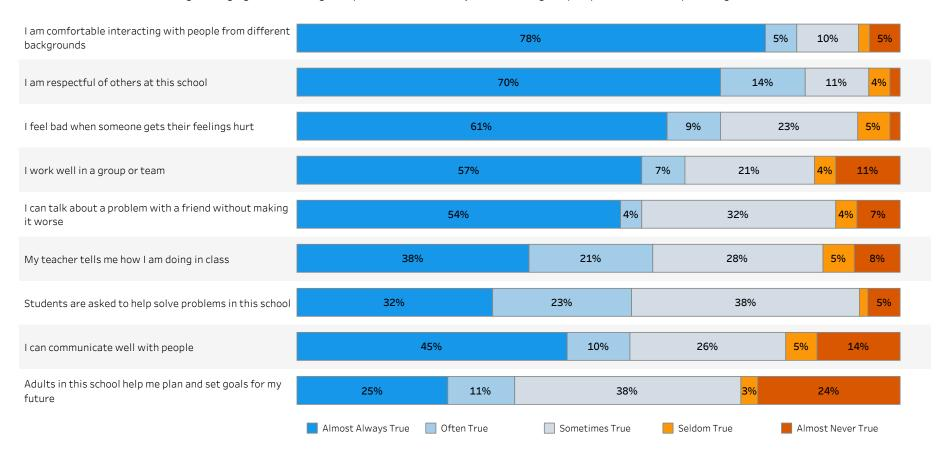


Critical Thinking LONGITUDINAL

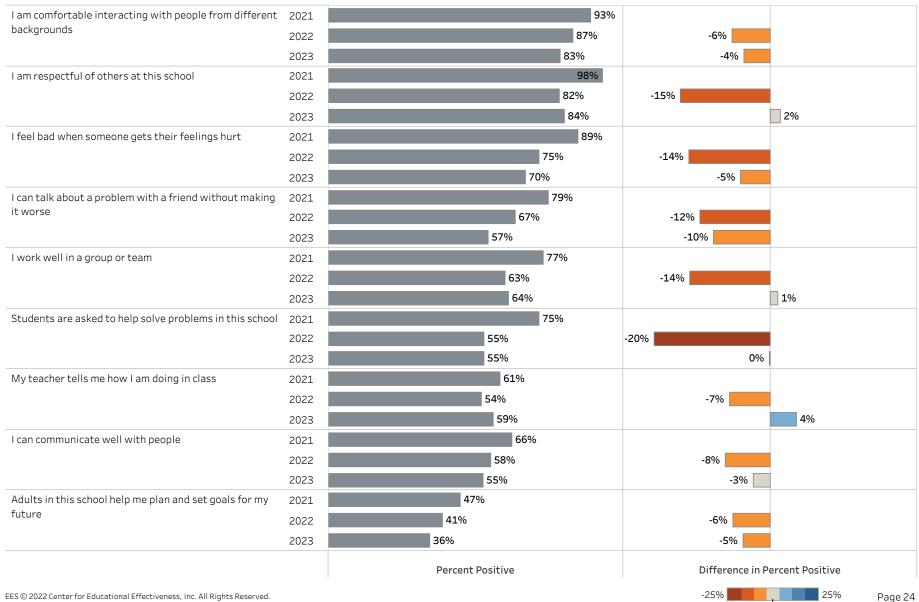


Collaboration and Interpersonal Skills

- Collaboration—Negotiating and compromising when working in groups or pairs
- Communication—Communicating effectively for a variety of purposes and audiences
- Cultural competence—Ability to work effectively with people from different backgrounds; appreciation of diversity
- Conflict resolution—Preventing, managing, and resolving interpersonal conflict Compassion: Taking the perspective of and empathizing with others

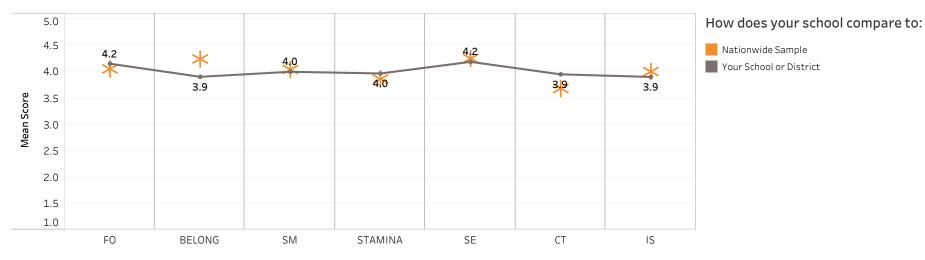


Collaboration and Interpersonal Skills LONGITUDINAL

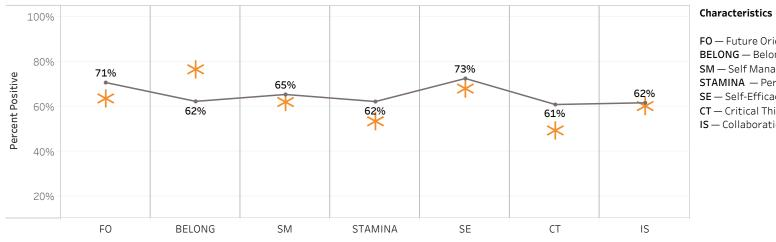


Comparison - Social Emotional Learning

Mean Scores



Comparison - Social Emotional Learning Percent Positive



FO — Future Orientation

BELONG — Belonging and Identity

SM — Self Management

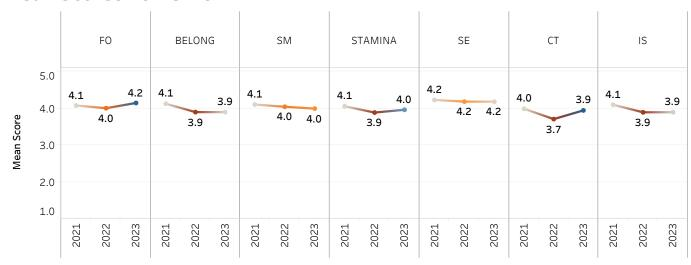
STAMINA — Perseverance/Stamina

SE — Self-Efficacy and Mindsets

CT — Critical Thinking

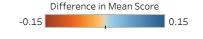
IS — Collaboration and Interpersonal Skills

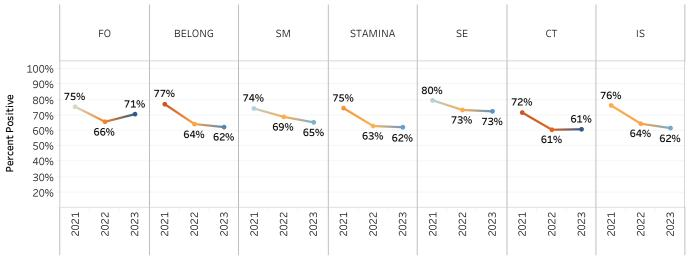
Comparison - Social Emotional Learning Mean Scores LONGITUDINAL



The color shading of the bar indicates the strength of improvement or the significance of the decline. Celebrate the blue, and investigate the darker orange and red.

Comparison - Social Emotional Learning Percent Positive LONGITUDINAL





Characteristics

FO — Future Orientation

 ${\bf BELONG}-{\bf Belonging}\ {\bf and}\ {\bf Identity}$

SM — Self Management

STAMINA — Perseverance/Stamina

SE — Self-Efficacy and Mindsets

CT — Critical Thinking

IS — Collaboration and Interpersonal Skills

Difference in Percent Positive
-15% _______15%