


EXPLORING FCS FINANCIALS 2023 & BEYOND

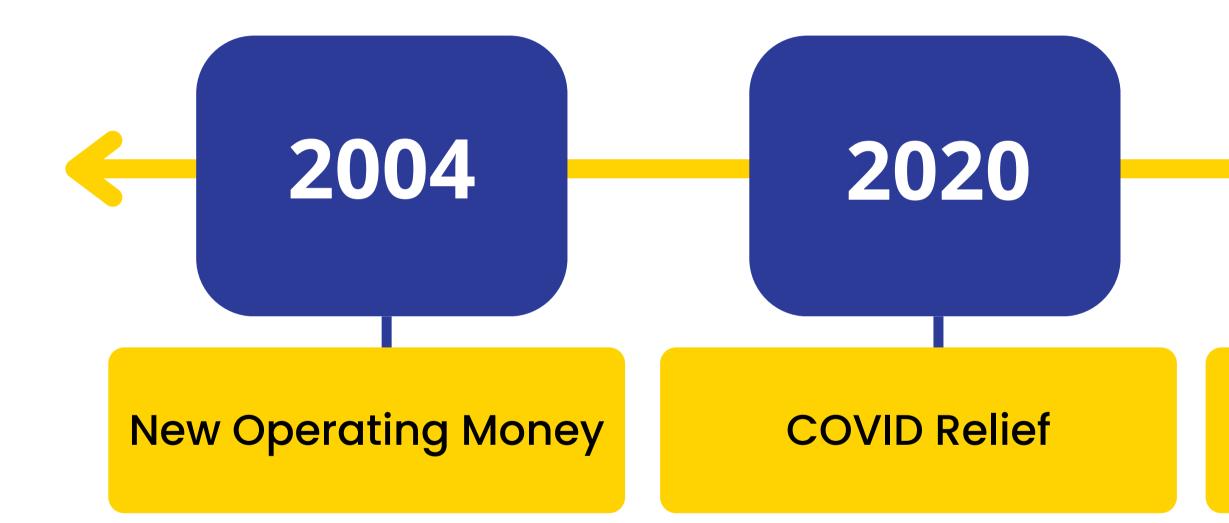


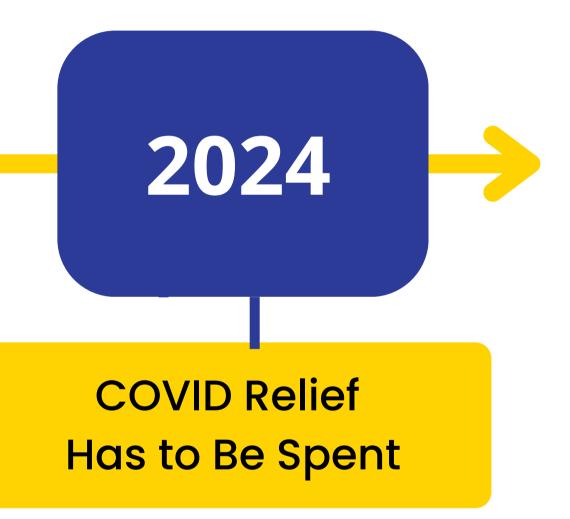






WHERE ARE WE?





WHERE ARE WE?



	Actual	FORECASTED	FORECASTED	FORECASTED	FORECASTED	FORECASTED
	2021-2022	2022-2023	2023-2024	2024-2025	2025-2026	2026-2027
TOTAL REVENUE	\$59,927,478	\$61,637,282	\$61,946,570	\$62,573,150	\$63,201,221	\$63,835,337
TOTAL EXPENDITURES	\$57,957,664	\$60,580,883	\$63,125,727	\$67,078,646	\$69,909,136	\$72,807,613
TOTAL REVENUES Excess/Shortfall	\$1,969,814	\$1,056,399	-\$1,179,157	-\$4,505,496	-\$6,707,915	-\$8,972,276
Beginning Balance	\$10,579,732	\$12,549,546	\$13,605,944	\$12,426,787	\$7,921,291	\$1,213,377
Ending Balance	\$12,549,546	\$13,605,944	\$12,426,787	\$7,921,291	\$1,213,377	-\$7,758,899






WHAT DO WE NEED?


BOND FUNDS BUILDINGS REVENUE **OPERATING FUNDS** SALARIES-SUPPLIES-UTILITIES **PERMANENT IMPROVEMENT BUSES-TURF FUNDS**

WHAT DO WE NEED?

BOND REVENUE **OPERATING PERMANENT IMPROVEMENT**







ADDRESSING THE LACK OF NEW OPERATING REVENUE SINCE 2004

HIRING SUBSTITUTES THROUGH FCS (

CLOSED TROJAN ACADEMY

CLOSED LINCOLN (





WHAT CAN WE DO?



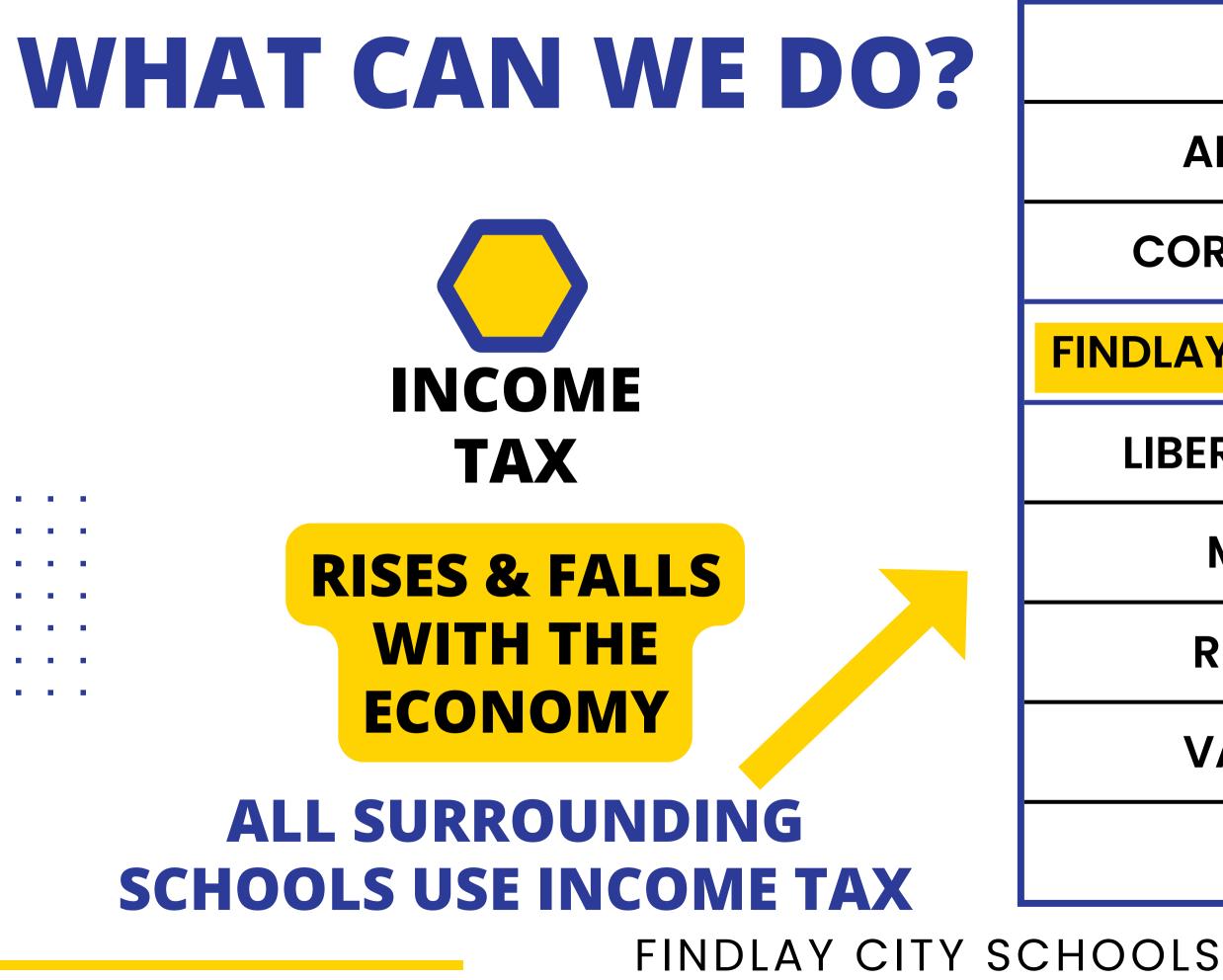


RISES & FALLS WITH THE **ECONOMY**

FINDLAY CITY SCHOOLS



STAYS THE SAME FROM DAY ONE



ADA	1.5%	
ARLINGTON	1.25%	
ORY-RAWSON	1.75%	
LAY CITY SCHOOLS	0%	
BERTY-BENTON	.75%	
McCOMB	1.50%	
RIVERDALE	1%	
VAN BUREN	1%	
VANLUE	1%	



FINDLAY CITY SCHOOLS

Recruitment

Growth

Retainment