

Creekside Elementary School Scorecard

Reading

40th

61%

Achievement Percentile Nat'l Avg = 50th

Percent of Students Meeting Growth Projection Nat'l Avg = 50

MAP Reading Measure, Spring 2023 Grades 1-5

Mathematics

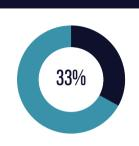
53rd

66%

Achievement Percentile Nat'l Avg = 50th

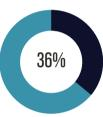
Percent of Students Meeting Growth Projection Nat'l Avg = 50

MAP Math Measure, Spring 2023 Grades 1-5

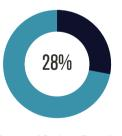


State Assessments

Percent of Students Exceeding Rigorous College Readiness Standards in ELA State Avg = 51% Spring, 2022



Percent of Students Exceeding Rigorous College Readiness Standards in Math State Avg = 38% Spring, 2022



Percent of Students Exceeding Standards in Science State Avg = 50% Spring, 2022, Grade 5

Regular Attendance



Percent of Students Averaging Less Than Two Absences Per Month State Avg = 67% 2021-22

Teacher Avg Yrs Experience

13.1 Years

Avg Years of Classroom Experience State Avg = 13.0

Student-to-Teacher Ratio



10.2 : 1 State Avg = 15.3

Creekside Elementary School

406 W Regina Spokane, WA 99218 509-465-6200 brentwood.mead354.org

/ 2.0 06/2023

2022-23 School Year

295

Student Enrollment

27

Classroom Teachers