

The Parents' Guide to Google Classroom

What is Google Classroom?

Think of Google Classroom (GC) as your child's digital link to learning.

Teachers use GC to share assignments, homework, newsletters, and much more with students!







Click on the <u>Google</u> <u>Chrome</u> browser icon.


If you do not have Google Chrome, go here to download it for your device.

Chrome Download





Type
login.husd.k12.ca
into your web
address bar and
press enter





Type the student's Username and Password into each area and press Sign In.

We are sorry, but you do not have access to Email. Please contact your

Organization Administrator for access.

Sign in with a different account

- Billing terms - Privacy policy - Google Home

©2020 Google Inc.



Students in TK-6 will see this error message as Gmail is blocked for Elementary Students.

Click Google Home to access the account.

NOTE: Secondary students will be directed to Gmail in this step.



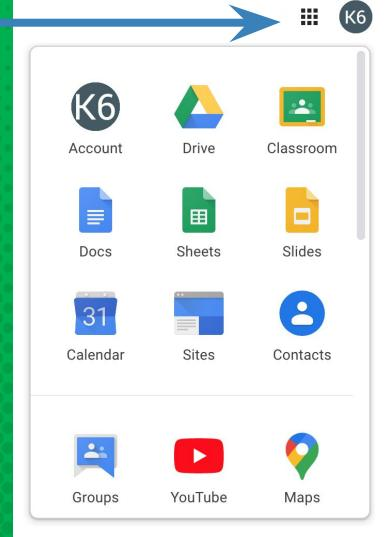
Google Account: K6 Test (100000@husd.k12.ca.us)

NOW YOU'LL SEE

that you are signed in to your Google Apps for Education account!



Click on the 9 squares for the App Switcher (Waffle/Rubik's Cube) icon in the top right hand corner to see the Google Suite of Products!



GOOGLE ICONS TO RECOGNIZE:















CHROME



DRIVE

SLIDES

SHEETS

FORMS

CALENDAR







MAPS



KEEP



CLASSROOM



MEET HANGOUTS







CLOUD



CLOUD SEARCH YOUTUBE





NEWS



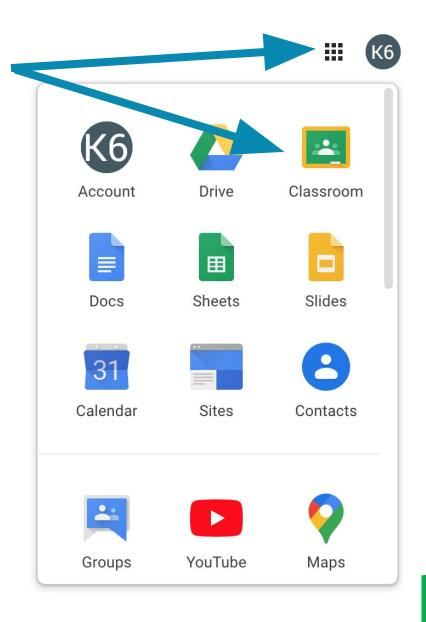
VAULT





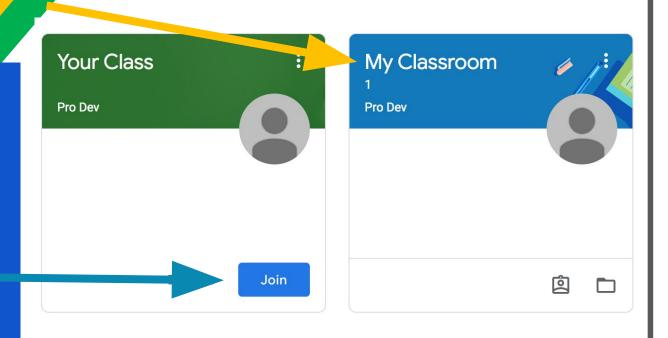


Click on the App Switcher (Waffle) and then the Google Classroom icon.





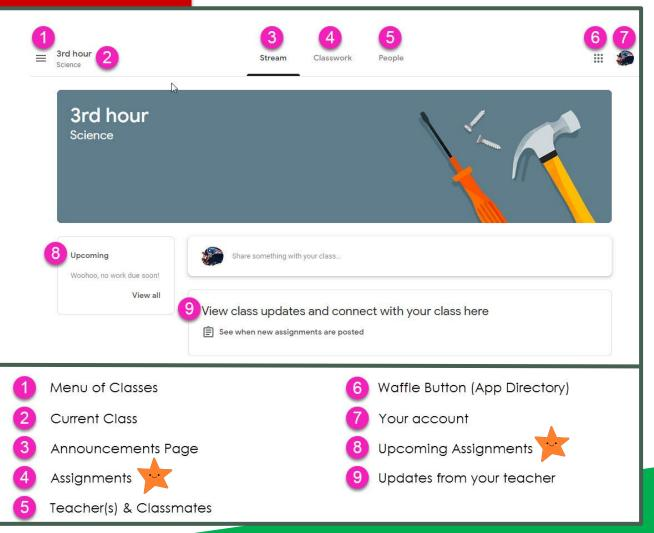
Click on the class you wish to view. Click Join if this is a new classroom that you haven't yet joined.





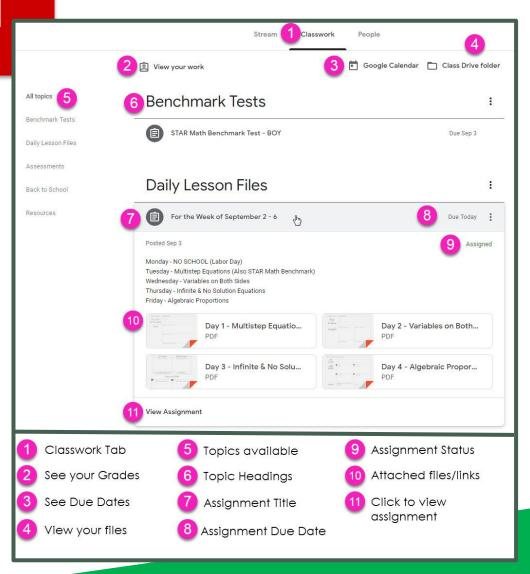


Page tools





Assignment details



ACCESS ANDUHERE



ANDROID



IPHONE



TABLET



DESKTOP



allow you to edit Google assignments from any device that is connected to the internet!



