## 9th Grade Course Selection



**Santa Clara High School** 

Class of 2025

# Expectations for Today's Meeting

Every student needs **all** of this important information.

We need **YOU** to enter your classes for next school year. The more accurate you are, the better your schedule will be.

**Student Expectations:** 

Pay close attention

Camera On

Mic off

**Respond when prompted** 

Please stay on task

#### Who is my Counselor?

<u>Last Name:</u> <u>Counselor:</u>

A-Be Jeanne Mustille

Bh-Cl Amoreena Fidani

Co-G Victoria Aguaristi

H-Lo April Anderson

Lu-Ot Lynn Camacho-Light

Ou-Se & AVID 9 Cindy Menezes

Sf-Z Katy Weeks

#### **Course Selection Agenda**

#### **WHOLE GROUP**

- ☐ Select 6 classes for 9th grade
- Select your desired start time:

```
1st-6th period (7:30 am – 2:08 pm)
OR
```

**2nd-7th period** (8:26 am – 3:04 pm)

Enter Courses & Start Time into Aeries

#### **SMALL GROUP**

Meet with your Counselor & ask questions

## We are so glad you are coming to SCHS!



#### Sample 9th Grade Schedule

1	$\Gamma \sim \alpha$	liah	
<b>L.</b>	Eng	1151	

2. Math

3. Science

4. PE

5. Elective 1

6. Elective 2

**Total** 

10 credits

10 credits

10 credits

10 credits

10 credits

10 credits

60 credits

#### **Aeries Demo Video**

Watch this video for a demonstration of how to enter your courses for next year



## **English**

**Graduation:** 4 years **College Admission:** 4 years

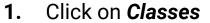
#### **Choose 1 of the following year-long classes:**

- English 9 UC
- English 9 Honors UC
  - Summer homework
  - application required (see English teacher for details)
  - Should have a strong grade in 8th grade English

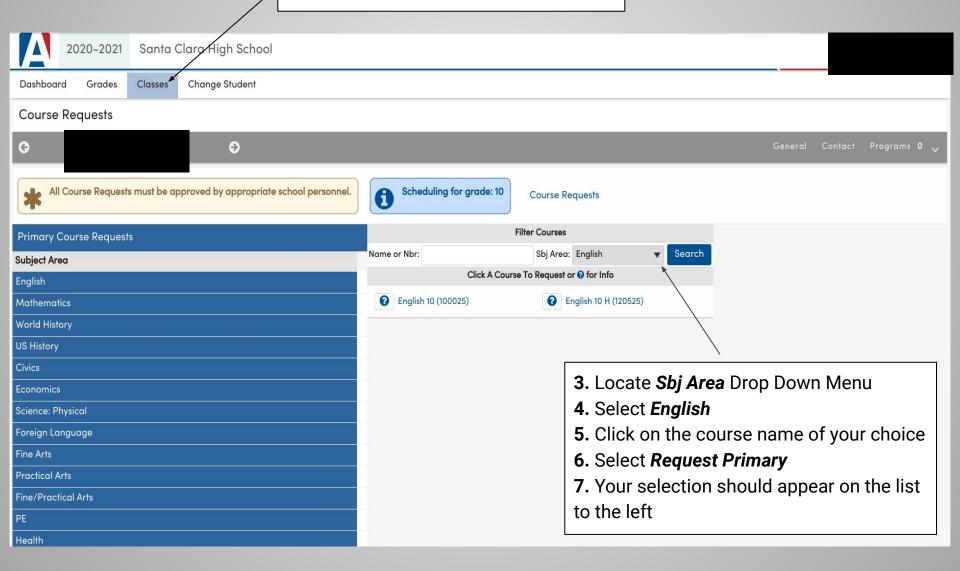
#### **Add An English Class In Aeries**



- 1. Go to "Classes"
- 2. Go to "Course Request Entry" from the drop-down
- 3. Locate the "Subject Area" drop down menu
- 4. Select "English" from the drop down menu
- **5.** Select your course (click the name)
- 6. Select "Request Primary"
- 7. Watch it appear in your course list to the left



2. Go to Course Request Entry



#### **Mathematics**

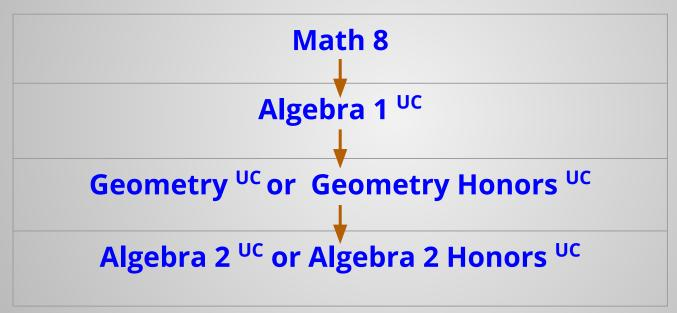


**Graduation:** 2 years

Must pass Alg 1

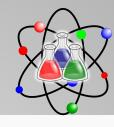
**College Admission:** 3 (req), 4 (rec)

Must pass Alg 2

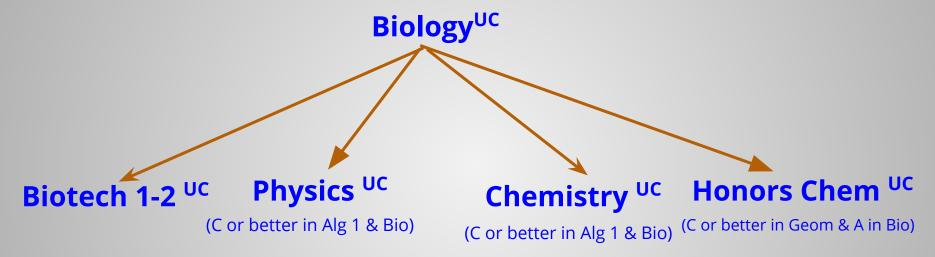


- You need a "C" or better to advance to the next level in math.
- All students in Math 8 will take Algebra 1 in 9th grade
- Students choosing honors math should have an A or high B in current math

## **Science**



**Graduation:** 1 year Life Science **College:** 1 year Life & 1 year Physical 3+ yrs of science rec



All Freshmen will sign up for Biology for 9th grade

### **Physical Education**

25 Credits Required = 2.5 years 22.5 PE Credits 2.5 Health Credits



## All 9th graders take **PE Core 9** for all of freshmen year

### **Electives**

- You get to select two electives in 9th grade (and two alternate electives).
- Many students like to start taking their World Language as one of their 9th grade electives.
- While elective options may seem limited in 9th grade, there will be more available to you as you progress through high school.

Let's explore your options!

## **World Language**



**Graduation:** 1 year **College Admission:** 2 years of same language, 3+ rec

French 1 <sup>UC</sup>	Spanish 1 <sup>UC</sup> Spanish 2 <sup>UC</sup>	
American Sign Language	Spanish for Native	
1 (ASL 1) <sup>uc</sup>	Speakers 1 <sup>UC</sup>	

We have 3 language options at SCHS

## **Fine and Practical Arts**

Must complete 15 credits to graduate

## 10 Practical Art and 5 Fine Art OR 10 Fine Art and 5 Practical Art



## Fine Art vs. Practical Art

#### **FINE ARTS**

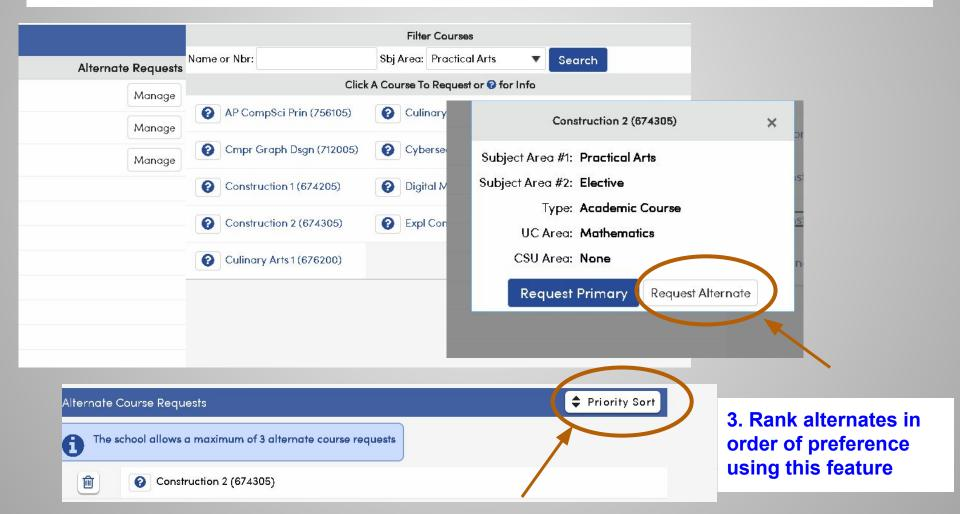
Intro to Art<sup>uc</sup>
Symphonic Band 1<sup>uc</sup>
Symphonic Band 2<sup>uc</sup>
String Orchestra<sup>uc</sup>
Theater 1<sup>uc</sup>
Theater 2<sup>uc</sup>
Concert Choir 1<sup>uc</sup>

#### **PRACTICAL ARTS**

Exploring Computer Science UC Construction 1 Yearbook (application only) Journalism (application only) UC IT Essentials UC Digital Media Cybersecurity

#### **Choosing Alternate Electives**

- 1. You should have 6 classes entered (or 5 classes + 2 semester electives)
- 2. Now, enter in two alternate electives.





Watch our <u>AVID</u> <u>Promotional Video</u>

#### What is AVID?

AVID is a college prep program that will prepare students to apply to a 4-year college after school. Students are encouraged to take rigorous coursework and pass all their classes with a "C" or better, including their AVID class, all 4 years of high school. AVID is a 4-year commitment.

#### Who is AVID for?

AVID is for the average student who is motivated to succeed and has the desire to attend college. You may be the first person in your family to attend college and need extra support with academics/college planning.

#### **How do I apply for AVID?**

- You must <u>apply</u> by April 16 and interviews will begin on April 26
- You will be notified of your acceptance by June 2
- You should add AVID as an alternate elective and we will add it to your schedule if you are accepted

#### **Which Schedule Would You Like?**

At SCHS, students get to choose between two schedule options:

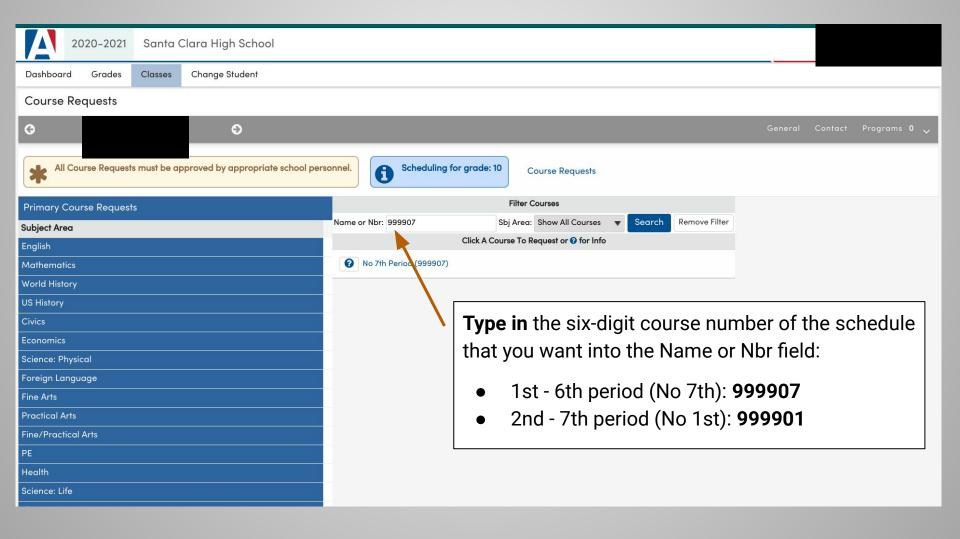
Early start/early dismissal or Late start/late dismissal

Enter the 6-digit **Course Number** for your preferred start time into the *Name or Nbr* field

```
# 999907 (Early Start) for 1<sup>st</sup> – 6<sup>th</sup> (7:30 – 2:10 tentative) (recommended for school athletes)
```

# 999901 (Late Start) for 2<sup>nd</sup> – 7<sup>th</sup> (8:26 – 3:04)

## **Choosing Your Start Time**



## What's Next?

- Click on the name of **your counselor** to meet with her and get your scheduling questions answered.
- Review your desired classes with parents;
   make sure they are finalized by due date.
- Make sure you have entered 6 classes, 2 alternate electives, and a schedule preference into Aeries.

#### **Link for Counselor Meets**

- Counselor will now paste below link into chat for you to click on to meet with your counselor.
  - Link will take you to below image, then click on your counselor's name!
  - Be sure to notice who your counselor is, based on your last name, as indicated on the slide.
  - https://docs.google.com/presentation/d/1z00nUhjN8QDg xYsdQnMJQHpNr-UMF uqP3knByEkbK0/edit?usp=sharing

