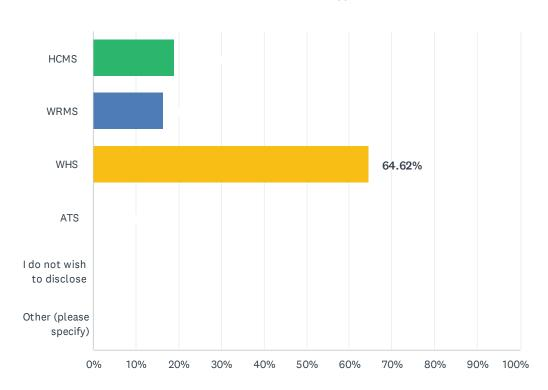


# Student Climate Survey November 2022

2334 Total Responses

## Q1 What is your campus?

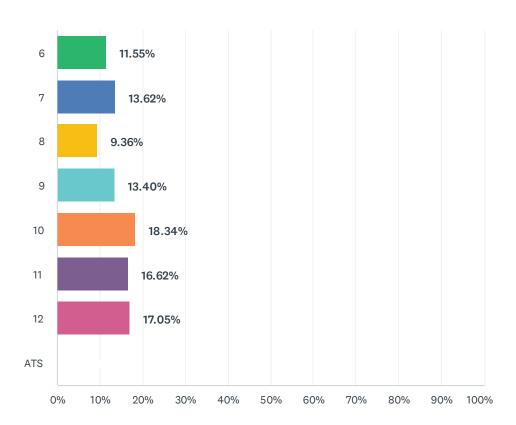
Answered: 2,329 Skipped: 2



ANSWER CHOICES	RESPONSES
HCMS	19.02% 443
WRMS	16.32% 380
WHS	64.62% 1,505
ATS	0.04% 1
I do not wish to disclose	0.00% 0
Other (please specify)	0.00% 0
TOTAL	2,329

# Q2 What is your grade level?

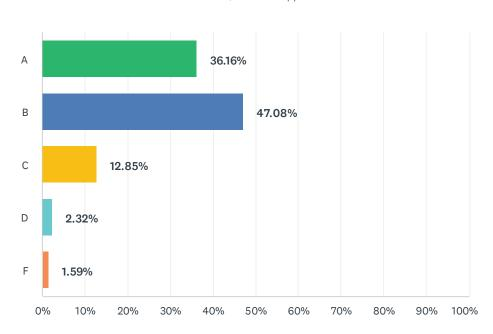
Answered: 2,328 Skipped: 3



ANSWER CHOICES	RESPONSES	
6	11.55%	269
7	13.62%	317
8	9.36%	218
9	13.40%	312
10	18.34%	427
11	16.62%	387
12	17.05%	397
ATS	0.04%	1
TOTAL		2,328

### Q3 What grade would you give to your school?





ANSWER CHOICES	RESPONSES
A	36.16% 841
В	47.08% 1,095
С	12.85% 299
D	2.32% 54
F	1.59% 37
TOTAL	2,326

#### Q4 What are we doing well?

Answered: 1,919 Skipped: 412

Due to the personal and identifiable information the open-ended survey comments contain, we will not share them publicly. Instead, we are sharing the predetermined responses that provide quantifiable data that allows for easier analysis and comparison.

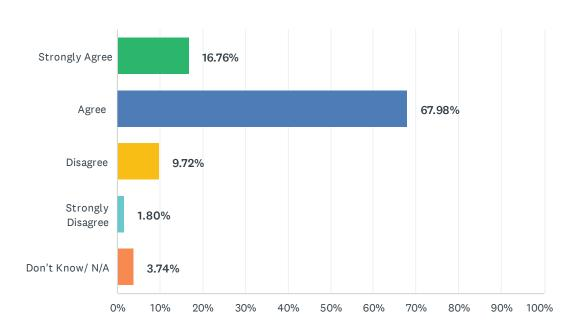
#### Q5 What we can do to improve?

Answered: 1,906 Skipped: 425

Due to the personal and identifiable information the open-ended survey comments contain, we will not share them publicly. Instead, we are sharing the predetermined responses that provide quantifiable data that allows for easier analysis and comparison.

### Q6 My teachers tell me what I need to know to do well in school.

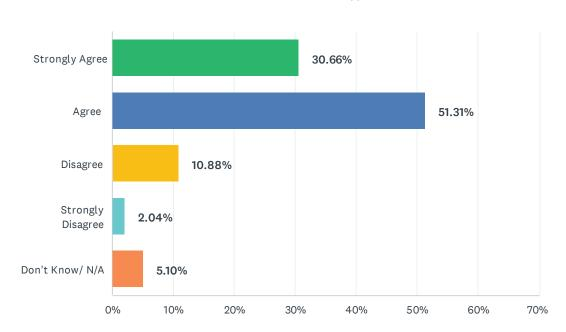




ANSWER CHOICES	RESPONSES	
Strongly Agree	16.76%	345
Agree	67.98%	1,399
Disagree	9.72%	200
Strongly Disagree	1.80%	37
Don't Know/ N/A	3.74%	77
TOTAL		2,058

### Q7 I am challenged by the work at school.

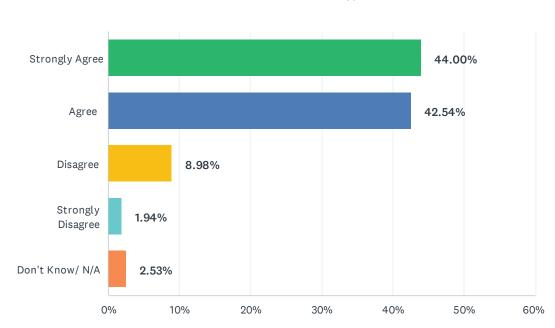
Answered: 2,058 Skipped: 273



ANSWER CHOICES	RESPONSES	
Strongly Agree	30.66%	631
Agree	51.31%	1,056
Disagree	10.88%	224
Strongly Disagree	2.04%	42
Don't Know/ N/A	5.10%	105
TOTAL		2,058

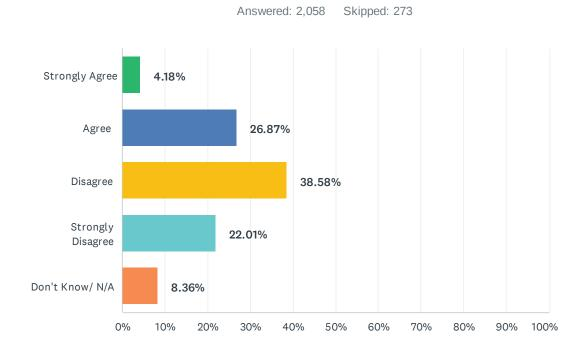
#### Q8 I have to work hard to make good grades.





ANSWER CHOICES	RESPONSES	
Strongly Agree	44.00%	906
Agree	42.54%	876
Disagree	8.98%	185
Strongly Disagree	1.94%	40
Don't Know/ N/A	2.53%	52
TOTAL		2,059

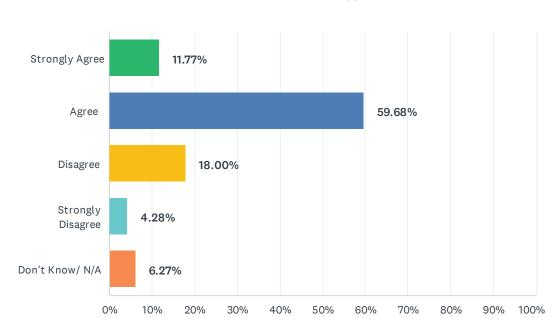
### Q9 My teachers show me how our lessons relate to life outside of school.



ANSWER CHOICES	RESPONSES	
Strongly Agree	4.18%	86
Agree	26.87%	553
Disagree	38.58%	794
Strongly Disagree	22.01%	453
Don't Know/ N/A	8.36%	172
TOTAL		2,058

#### Q10 The in-class tests and quizzes at school are fair.

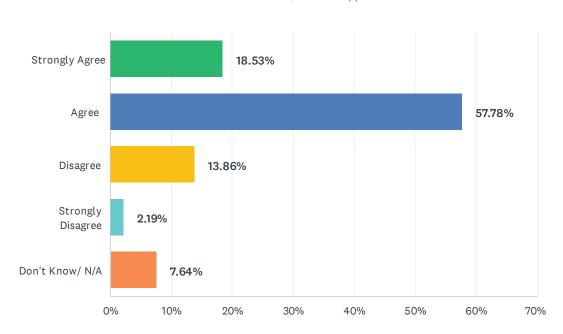




ANSWER CHOICES	RESPONSES	
Strongly Agree	11.77%	242
Agree	59.68%	1,227
Disagree	18.00%	370
Strongly Disagree	4.28%	88
Don't Know/ N/A	6.27%	129
TOTAL		2,056

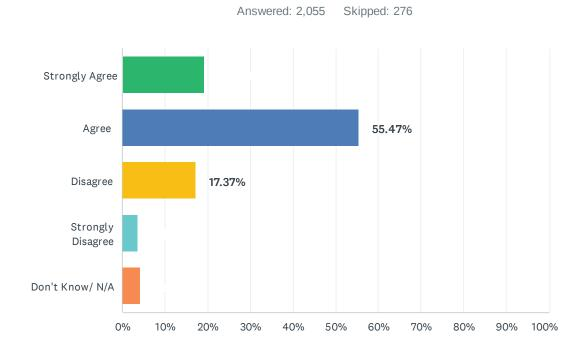
#### Q11 My teachers give me extra help when I need it.





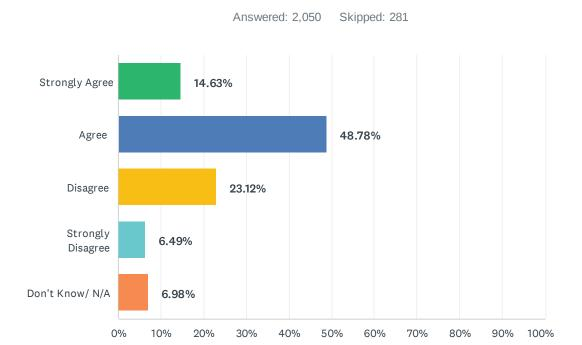
ANSWER CHOICES	RESPONSES	
Strongly Agree	18.53%	381
Agree	57.78%	1,188
Disagree	13.86%	285
Strongly Disagree	2.19%	45
Don't Know/ N/A	7.64%	157
TOTAL		2,056

### Q12 My teachers tell me how well I do on my assignments and tests.



ANSWER CHOICES	RESPONSES	
Strongly Agree	19.22%	395
Agree	55.47%	1,140
Disagree	17.37%	357
Strongly Disagree	3.65%	75
Don't Know/ N/A	4.28%	88
TOTAL		2,055

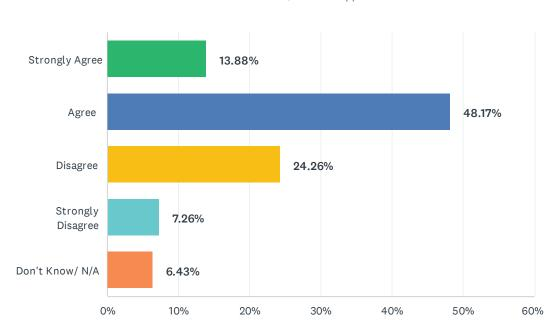
# Q13 The feedback my teachers provide on tests and quizzes helps me to learn.



ANSWER CHOICES	RESPONSES	
Strongly Agree	14.63%	300
Agree	48.78%	1,000
Disagree	23.12%	474
Strongly Disagree	6.49%	133
Don't Know/ N/A	6.98%	143
TOTAL		2,050

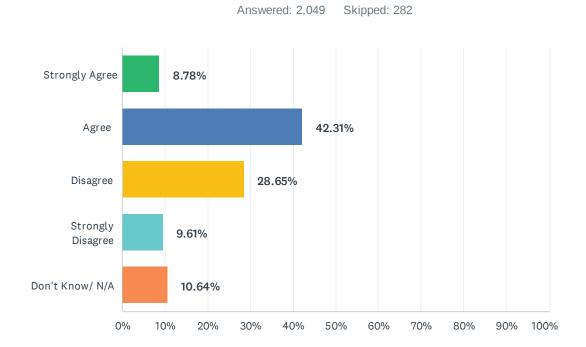
### Q14 Classroom activities keep me engaged in learning.





ANSWER CHOICES	RESPONSES	
Strongly Agree	13.88%	285
Agree	48.17%	989
Disagree	24.26%	498
Strongly Disagree	7.26%	149
Don't Know/ N/A	6.43%	132
TOTAL	2	,053

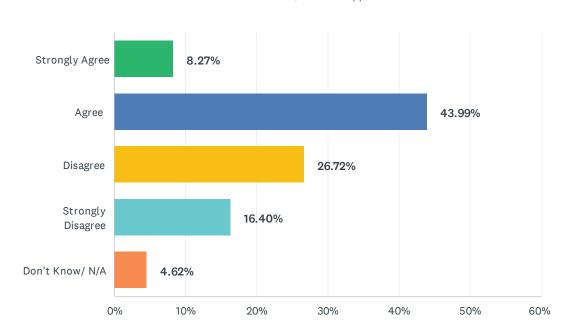
### Q15 The feedback my teachers provide on homework helps me to learn.



ANSWER CHOICES	RESPONSES	
Strongly Agree	8.78%	180
Agree	42.31%	867
Disagree	28.65%	587
Strongly Disagree	9.61%	197
Don't Know/ N/A	10.64%	218
TOTAL		2,049

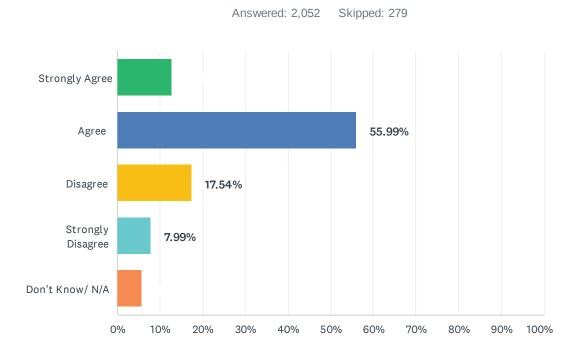
## Q16 The amount of homework I receive is usually appropriate.





ANSWER CHOICES	RESPONSES	
Strongly Agree	8.27%	170
Agree	43.99%	904
Disagree	26.72%	549
Strongly Disagree	16.40%	337
Don't Know/ N/A	4.62%	95
TOTAL		2,055

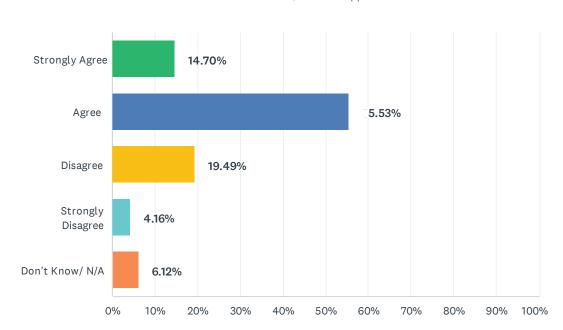
# Q17 The homework I receive usually helps provide appropriate practice and helps reinforce what I am learning.



ANSWER CHOICES	RESPONSES	
Strongly Agree	12.72%	261
Agree	55.99%	1,149
Disagree	17.54%	360
Strongly Disagree	7.99%	164
Don't Know/ N/A	5.75%	118
TOTAL		2,052

# Q18 I feel encouraged by my teachers to do the best I can in school.

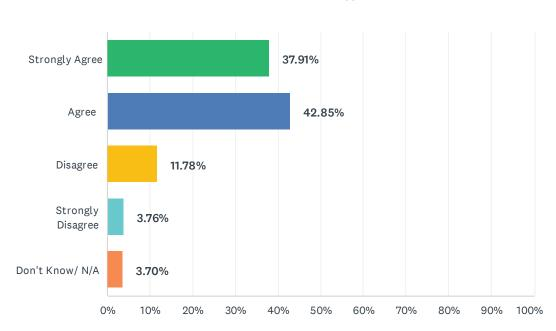




ANSWER CHOICES	RESPONSES	
Strongly Agree	14.70%	286
Agree	55.53%	1,080
Disagree	19.49%	379
Strongly Disagree	4.16%	81
Don't Know/ N/A	6.12%	119
TOTAL		1,945

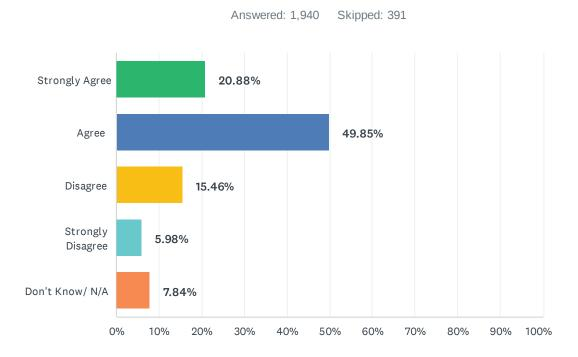
# Q19 I have an interest in the activities (student clubs, sports, field trips, etc.) offered at my school.





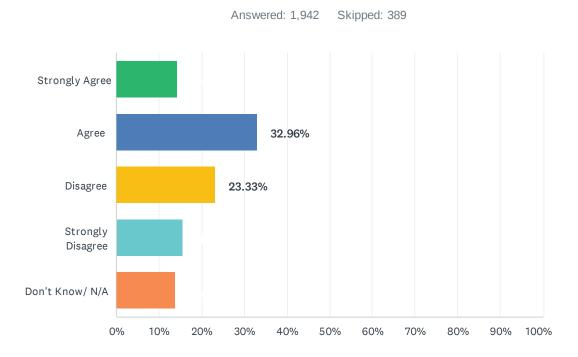
ANSWER CHOICES	RESPONSES	
Strongly Agree	37.91%	737
Agree	42.85%	833
Disagree	11.78%	229
Strongly Disagree	3.76%	73
Don't Know/ N/A	3.70%	72
TOTAL	1,9	944

# Q20 There is a teacher, counselor or other staff member at school I can talk to about school problems.



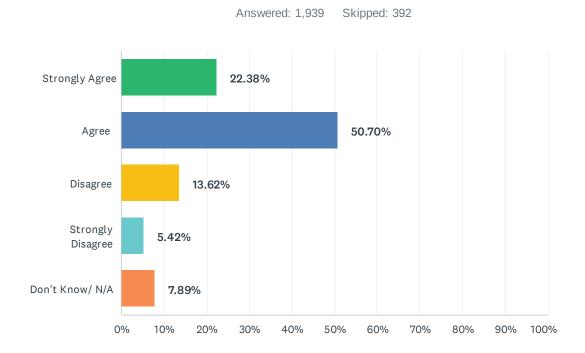
ANSWER CHOICES	RESPONSES	
Strongly Agree	20.88%	405
Agree	49.85%	967
Disagree	15.46%	300
Strongly Disagree	5.98%	116
Don't Know/ N/A	7.84%	152
TOTAL		1,940

# Q21 There is a teacher, counselor or other staff member at school I can talk to about personal problems.



ANSWER CHOICES	RESPONSES	
Strongly Agree	14.32%	278
Agree	32.96%	640
Disagree	23.33%	453
Strongly Disagree	15.50%	301
Don't Know/ N/A	13.90%	270
TOTAL		1,942

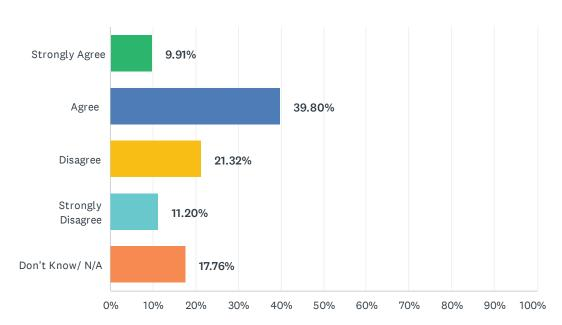
# Q22 Teachers and staff treat students fairly regardless of their backgrounds and differences.



ANSWER CHOICES	RESPONSES	
Strongly Agree	22.38%	434
Agree	50.70%	983
Disagree	13.62%	264
Strongly Disagree	5.42%	105
Don't Know/ N/A	7.89%	153
TOTAL		1,939

# Q23 I can talk to the principal or assistant principal when I have a problem at school.

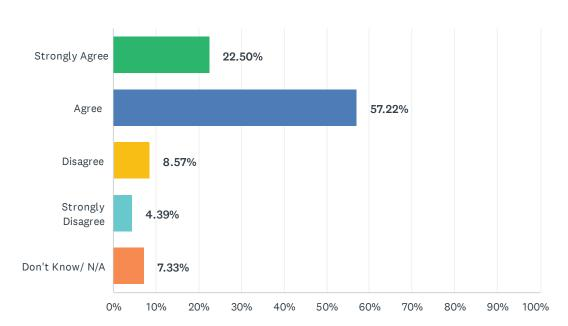




ANSWER CHOICES	RESPONSES	
Strongly Agree	9.91%	192
Agree	39.80%	771
Disagree	21.32%	413
Strongly Disagree	11.20%	217
Don't Know/ N/A	17.76%	344
TOTAL		1,937

## Q24 I like my school.

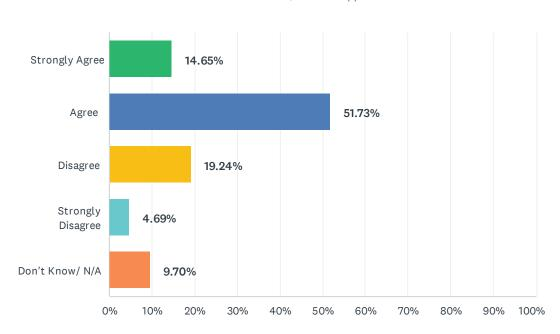
Answered: 1,938 Skipped: 393



ANSWER CHOICES	RESPONSES	
Strongly Agree	22.50%	436
Agree	57.22%	1,109
Disagree	8.57%	166
Strongly Disagree	4.39%	85
Don't Know/ N/A	7.33%	142
TOTAL		1,938

## Q25 My teachers know me as an individual.

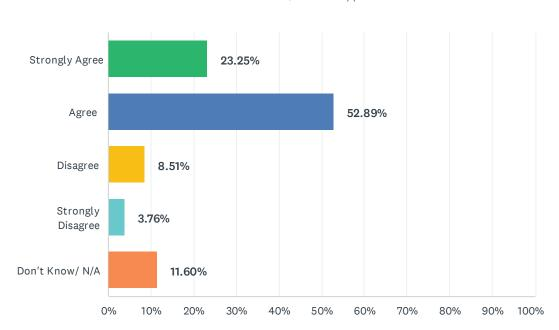




ANSWER CHOICES	RESPONSES	
Strongly Agree	14.65%	284
Agree	51.73%	1,003
Disagree	19.24%	373
Strongly Disagree	4.69%	91
Don't Know/ N/A	9.70%	188
TOTAL		1,939

### Q26 I am proud to be a student at my school.

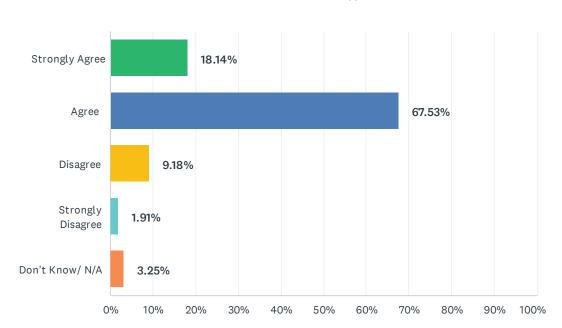




ANSWER CHOICES	RESPONSES	
Strongly Agree	23.25%	451
Agree	52.89%	1,026
Disagree	8.51%	165
Strongly Disagree	3.76%	73
Don't Know/ N/A	11.60%	225
TOTAL		1,940

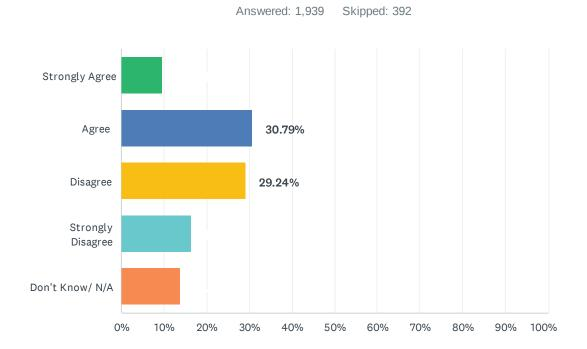
## Q27 I am provided opportunities to collaborate with other students.





ANSWER CHOICES	RESPONSES	
Strongly Agree	18.14%	352
Agree	67.53%	1,310
Disagree	9.18%	178
Strongly Disagree	1.91%	37
Don't Know/ N/A	3.25%	63
TOTAL		1,940

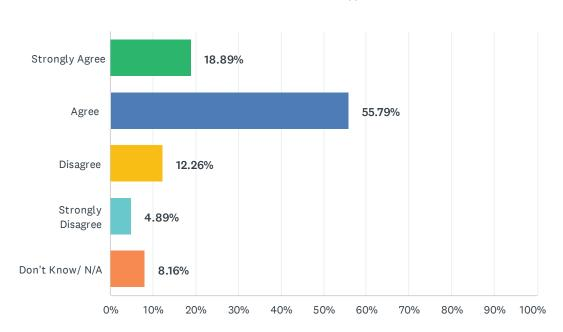
# Q28 A counselor at school has explored post-high school career and educational paths with me.



ANSWER CHOICES	RESPONSES	
Strongly Agree	9.64%	187
Agree	30.79%	597
Disagree	29.24%	567
Strongly Disagree	16.45%	319
Don't Know/ N/A	13.87%	269
TOTAL		1,939

## Q29 I feel I belong at my school.

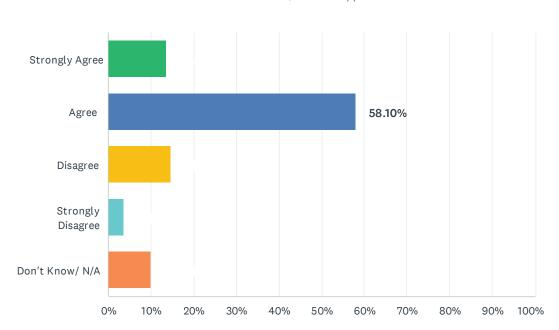
Answered: 1,900 Skipped: 431



ANSWER CHOICES	RESPONSES	
Strongly Agree	18.89%	359
Agree	55.79%	1,060
Disagree	12.26%	233
Strongly Disagree	4.89%	93
Don't Know/ N/A	8.16%	155
TOTAL		1,900

## Q30 I feel valued by teachers and staff.

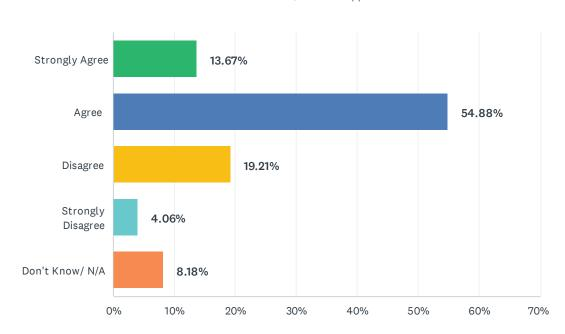




ANSWER CHOICES	RESPONSES	
Strongly Agree	13.61%	258
Agree	58.10%	1,101
Disagree	14.67%	278
Strongly Disagree	3.64%	69
Don't Know/ N/A	9.97%	189
TOTAL		1,895

### Q31 My classes include different perspectives on important topics.

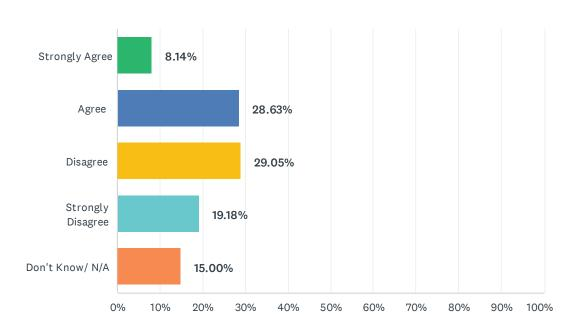




ANSWER CHOICES	RESPONSES	
Strongly Agree	13.67%	259
Agree	54.88%	1,040
Disagree	19.21%	364
Strongly Disagree	4.06%	77
Don't Know/ N/A	8.18%	155
TOTAL		1,895

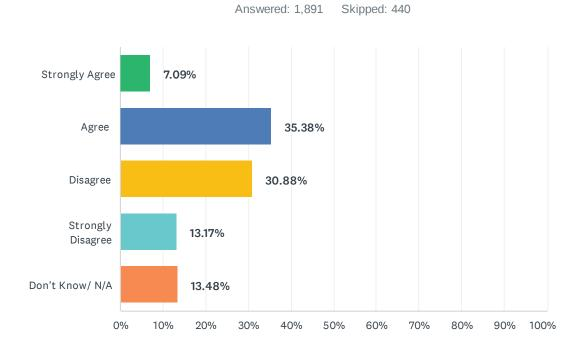
# Q32 Most students report to an adult on campus when something is harmful or offensive.





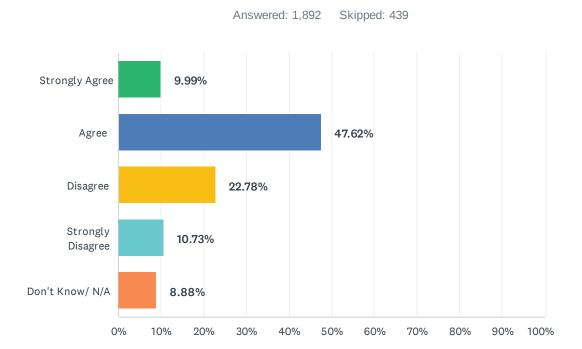
ANSWER CHOICES	RESPONSES	
Strongly Agree	8.14%	154
Agree	28.63%	542
Disagree	29.05%	550
Strongly Disagree	19.18%	363
Don't Know/ N/A	15.00%	284
TOTAL		1,893

# Q33 Most students would say or do something to intervene when someone is being mistreated.



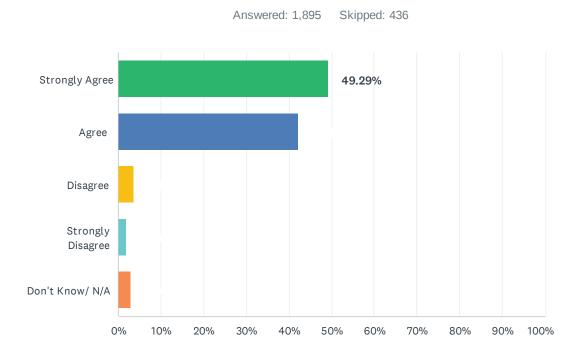
ANSWER CHOICES	RESPONSES	
Strongly Agree	7.09%	134
Agree	35.38%	669
Disagree	30.88%	584
Strongly Disagree	13.17%	249
Don't Know/ N/A	13.48%	255
TOTAL		1,891

# Q34 Students are aware when a comment or action could be offensive to others.



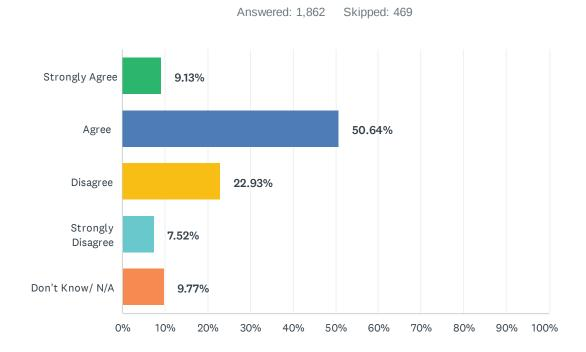
ANSWER CHOICES	RESPONSES	
Strongly Agree	9.99%	189
Agree	47.62%	901
Disagree	22.78%	431
Strongly Disagree	10.73%	203
Don't Know/ N/A	8.88%	168
TOTAL		1,892

## Q35 I have a group of students with whom I connect.



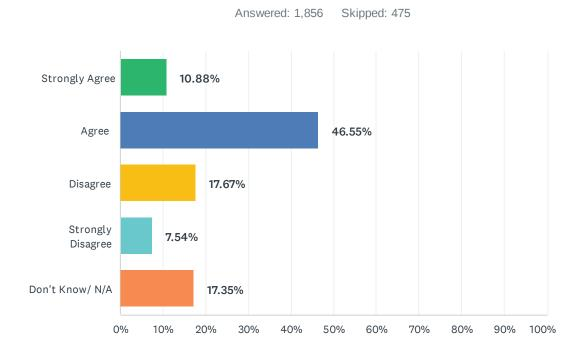
ANSWER CHOICES	RESPONSES	
Strongly Agree	49.29%	934
Agree	42.16%	799
Disagree	3.69%	70
Strongly Disagree	1.90%	36
Don't Know/ N/A	2.96%	56
TOTAL		1,895

### Q36 Students treat each other with kindness and respect at school.



ANSWER CHOICES	RESPONSES
Strongly Agree	9.13% 170
Agree	50.64% 94
Disagree	22.93% 42
Strongly Disagree	7.52% 14
Don't Know/ N/A	9.77% 183
TOTAL	1,86

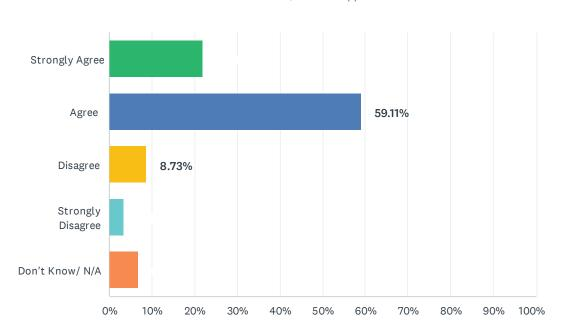
# Q37 When threatening behavior between students arises, the school staff intervene appropriately.



ANSWER CHOICES	RESPONSES	
Strongly Agree	10.88%	202
Agree	46.55%	864
Disagree	17.67%	328
Strongly Disagree	7.54%	140
Don't Know/ N/A	17.35%	322
TOTAL		1,856

### Q38 I feel safe at school.

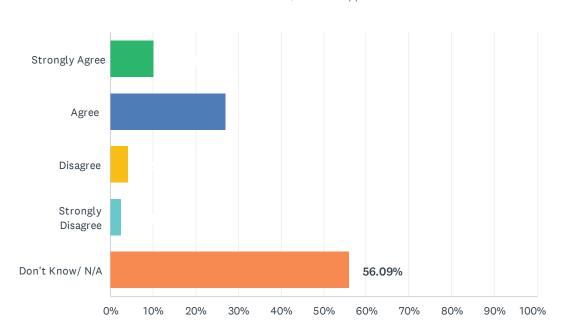
Answered: 1,856 Skipped: 475



ANSWER CHOICES	RESPONSES	
Strongly Agree	21.98%	408
Agree	59.11%	1,097
Disagree	8.73%	162
Strongly Disagree	3.45%	64
Don't Know/ N/A	6.73%	125
TOTAL		1,856

### Q39 I feel safe when I am on my school bus.

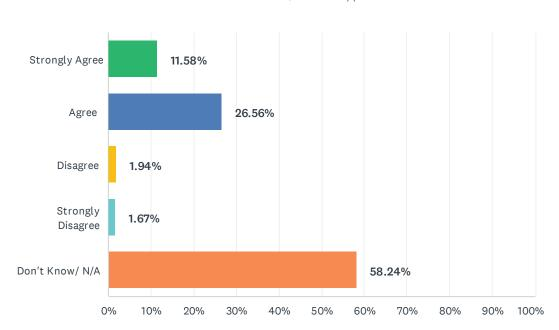




ANSWER CHOICES	RESPONSES	
Strongly Agree	10.13%	188
Agree	26.99%	501
Disagree	4.26%	79
Strongly Disagree	2.53%	47
Don't Know/ N/A	56.09%	1,041
TOTAL		1,856

### Q40 I feel safe while waiting at the school bus stop.

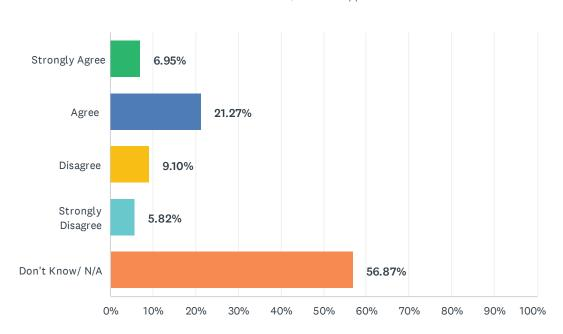




ANSWER CHOICES	RESPONSES	
Strongly Agree	11.58%	215
Agree	26.56%	493
Disagree	1.94%	36
Strongly Disagree	1.67%	31
Don't Know/ N/A	58.24%	1,081
TOTAL		1,856

### Q41 Students are kind and respectful on the bus.

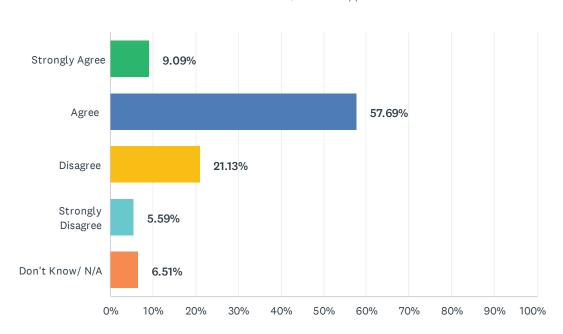




ANSWER CHOICES	RESPONSES	
Strongly Agree	6.95%	129
Agree	21.27%	395
Disagree	9.10%	169
Strongly Disagree	5.82%	108
Don't Know/ N/A	56.87%	1,056
TOTAL		1,857

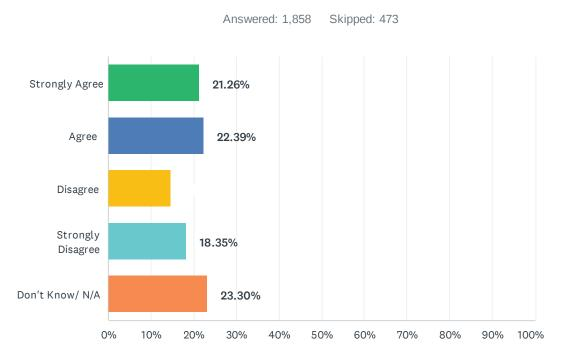
### Q42 Students respect teachers at this school.





ANSWER CHOICES	RESPONSES	
Strongly Agree	9.09%	169
Agree	57.69%	1,073
Disagree	21.13%	393
Strongly Disagree	5.59%	104
Don't Know/ N/A	6.51%	121
TOTAL		1,860

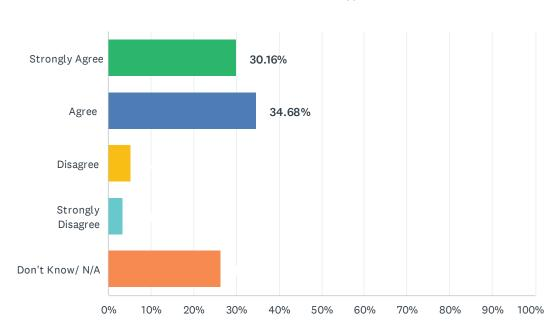
### Q43 Students do not use alcohol and drugs at school.



ANSWER CHOICES	RESPONSES	
Strongly Agree	21.26%	395
Agree	22.39%	116
Disagree	14.69%	273
Strongly Disagree	18.35%	341
Don't Know/ N/A	23.30% 4	133
TOTAL	1,8	358

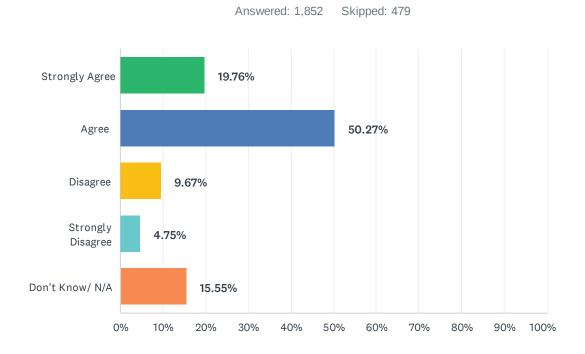
### Q44 Students do not bring weapons to campus.





ANSWER CHOICES	RESPONSES	
Strongly Agree	30.16%	561
Agree	34.68%	645
Disagree	5.32%	99
Strongly Disagree	3.33%	62
Don't Know/ N/A	26.51%	493
TOTAL		1,860

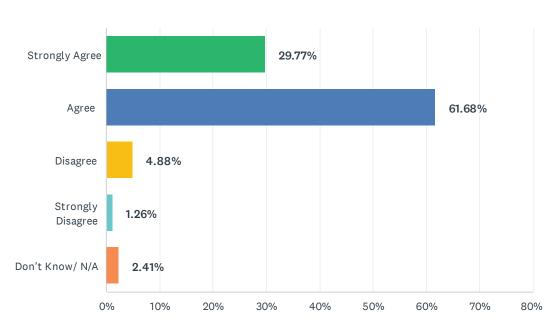
# Q45 The school's safety protocols and emergency plans are effective and appropriate.



ANSWER CHOICES	RESPONSES	
Strongly Agree	19.76%	366
Agree	50.27%	931
Disagree	9.67%	179
Strongly Disagree	4.75%	88
Don't Know/ N/A	15.55%	288
TOTAL		1,852

# Q46 I have the instructional materials, resources and technology I need for my classes.

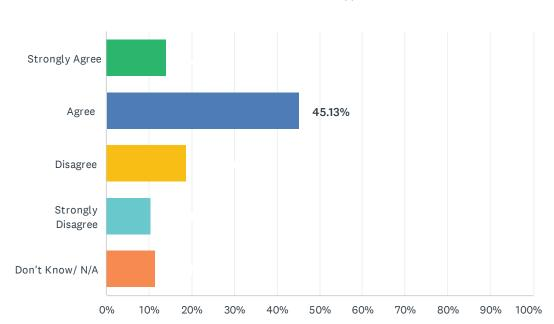




ANSWER CHOICES	RESPONSES	
Strongly Agree	29.77%	543
Agree	61.68% 1,1	L25
Disagree	4.88%	89
Strongly Disagree	1.26%	23
Don't Know/ N/A	2.41%	44
TOTAL	1,8	324

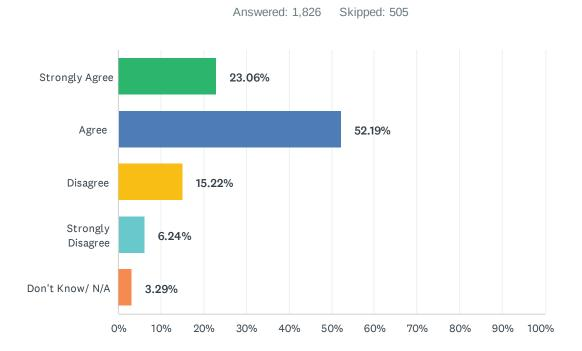
### Q47 Healthy food is served at this school.





ANSWER CHOICES	RESPONSES	
Strongly Agree	14.07%	257
Agree	45.13%	824
Disagree	18.84%	344
Strongly Disagree	10.35%	189
Don't Know/ N/A	11.61%	212
TOTAL		1,826

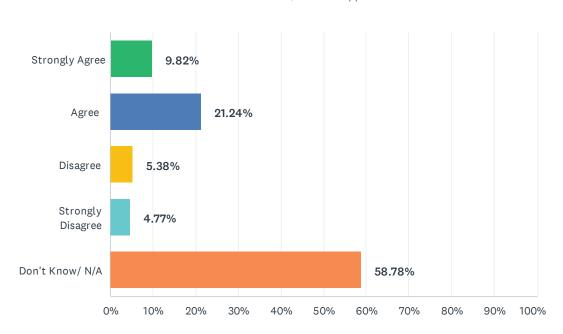
# Q48 My school is clean and well-maintained (air conditioning and heat work, adequate lighting, grounds kept in order, etc.).



ANSWER CHOICES	RESPONSES	
Strongly Agree	23.06%	421
Agree	52.19%	953
Disagree	15.22%	278
Strongly Disagree	6.24%	114
Don't Know/ N/A	3.29%	60
TOTAL		1,826

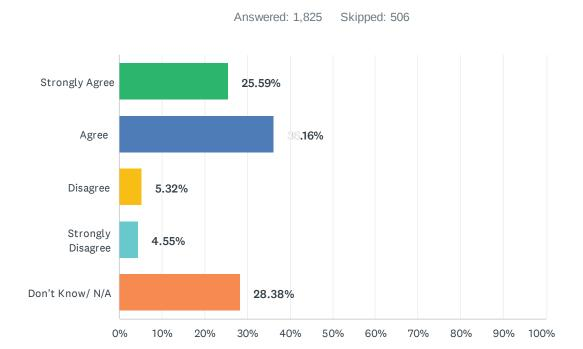
### Q49 My school bus is on time most days.





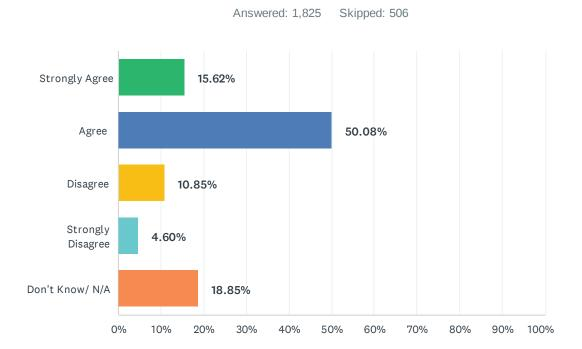
ANSWER CHOICES	RESPONSES	
Strongly Agree	9.82%	179
Agree	21.24%	387
Disagree	5.38%	98
Strongly Disagree	4.77%	87
Don't Know/ N/A	58.78%	1,071
TOTAL		1,822

## Q50 The school librarian assists in finding resources and reading materials.



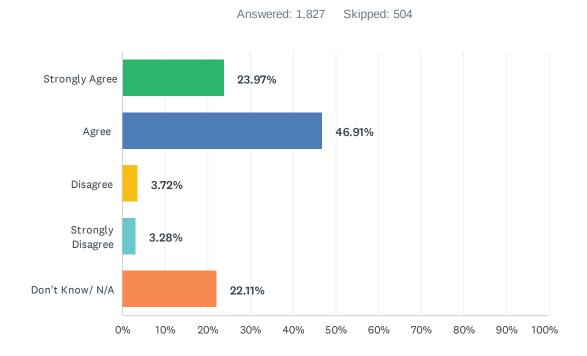
ANSWER CHOICES	RESPONSES	
Strongly Agree	25.59%	467
Agree	36.16%	660
Disagree	5.32%	97
Strongly Disagree	4.55%	83
Don't Know/ N/A	28.38%	518
TOTAL		1,825

## Q51 My school counselors are available to help me with issues that arise at school.



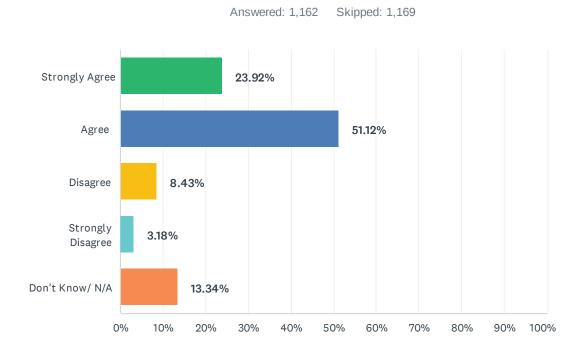
ANSWER CHOICES	RESPONSES	
Strongly Agree	15.62%	285
Agree	50.08%	914
Disagree	10.85%	198
Strongly Disagree	4.60%	84
Don't Know/ N/A	18.85%	344
TOTAL		1,825

### Q52 The school nurse attends to student health issues at school.



ANSWER CHOICES	RESPONSES	
Strongly Agree	23.97%	438
Agree	46.91%	857
Disagree	3.72%	68
Strongly Disagree	3.28%	60
Don't Know/ N/A	22.11%	404
TOTAL		1,827

### Q53 I feel I am safe because of the security team at WHS.



ANSWER CHOICES	RESPONSES	
Strongly Agree	23.92%	278
Agree	51.12%	594
Disagree	8.43%	98
Strongly Disagree	3.18%	37
Don't Know/ N/A	13.34%	155
TOTAL		1,162

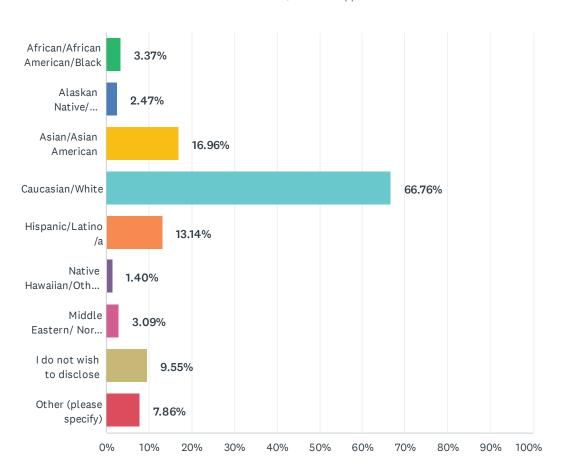
## Q54 Is there anything else you would like to tell us about your experiences this school year?

Answered: 1,323 Skipped: 1,008

Due to the personal and identifiable information the open-ended survey comments contain, we will not share them publicly. Instead, we are sharing the predetermined responses that provide quantifiable data that allows for easier analysis and comparison.

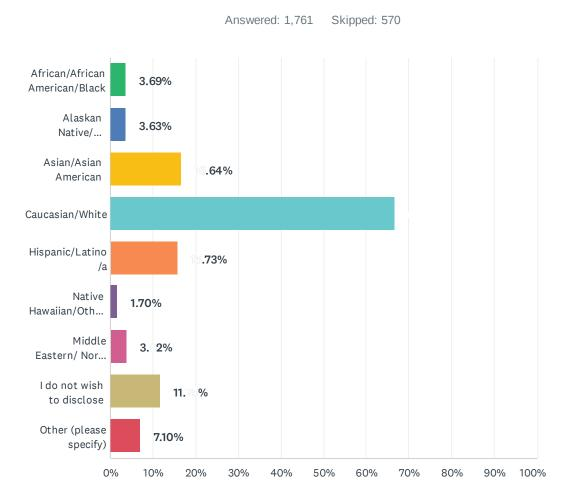
### Q55 What is your race/ethnicity? (Check all that apply.)





ANSWER CHOICES	RESPONSES	
African/African American/Black	3.37%	60
Alaskan Native/ Indigenous/ Native American	2.47%	44
Asian/Asian American	16.96%	302
Caucasian/White	66.76%	1,189
Hispanic/Latino/a	13.14%	234
Native Hawaiian/Other Pacific Islander	1.40%	25
Middle Eastern/ North African	3.09%	55
I do not wish to disclose	9.55%	170
Other (please specify)	7.86%	140
Total Respondents: 1,781		

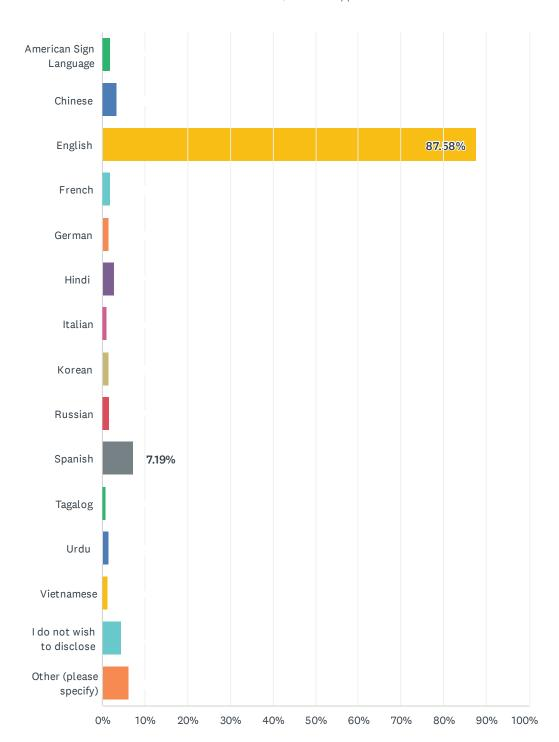
# Q56 What racial/ ethnic groups are represented in your immediate family? (Check all that apply.)



ANSWER CHOICES	RESPONSES	
African/African American/Black	3.69%	65
Alaskan Native/ Indigenous/ Native American	3.63%	64
Asian/Asian American	16.64%	293
Caucasian/White	66.67%	1,174
Hispanic/Latino/a	15.73%	277
Native Hawaiian/Other Pacific Islander	1.70%	30
Middle Eastern/ North African	3.92%	69
I do not wish to disclose	11.75%	207
Other (please specify)	7.10%	125
Total Respondents: 1,761		

### Q57 What is the primary language spoken in your home?



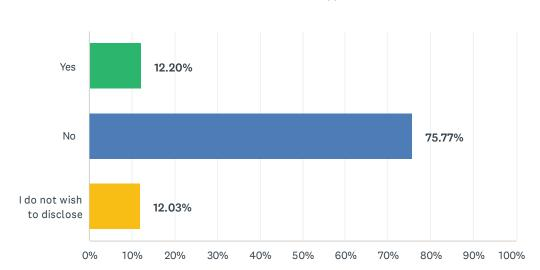


#### Student Climate Survey 2022

ANSWER CHOICES	RESPONSES	
American Sign Language	1.97%	35
Chinese	3.37%	60
English	87.58%	1,559
French	1.91%	34
German	1.57%	28
Hindi	2.87%	51
Italian	1.01%	18
Korean	1.52%	27
Russian	1.63%	29
Spanish	7.19%	128
Tagalog	0.90%	16
Urdu	1.52%	27
Vietnamese	1.18%	21
I do not wish to disclose	4.49%	80
Other (please specify)	6.12%	109
Total Respondents: 1,780		

### Q58 Do you identify as a member of the LGBTQ community?

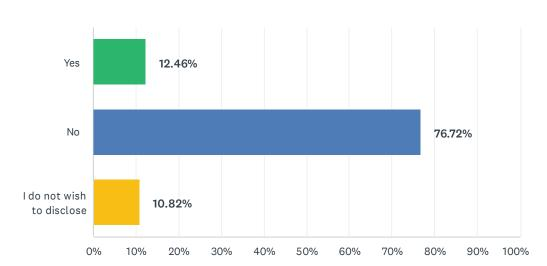




ANSWER CHOICES	RESPONSES	
Yes	12.20%	217
No	75.77%	1,348
I do not wish to disclose	12.03%	214
TOTAL		1,779

### Q59 Does a member of your immediate family identify as LGBTQ?

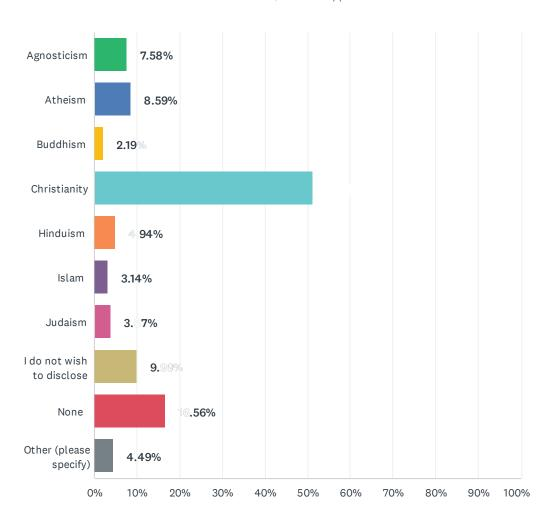




ANSWER CHOICES	RESPONSES	
Yes	12.46% 22	1
No	76.72% 1,36.	1
I do not wish to disclose	10.82% 193	2
TOTAL	1,774	4

### Q60 What is your religious affiliation?

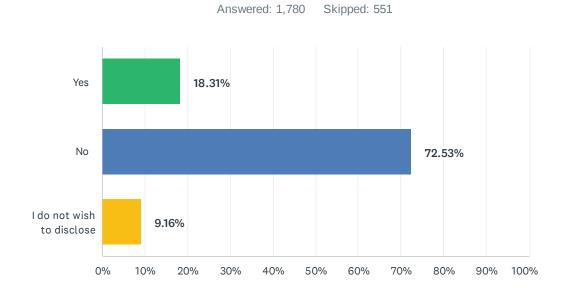
Answered: 1,781 Skipped: 550



#### Student Climate Survey 2022

ANSWER CHOICES	RESPONSES	
Agnosticism	7.58%	135
Atheism	8.59%	153
Buddhism	2.19%	39
Christianity	51.21%	912
Hinduism	4.94%	88
Islam	3.14%	56
Judaism	3.87%	69
I do not wish to disclose	9.99%	178
None	16.56%	295
Other (please specify)	4.49%	80
Total Respondents: 1,781		

# Q61 Do you identify as a person with a disability (learning disability, physical disability, etc.)?



ANSWER CHOICES	RESPONSES
Yes	18.31% 326
No	72.53% 1,291
I do not wish to disclose	9.16% 163
TOTAL	1,780