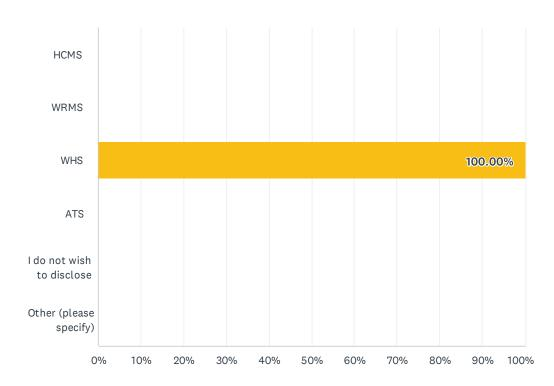


Student Climate Survey November 2022

1505 Total Responses

Q1 What is your campus?

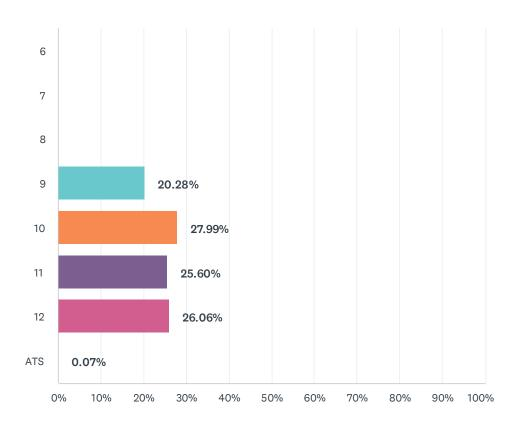
Answered: 1,505 Skipped: 0



ANSWER CHOICES	RESPONSES	
HCMS	0.00%	0
WRMS	0.00%	0
WHS	100.00% 1,50	5
ATS	0.00%	0
I do not wish to disclose	0.00%	0
Other (please specify)	0.00%	0
TOTAL	1,50	5

Q2 What is your grade level?

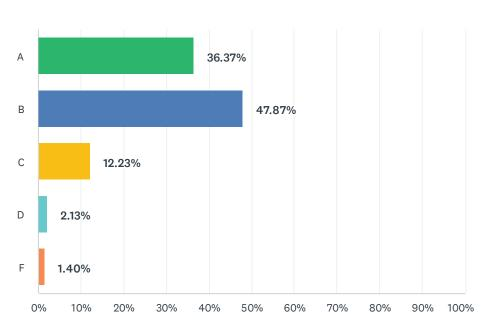
Answered: 1,504 Skipped: 1



ANSWER CHOICES	RESPONSES
6	0.00%
7	0.00%
8	0.00% 0
9	20.28% 305
10	27.99% 421
11	25.60% 385
12	26.06% 392
ATS	0.07% 1
TOTAL	1,504

Q3 What grade would you give to your school?





ANSWER CHOICES	RESPONSES
A	36.37% 547
В	47.87% 720
С	12.23% 184
D	2.13% 32
F	1.40% 21
TOTAL	1,504

Q4 What are we doing well?

Answered: 1,187 Skipped: 318

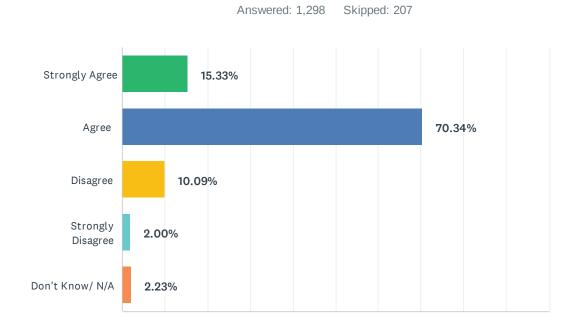
Due to the personal and identifiable information the open-ended survey comments contain, we will not share them publicly. Instead, we are sharing the predetermined responses that provide quantifiable data that allows for easier analysis and comparison.

Q5 What we can do to improve?

Answered: 1,175 Skipped: 330

Due to the personal and identifiable information the open-ended survey comments contain, we will not share them publicly. Instead, we are sharing the predetermined responses that provide quantifiable data that allows for easier analysis and comparison.

Q6 My teachers tell me what I need to know to do well in school.



40%

50%

60%

70%

80%

90%

100%

0%

10%

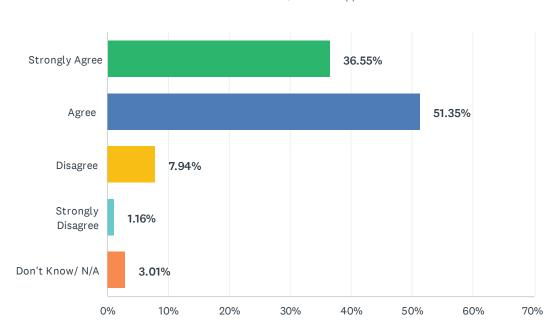
20%

30%

ANSWER CHOICES	RESPONSES	
Strongly Agree	15.33%	199
Agree	70.34%	913
Disagree	10.09%	131
Strongly Disagree	2.00%	26
Don't Know/ N/A	2.23%	29
TOTAL		1,298

Q7 I am challenged by the work at school.

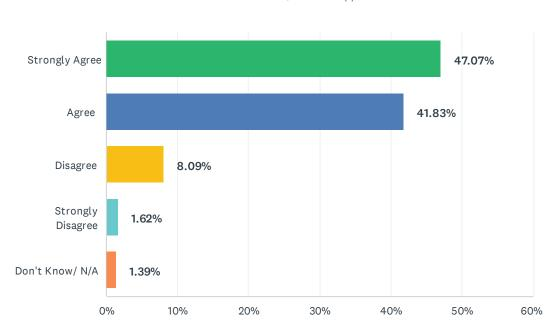




ANSWER CHOICES	RESPONSES	
Strongly Agree	36.55%	474
Agree	51.35%	666
Disagree	7.94%	103
Strongly Disagree	1.16%	15
Don't Know/ N/A	3.01%	39
TOTAL		1,297

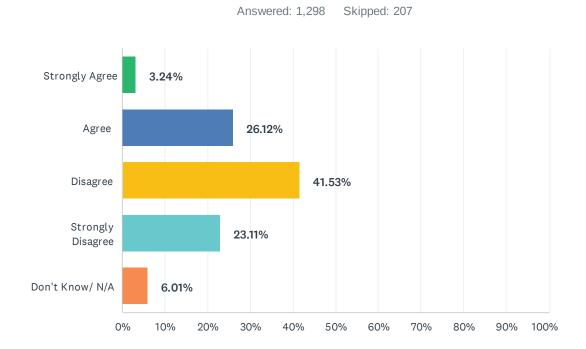
Q8 I have to work hard to make good grades.





ANSWER CHOICES	RESPONSES	
Strongly Agree	47.07%	611
Agree	41.83%	543
Disagree	8.09%	105
Strongly Disagree	1.62%	21
Don't Know/ N/A	1.39%	18
TOTAL		1,298

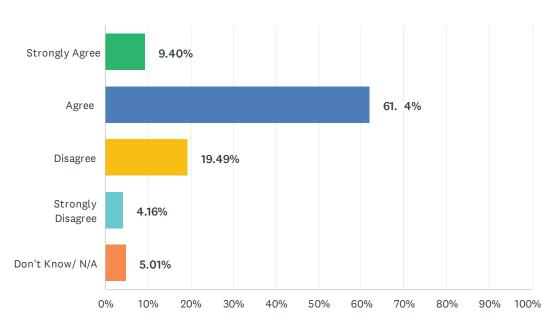
Q9 My teachers show me how our lessons relate to life outside of school.



ANSWER CHOICES	RESPONSES	
Strongly Agree	3.24%	42
Agree	26.12%	339
Disagree	41.53%	539
Strongly Disagree	23.11%	300
Don't Know/ N/A	6.01%	78
TOTAL		1,298

Q10 The in-class tests and quizzes at school are fair.

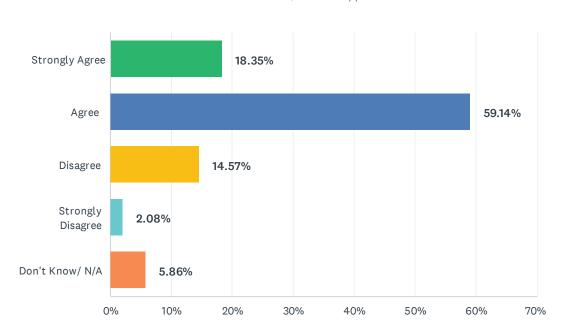




ANSWER CHOICES	RESPONSES	
Strongly Agree	9.40%	122
Agree	61.94%	804
Disagree	19.49%	253
Strongly Disagree	4.16%	54
Don't Know/ N/A	5.01%	65
TOTAL		1,298

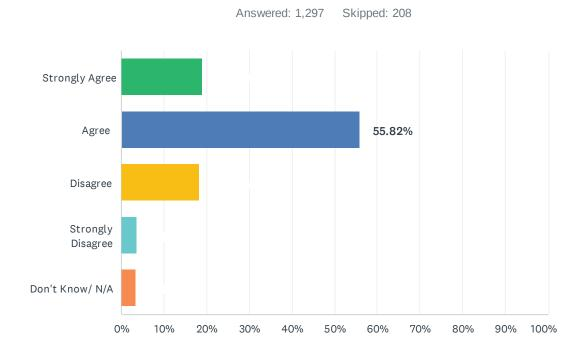
Q11 My teachers give me extra help when I need it.





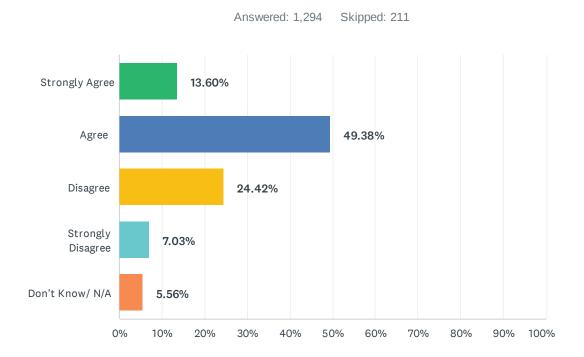
ANSWER CHOICES	RESPONSES
Strongly Agree	18.35% 23
Agree	59.14% 76
Disagree	14.57% 18
Strongly Disagree	2.08%
Don't Know/ N/A	5.86% 7
TOTAL	1,29

Q12 My teachers tell me how well I do on my assignments and tests.



ANSWER CHOICES	RESPONSES	
Strongly Agree	18.97%	246
Agree	55.82%	724
Disagree	18.27%	237
Strongly Disagree	3.55%	46
Don't Know/ N/A	3.39%	44
TOTAL		1,297

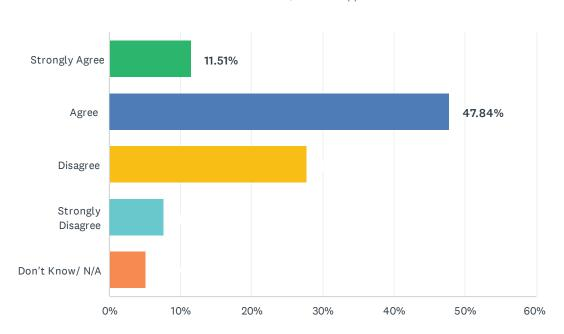
Q13 The feedback my teachers provide on tests and quizzes helps me to learn.



ANSWER CHOICES	RESPONSES	
Strongly Agree	13.60%	176
Agree	49.38%	639
Disagree	24.42%	316
Strongly Disagree	7.03%	91
Don't Know/ N/A	5.56%	72
TOTAL		1,294

Q14 Classroom activities keep me engaged in learning.

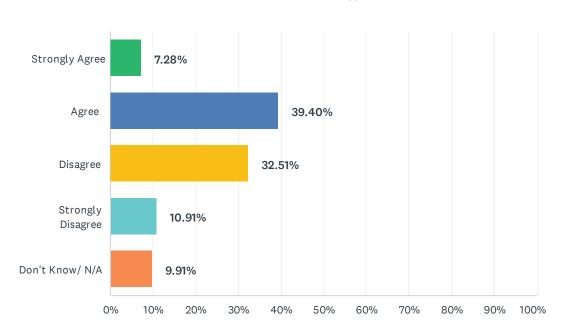




ANSWER CHOICES	RESPONSES	
Strongly Agree	11.51%	149
Agree	47.84%	619
Disagree	27.74%	359
Strongly Disagree	7.73%	100
Don't Know/ N/A	5.18%	67
TOTAL	1,	,294

Q15 The feedback my teachers provide on homework helps me to learn.

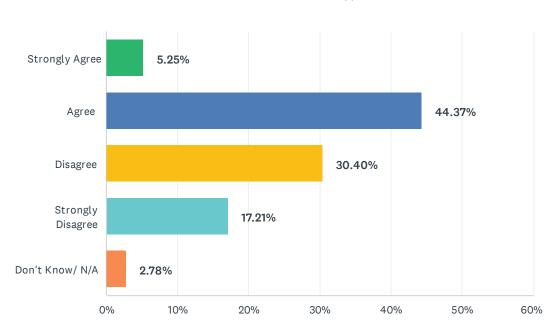




ANSWER CHOICES	RESPONSES	
Strongly Agree	7.28%	94
Agree	39.40%	509
Disagree	32.51%	420
Strongly Disagree	10.91%	141
Don't Know/ N/A	9.91%	128
TOTAL		1,292

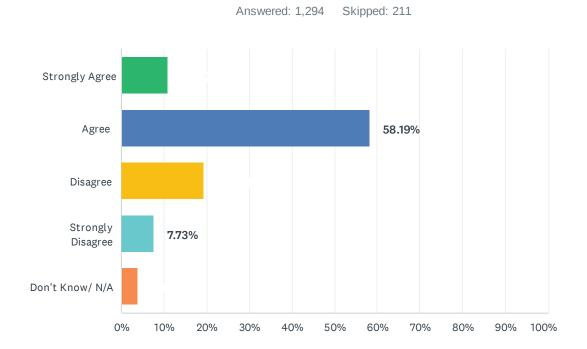
Q16 The amount of homework I receive is usually appropriate.





ANSWER CHOICES	RESPONSES	
Strongly Agree	5.25%	68
Agree	44.37%	575
Disagree	30.40%	394
Strongly Disagree	17.21%	223
Don't Know/ N/A	2.78%	36
TOTAL		1,296

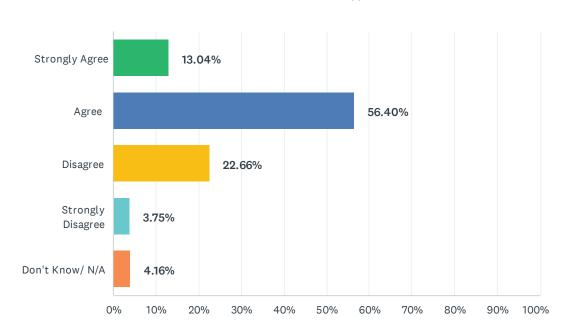
Q17 The homework I receive usually helps provide appropriate practice and helps reinforce what I am learning.



ANSWER CHOICES	RESPONSES
Strongly Agree	10.90% 141
Agree	58.19% 753
Disagree	19.40% 251
Strongly Disagree	7.73% 100
Don't Know/ N/A	3.79% 49
TOTAL	1,294

Q18 I feel encouraged by my teachers to do the best I can in school.

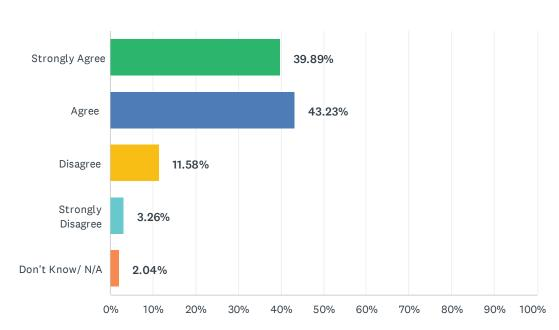




ANSWER CHOICES	RESPONSES	
Strongly Agree	13.04%	L60
Agree	56.40%	692
Disagree	22.66% 2	278
Strongly Disagree	3.75%	46
Don't Know/ N/A	4.16%	51
TOTAL	1,2	227

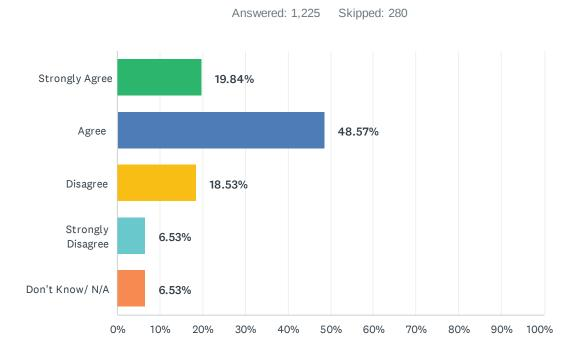
Q19 I have an interest in the activities (student clubs, sports, field trips, etc.) offered at my school.





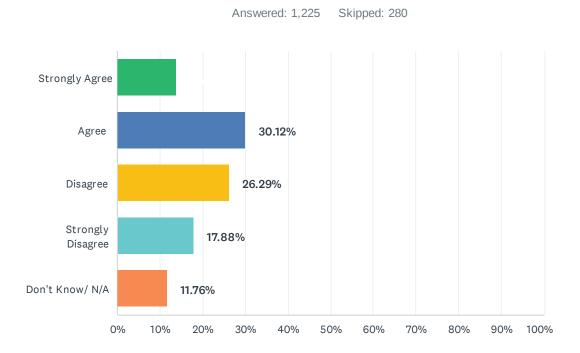
ANSWER CHOICES	RESPONSES	
Strongly Agree	39.89%	489
Agree	43.23%	530
Disagree	11.58%	142
Strongly Disagree	3.26%	40
Don't Know/ N/A	2.04%	25
TOTAL		1,226

Q20 There is a teacher, counselor or other staff member at school I can talk to about school problems.



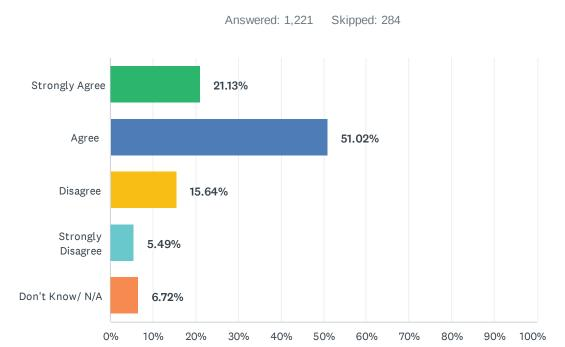
ANSWER CHOICES	RESPONSES
Strongly Agree	19.84% 243
Agree	48.57% 595
Disagree	18.53% 227
Strongly Disagree	6.53% 80
Don't Know/ N/A	6.53% 80
TOTAL	1,225

Q21 There is a teacher, counselor or other staff member at school I can talk to about personal problems.



ANSWER CHOICES	RESPONSES	
Strongly Agree	13.96%	171
Agree	30.12%	369
Disagree	26.29%	322
Strongly Disagree	17.88%	219
Don't Know/ N/A	11.76%	144
TOTAL		1,225

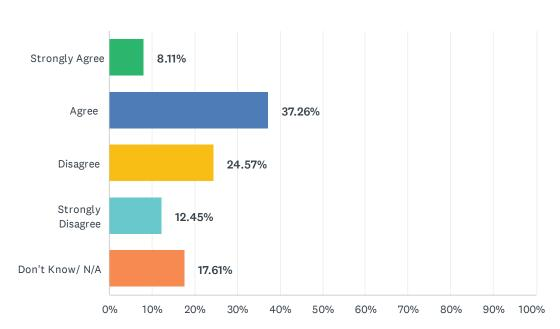
Q22 Teachers and staff treat students fairly regardless of their backgrounds and differences.



ANSWER CHOICES	RESPONSES	
Strongly Agree	21.13%	258
Agree	51.02%	623
Disagree	15.64%	191
Strongly Disagree	5.49%	67
Don't Know/ N/A	6.72%	82
TOTAL		1,221

Q23 I can talk to the principal or assistant principal when I have a problem at school.

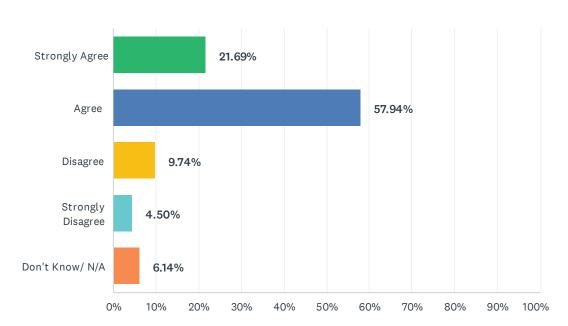




ANSWER CHOICES	RESPONSES	
Strongly Agree	8.11%	99
Agree	37.26%	455
Disagree	24.57%	300
Strongly Disagree	12.45%	152
Don't Know/ N/A	17.61%	215
TOTAL		1,221

Q24 I like my school.

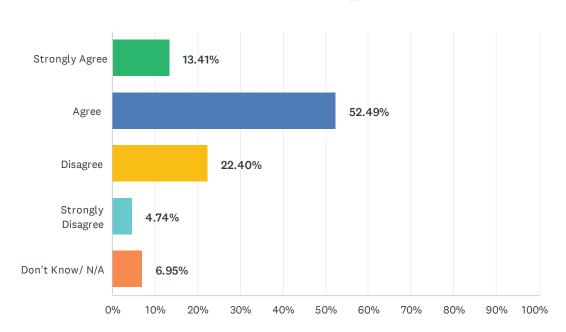
Answered: 1,222 Skipped: 283



ANSWER CHOICES	RESPONSES	
Strongly Agree	21.69%	265
Agree	57.94%	708
Disagree	9.74%	119
Strongly Disagree	4.50%	55
Don't Know/ N/A	6.14%	75
TOTAL	1,2	222

Q25 My teachers know me as an individual.

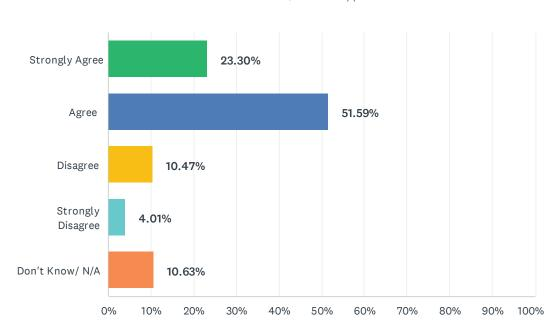




ANSWER CHOICES	RESPONSES	
Strongly Agree	13.41%	164
Agree	52.49%	642
Disagree	22.40%	274
Strongly Disagree	4.74%	58
Don't Know/ N/A	6.95%	85
TOTAL		1,223

Q26 I am proud to be a student at my school.

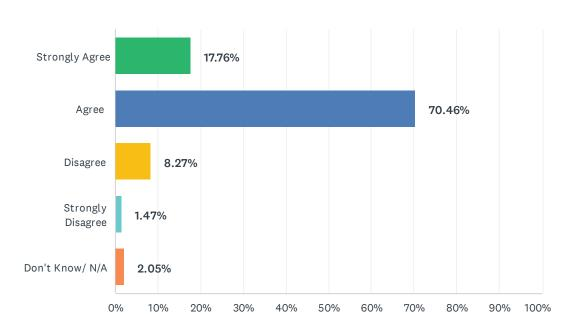




ANSWER CHOICES	RESPONSES	
Strongly Agree	23.30%	285
Agree	51.59%	631
Disagree	10.47%	128
Strongly Disagree	4.01%	49
Don't Know/ N/A	10.63%	130
TOTAL		1,223

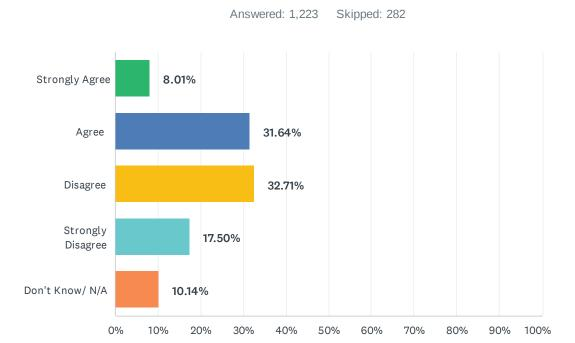
Q27 I am provided opportunities to collaborate with other students.





ANSWER CHOICES	RESPONSES
Strongly Agree	17.76% 217
Agree	70.46% 861
Disagree	8.27% 101
Strongly Disagree	1.47%
Don't Know/ N/A	2.05% 25
TOTAL	1,222

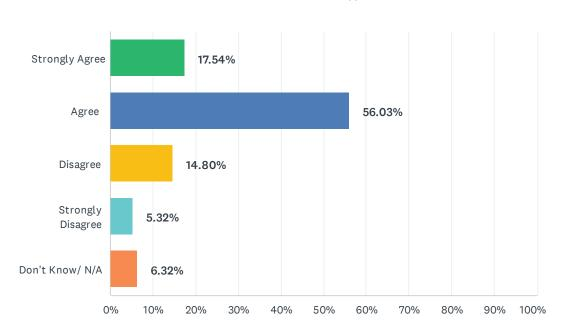
Q28 A counselor at school has explored post-high school career and educational paths with me.



ANSWER CHOICES	RESPONSES	
Strongly Agree	8.01%	98
Agree	31.64%	387
Disagree	32.71%	400
Strongly Disagree	17.50%	214
Don't Know/ N/A	10.14%	124
TOTAL		1,223

Q29 I feel I belong at my school.

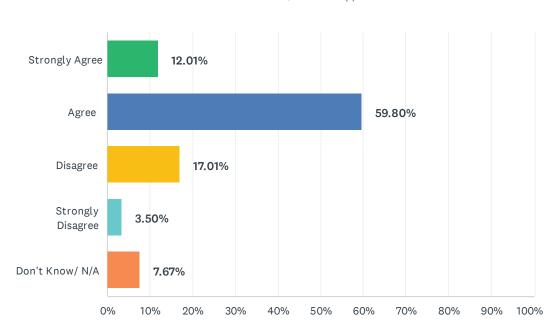
Answered: 1,203 Skipped: 302



ANSWER CHOICES	RESPONSES	
Strongly Agree	17.54%	211
Agree	56.03%	674
Disagree	14.80%	178
Strongly Disagree	5.32%	64
Don't Know/ N/A	6.32%	76
TOTAL		1,203

Q30 I feel valued by teachers and staff.

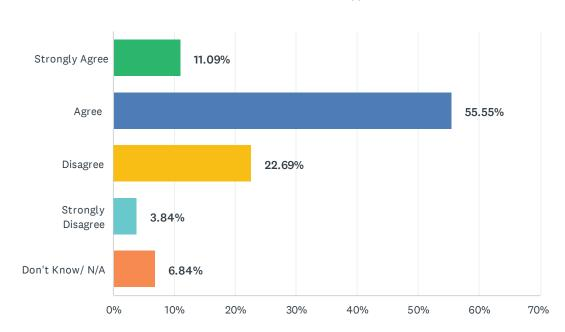




ANSWER CHOICES	RESPONSES	
Strongly Agree	12.01%	144
Agree	59.80%	717
Disagree	17.01%	204
Strongly Disagree	3.50%	42
Don't Know/ N/A	7.67%	92
TOTAL		1,199

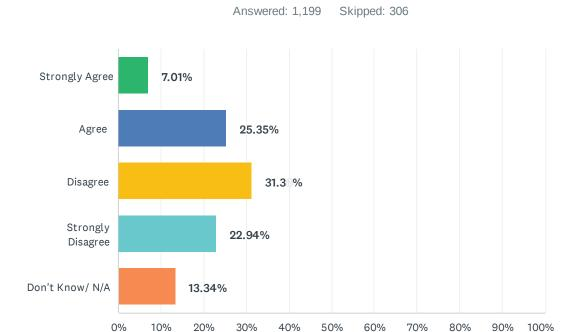
Q31 My classes include different perspectives on important topics.





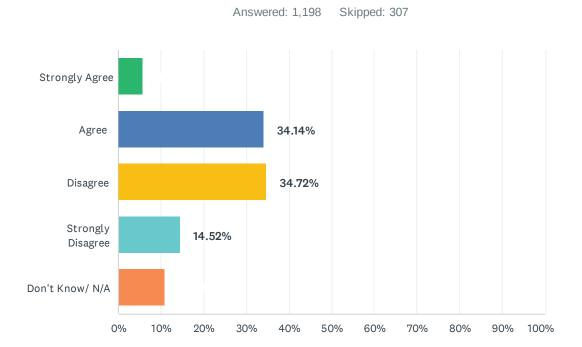
ANSWER CHOICES	RESPONSES	
Strongly Agree	11.09%	133
Agree	55.55%	666
Disagree	22.69%	272
Strongly Disagree	3.84%	46
Don't Know/ N/A	6.84%	82
TOTAL		1,199

Q32 Most students report to an adult on campus when something is harmful or offensive.



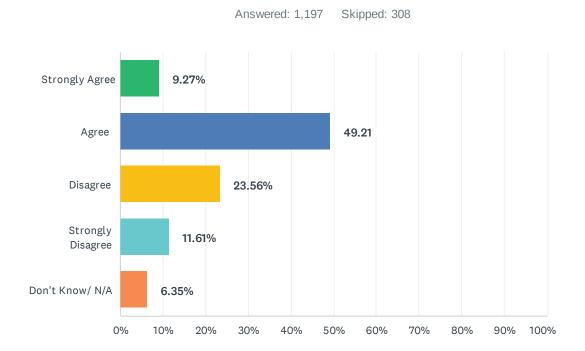
ANSWER CHOICES	RESPONSES	
Strongly Agree	7.01%	84
Agree	25.35%	304
Disagree	31.36%	376
Strongly Disagree	22.94%	275
Don't Know/ N/A	13.34%	160
TOTAL		1,199

Q33 Most students would say or do something to intervene when someone is being mistreated.



ANSWER CHOICES	RESPONSES	
Strongly Agree	5.76%	69
Agree	34.14%	409
Disagree	34.72%	416
Strongly Disagree	14.52%	174
Don't Know/ N/A	10.85%	130
TOTAL		1,198

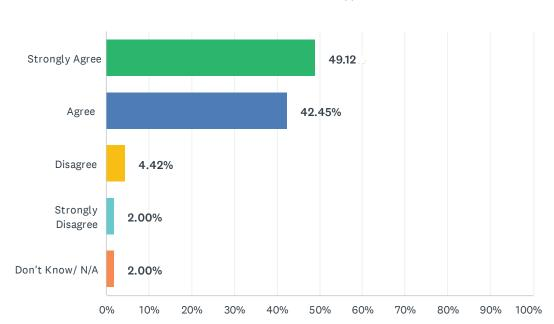
Q34 Students are aware when a comment or action could be offensive to others.



ANSWER CHOICES	RESPONSES	
Strongly Agree	9.27%	111
Agree	49.21%	589
Disagree	23.56%	282
Strongly Disagree	11.61%	139
Don't Know/ N/A	6.35%	76
TOTAL		1,197

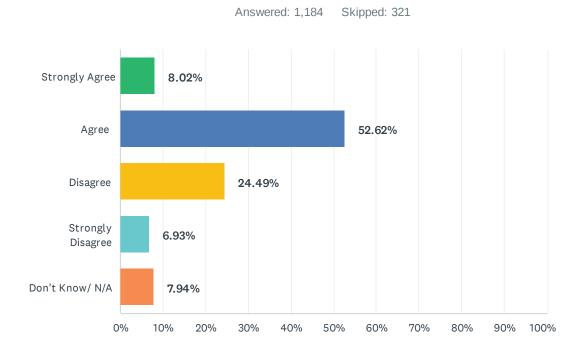
Q35 I have a group of students with whom I connect.





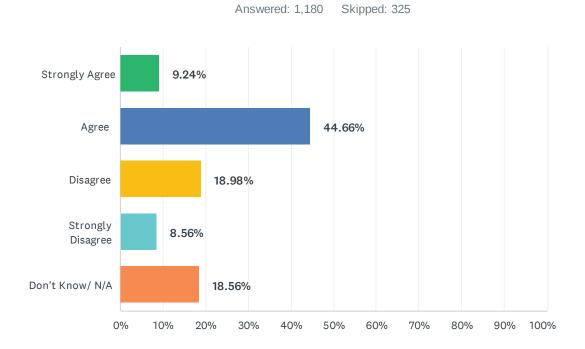
ANSWER CHOICES	RESPONSES	
Strongly Agree	49.12%	589
Agree	42.45%	509
Disagree	4.42%	53
Strongly Disagree	2.00%	24
Don't Know/ N/A	2.00%	24
TOTAL		1,199

Q36 Students treat each other with kindness and respect at school.



ANSWER CHOICES	RESPONSES	
Strongly Agree	8.02%	95
Agree	52.62%	623
Disagree	24.49%	290
Strongly Disagree	6.93%	82
Don't Know/ N/A	7.94%	94
TOTAL		1,184

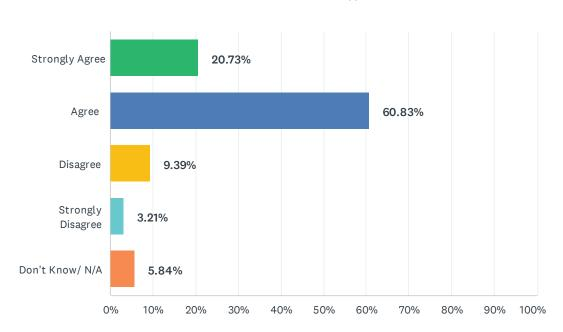
Q37 When threatening behavior between students arises, the school staff intervene appropriately.



ANSWER CHOICES	RESPONSES	
Strongly Agree	9.24%	109
Agree	44.66%	527
Disagree	18.98%	224
Strongly Disagree	8.56%	101
Don't Know/ N/A	18.56%	219
TOTAL		1,180

Q38 I feel safe at school.

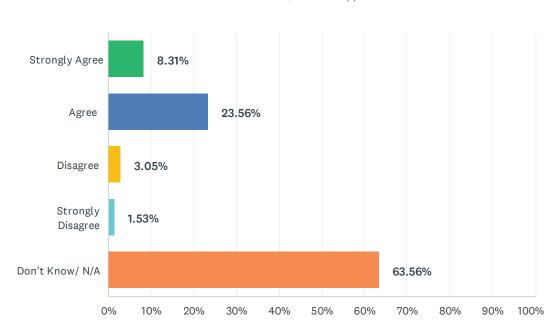
Answered: 1,182 Skipped: 323



ANSWER CHOICES	RESPONSES	
Strongly Agree	20.73%	245
Agree	60.83%	719
Disagree	9.39%	111
Strongly Disagree	3.21%	38
Don't Know/ N/A	5.84%	69
TOTAL		1,182

Q39 I feel safe when I am on my school bus.

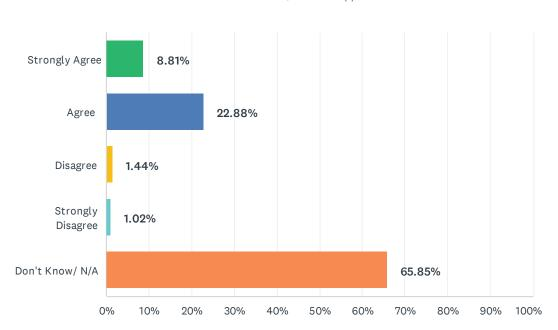




ANSWER CHOICES	RESPONSES	
Strongly Agree	8.31%	98
Agree	23.56%	278
Disagree	3.05%	36
Strongly Disagree	1.53%	18
Don't Know/ N/A	63.56%	750
TOTAL		1,180

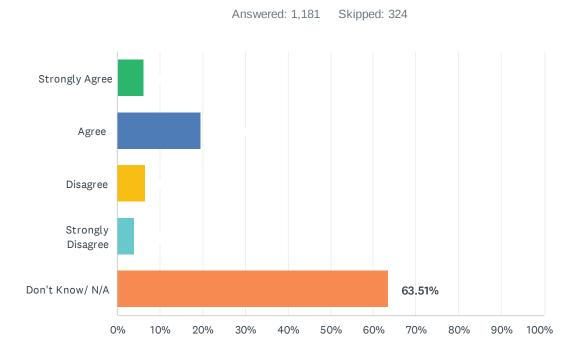
Q40 I feel safe while waiting at the school bus stop.





ANSWER CHOICES	RESPONSES	
Strongly Agree	8.81%	104
Agree	22.88%	270
Disagree	1.44%	17
Strongly Disagree	1.02%	12
Don't Know/ N/A	65.85%	777
TOTAL		1,180

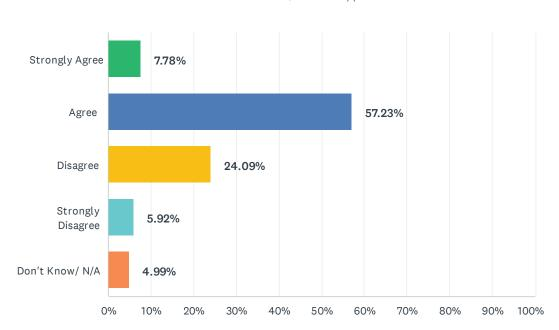
Q41 Students are kind and respectful on the bus.



ANSWER CHOICES	RESPONSES	
Strongly Agree	6.27%	74
Agree	19.56%	231
Disagree	6.69%	79
Strongly Disagree	3.98%	47
Don't Know/ N/A	63.51%	750
TOTAL		1,181

Q42 Students respect teachers at this school.

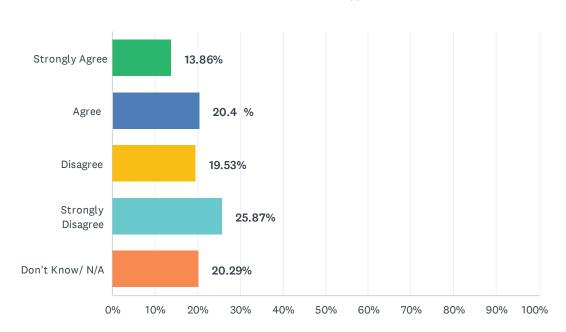




ANSWER CHOICES	RESPONSES	
Strongly Agree	7.78%	92
Agree	57.23%	677
Disagree	24.09%	285
Strongly Disagree	5.92%	70
Don't Know/ N/A	4.99%	59
TOTAL		1,183

Q43 Students do not use alcohol and drugs at school.

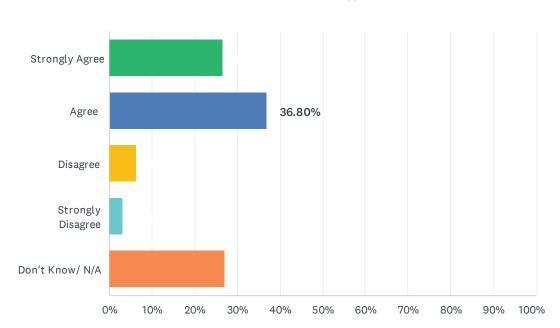




ANSWER CHOICES	RESPONSES	
Strongly Agree	13.86%	164
Agree	20.46%	242
Disagree	19.53%	231
Strongly Disagree	25.87%	306
Don't Know/ N/A	20.29%	240
TOTAL		1,183

Q44 Students do not bring weapons to campus.



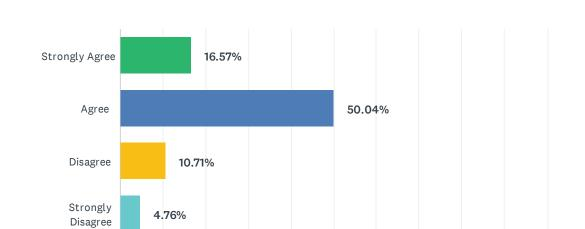


ANSWER CHOICES	RESPONSES	
Strongly Agree	26.57%	314
Agree	36.80%	435
Disagree	6.35%	75
Strongly Disagree	3.30%	39
Don't Know/ N/A	26.99%	319
TOTAL		1,182

Q45 The school's safety protocols and emergency plans are effective and appropriate.

Skipped: 328

90% 100%



40%

50%

60%

70%

80%

17.93%

30%

20%

Don't Know/ N/A

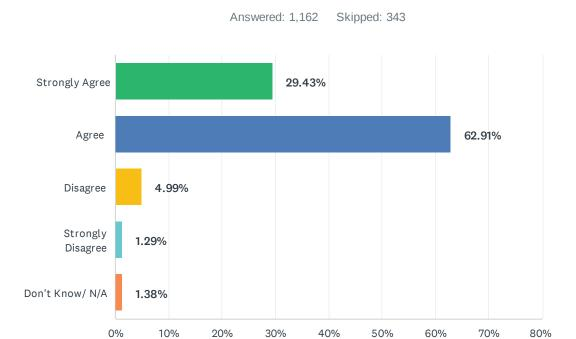
0%

10%

Answered: 1,177

ANSWER CHOICES	RESPONSES	
Strongly Agree	16.57%	195
Agree	50.04%	589
Disagree	10.71%	126
Strongly Disagree	4.76%	56
Don't Know/ N/A	17.93%	211
TOTAL		1,177

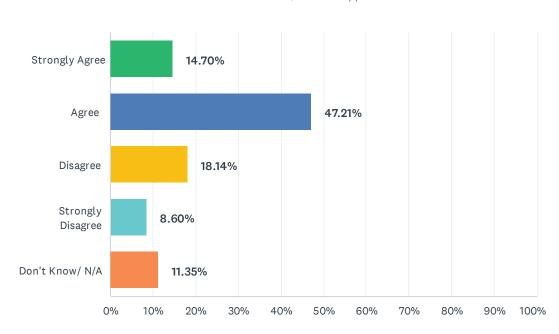
Q46 I have the instructional materials, resources and technology I need for my classes.



ANSWER CHOICES	RESPONSES	
Strongly Agree	29.43%	342
Agree	62.91%	731
Disagree	4.99%	58
Strongly Disagree	1.29%	15
Don't Know/ N/A	1.38%	16
TOTAL		1,162

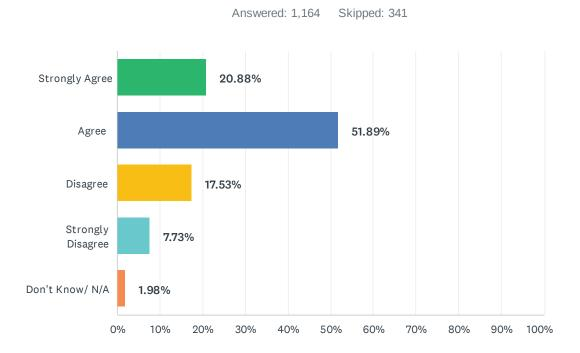
Q47 Healthy food is served at this school.





ANSWER CHOICES	RESPONSES
Strongly Agree	14.70% 171
Agree	47.21% 549
Disagree	18.14% 211
Strongly Disagree	8.60% 100
Don't Know/ N/A	11.35% 132
TOTAL	1,163

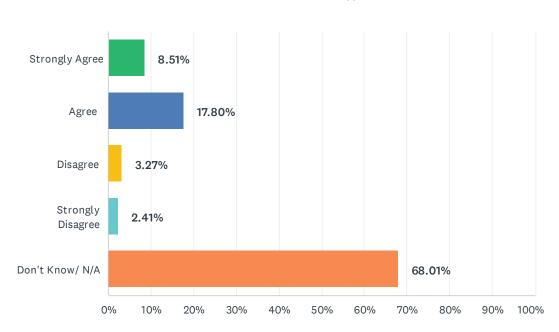
Q48 My school is clean and well-maintained (air conditioning and heat work, adequate lighting, grounds kept in order, etc.).



ANSWER CHOICES	RESPONSES	
Strongly Agree	20.88%	243
Agree	51.89%	604
Disagree	17.53%	204
Strongly Disagree	7.73%	90
Don't Know/ N/A	1.98%	23
TOTAL		1,164

Q49 My school bus is on time most days.

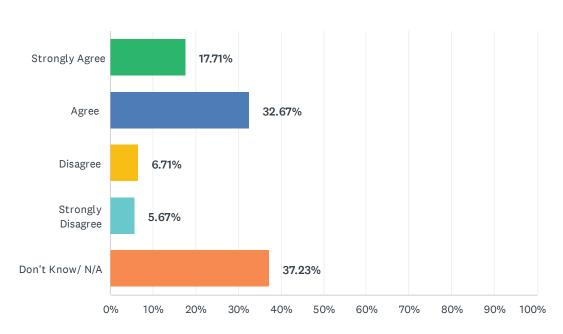




ANSWER CHOICES	RESPONSES	
Strongly Agree	8.51%	99
Agree	17.80%	207
Disagree	3.27%	38
Strongly Disagree	2.41%	28
Don't Know/ N/A	68.01%	791
TOTAL		1,163

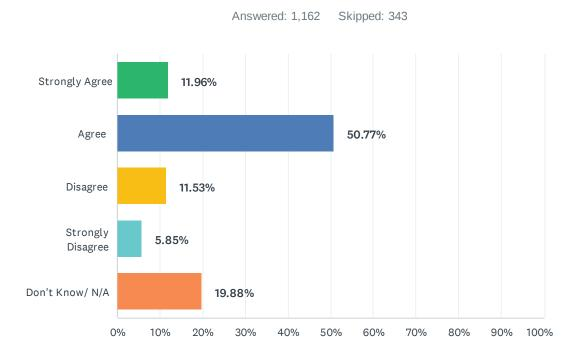
Q50 The school librarian assists in finding resources and reading materials.





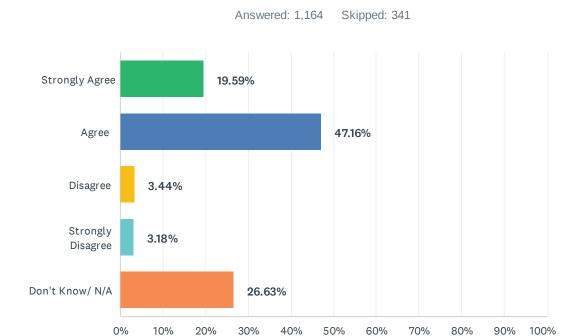
ANSWER CHOICES	RESPONSES	
Strongly Agree	17.71%	206
Agree	32.67%	380
Disagree	6.71%	78
Strongly Disagree	5.67%	66
Don't Know/ N/A	37.23%	433
TOTAL		1,163

Q51 My school counselors are available to help me with issues that arise at school.



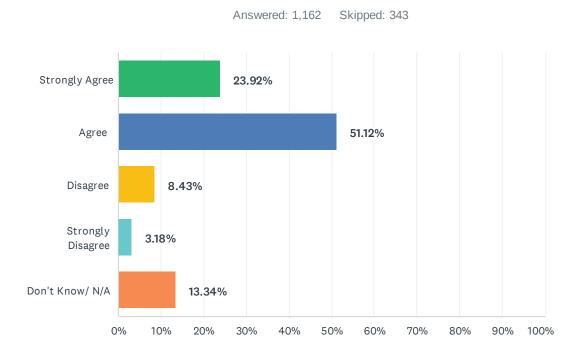
ANSWER CHOICES	RESPONSES
Strongly Agree	11.96% 139
Agree	50.77% 590
Disagree	11.53% 134
Strongly Disagree	5.85% 68
Don't Know/ N/A	19.88% 231
TOTAL	1,162

Q52 The school nurse attends to student health issues at school.



ANSWER CHOICES	RESPONSES	
Strongly Agree	19.59%	228
Agree	47.16%	549
Disagree	3.44%	40
Strongly Disagree	3.18%	37
Don't Know/ N/A	26.63%	310
TOTAL		1,164

Q53 I feel I am safe because of the security team at WHS.



ANSWER CHOICES	RESPONSES	
Strongly Agree	23.92%	278
Agree	51.12%	594
Disagree	8.43%	98
Strongly Disagree	3.18%	37
Don't Know/ N/A	13.34%	155
TOTAL	1,	,162

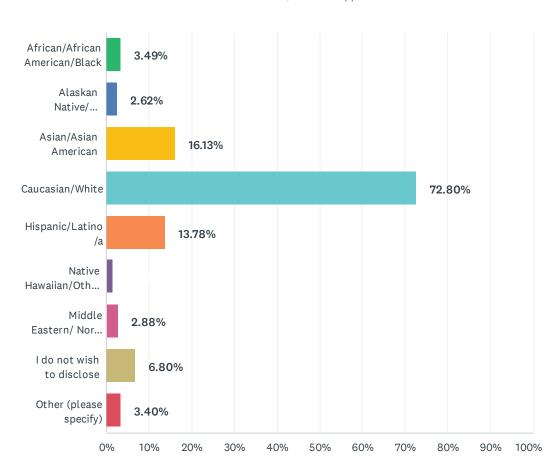
Q54 Is there anything else you would like to tell us about your experiences this school year?

Answered: 760 Skipped: 745

Due to the personal and identifiable information the open-ended survey comments contain, we will not share them publicly. Instead, we are sharing the predetermined responses that provide quantifiable data that allows for easier analysis and comparison.

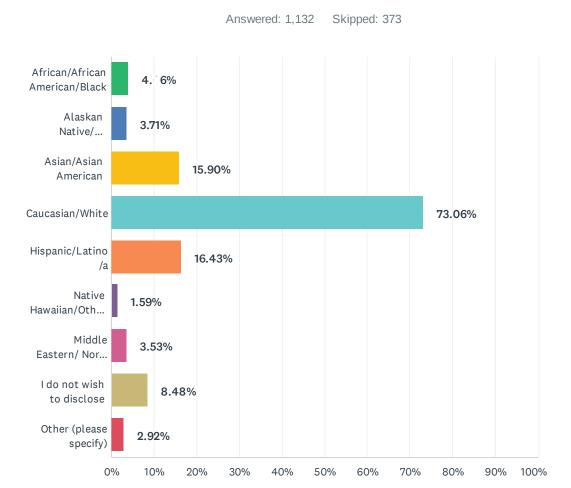
Q55 What is your race/ethnicity? (Check all that apply.)





ANSWER CHOICES	RESPONSES	
African/African American/Black	3.49%	40
Alaskan Native/ Indigenous/ Native American	2.62%	30
Asian/Asian American	16.13%	185
Caucasian/White	72.80%	835
Hispanic/Latino/a	13.78%	158
Native Hawaiian/Other Pacific Islander	1.39%	16
Middle Eastern/ North African	2.88%	33
I do not wish to disclose	6.80%	78
Other (please specify)	3.40%	39
Total Respondents: 1,147		

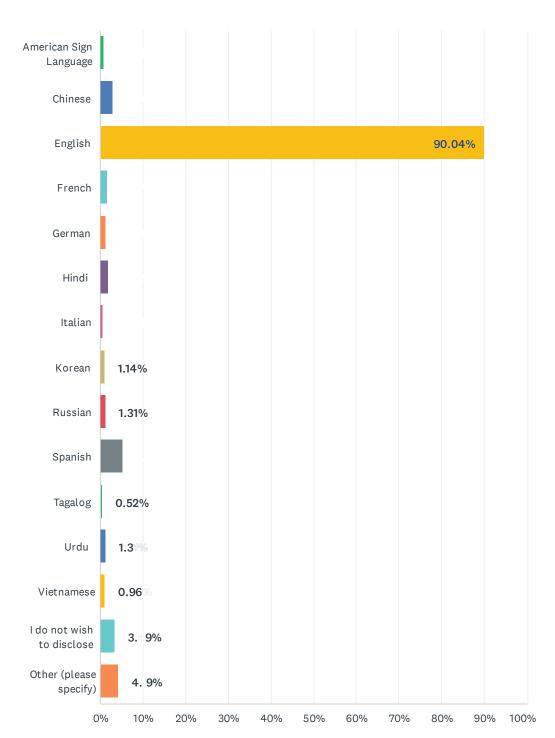
Q56 What racial/ ethnic groups are represented in your immediate family? (Check all that apply.)



ANSWER CHOICES	RESPONSES	
African/African American/Black	4.06%	46
Alaskan Native/ Indigenous/ Native American	3.71%	42
Asian/Asian American	15.90%	180
Caucasian/White	73.06%	827
Hispanic/Latino/a	16.43%	186
Native Hawaiian/Other Pacific Islander	1.59%	18
Middle Eastern/ North African	3.53%	40
I do not wish to disclose	8.48%	96
Other (please specify)	2.92%	33
Total Respondents: 1,132		

Q57 What is the primary language spoken in your home?



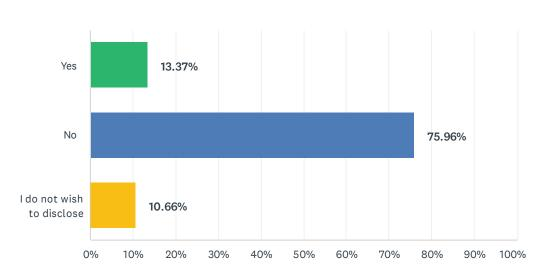


Student Climate Survey 2022

ANSWER CHOICES	RESPONSES	
American Sign Language	0.79%	9
Chinese	3.06%	35
English	90.04%	1,031
French	1.66%	19
German	1.22%	14
Hindi	1.92%	22
Italian	0.70%	8
Korean	1.14%	13
Russian	1.31%	15
Spanish	5.41%	62
Tagalog	0.52%	6
Urdu	1.31%	15
Vietnamese	0.96%	11
I do not wish to disclose	3.49%	40
Other (please specify)	4.19%	48
Total Respondents: 1,145		

Q58 Do you identify as a member of the LGBTQ community?

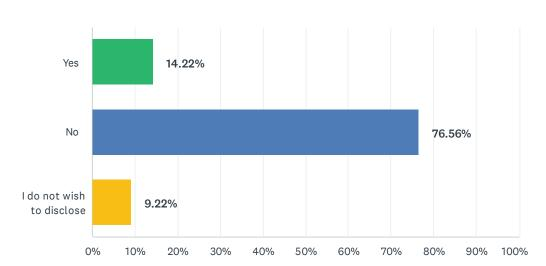




ANSWER CHOICES	RESPONSES
Yes	13.37% 153
No	75.96% 869
I do not wish to disclose	10.66% 122
TOTAL	1,144

Q59 Does a member of your immediate family identify as LGBTQ?

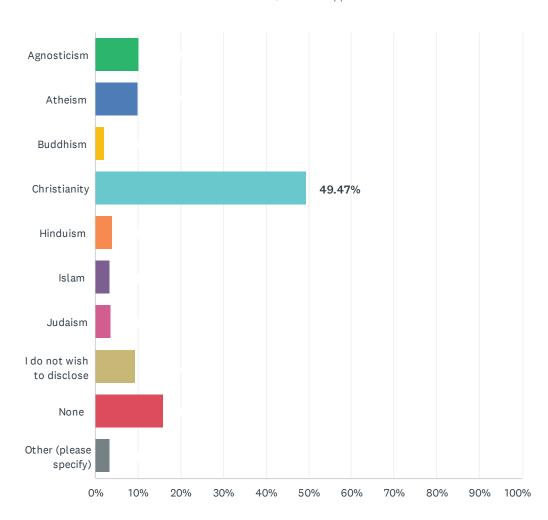




ANSWER CHOICES	RESPONSES	
Yes	14.22%	162
No	76.56%	872
I do not wish to disclose	9.22%	105
TOTAL	1,	139

Q60 What is your religious affiliation?

Answered: 1,142 Skipped: 363

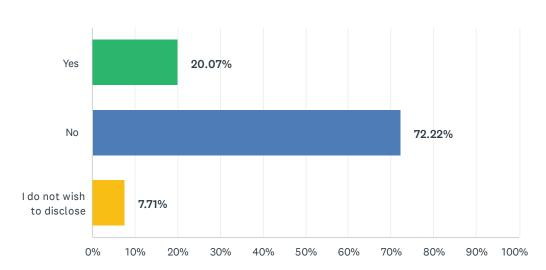


Student Climate Survey 2022

ANSWER CHOICES	RESPONSES	
Agnosticism	10.25%	117
Atheism	10.07%	115
Buddhism	2.10%	24
Christianity	49.47%	565
Hinduism	4.03%	46
Islam	3.42%	39
Judaism	3.59%	41
I do not wish to disclose	9.37%	107
None	16.02%	183
Other (please specify)	3.42%	39
Total Respondents: 1,142		

Q61 Do you identify as a person with a disability (learning disability, physical disability, etc.)?





ANSWER CHOICES	RESPONSES	
Yes	20.07% 22	29
No	72.22% 82	24
I do not wish to disclose	7.71%	88
TOTAL	1,14	41