



### Dresden FY24 Budget

March 2 2023

**Discussion topics** 

**Budget Summary** 

**Richmond Middle School** 

Hanover High School

**District Wide** 

**Revenue & Net Assessment** 

**Progress Report** 

### **Budget Summary**

### Routine Dresden FY24 budget warrant articles total \$31.11M

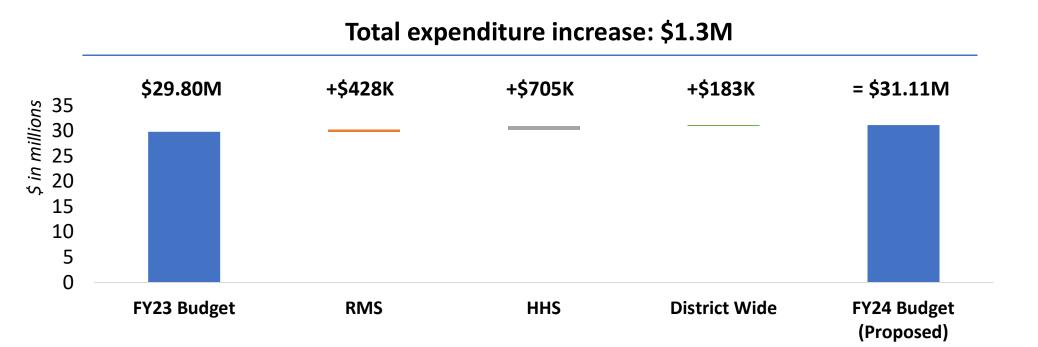
#### Warrant Article 2: \$11,967

Shall the District determine and fix the salaries of School District officers as follows: School Board members \$700 per member with additional \$300 for School Board Chair; School District Treasurer \$2,567; School District Clerk \$500; and School District Moderator \$200 in accordance with Article V-A of the NH/VT Interstate School Compact, and further raise and appropriate the amount of Eleven Thousand, Nine Hundred Sixty-Seven Dollars (**\$11,967**) to fund these salaries?

### Warrant Article 4: \$31,099,509

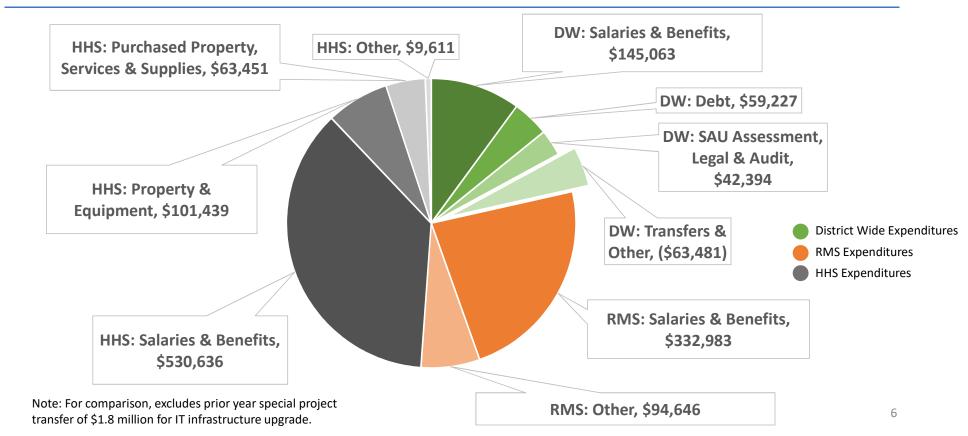
Shall the District raise and appropriate the amount of Thirty-One Million, Ninety-Nine Thousand, Five Hundred and Nine Dollars (**\$31,099,509**), for the support of schools, for the payment of salaries for the teachers and other school employees, school district officials, and agents, and for the payment of the statutory obligations of the District for the 2023-24 fiscal year? This sum does not include the sums appropriated in any of the other articles

### Dresden FY24 budget is proposed to increase 4.42% or \$1.3M




Note: Budget includes warrant articles 2 and 4, and excludes expenditures associated with Service Staff negotiations (warrant article 3). Figures are rounded.

## Most of increase is due to inflationary pressure or previously contracted district agreements



### Total expenditure increase: \$1.3M

## Dresden enrollment is expected to be higher at HHS and lower at RMS, more tuition students compared to FY23 actual

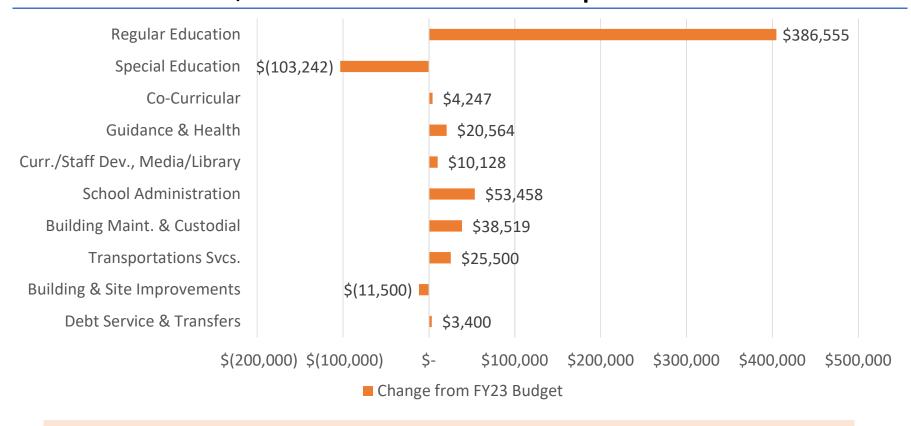


**Projected FY24 Dresden Enrollment** 



### **Richmond Middle School**

# RMS is projected to require fewer Special Education resources with attrition and restructuring, most changes due to salary & benefits \$428K total increase in RMS expenditures



FY24 RMS Budget Total: \$8.92M +\$428K or +5.03% vs FY23

9

## Health insurance rate increase of 13% is one of the most significant changes to RMS expenditures

#### Significant changes to RMS expenditures

Salaries: Contracted union wage increase, 2.5% COLA non-union base, (1.8) total FTE decrease	+\$153,621
Benefits: 13% health insurance rate increase and election changes, small NHRS rate decrease	+\$136,472
Retirees: Health insurance adjustments (election and rate)	+\$22,333
Reg Ed: Continuation of RMS best interest placement	+\$40,700
Reg Ed: Grade 8 Immersion field trips to NYC/Spanish or Montreal/French (rest paid by fees/donations)	+\$25,000
Building Maint./Custodial: Supplies and utilities inflation	+\$15,850
Technology: Equipment purchased in FY23	-\$11,293
Building & Site Improvements: Purchased property services	-\$11,500

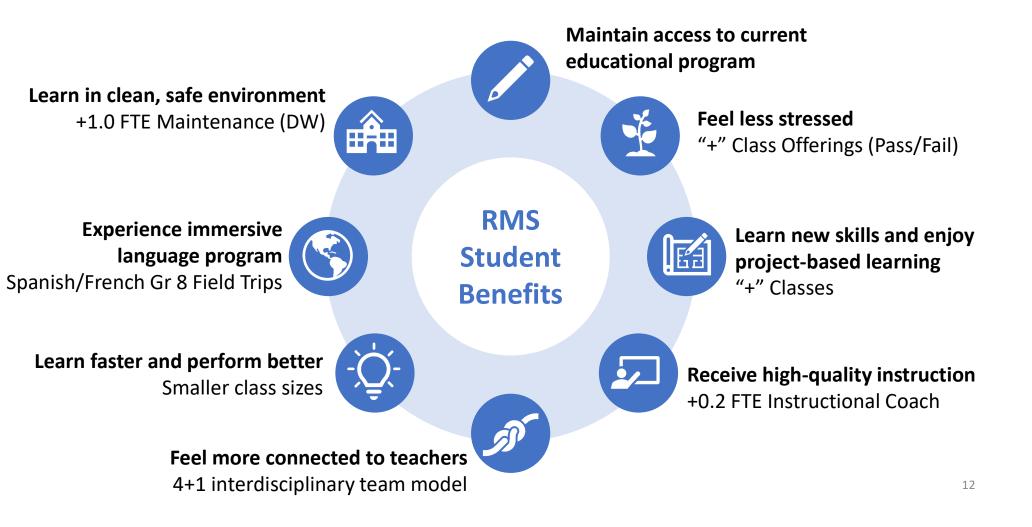
Significant Changes (see above)	+\$372K
+ Other Changes: New English, Art, Math (IM) materials, "+" classes (Gr 7 & 8) and others	+\$56K
Total RMS Expenditure Change vs FY23 Budget	\$428K

### RMS plans a net 1.80 FTE staffing decrease for FY24

	Increase	Decrease	Total FY24 Proposed Budget	
Certified Staff	+ <b>1.00</b> Reg Ed Teachers	None	46.70 FTEs + 1.00	
Other Staff	None	- <b>2.80</b> Special Ed. Aides	28.18 FTEs - 2.80	
Total Staff			74.88 FTEs - 1.80	
Note: 0.2 FTE Reg Ed Teachers to be funded with Title II grants for Instructional Coach				

### **RMS Full-time equivalent (FTE) change vs FY23 Budget**

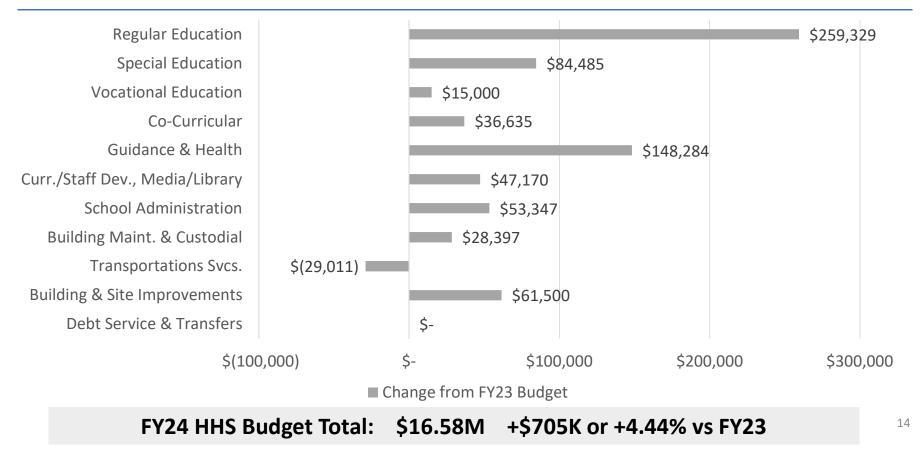
### **RMS budget proposal offers many educational benefits**





### Hanover High School

## With growing enrollment, HHS plans for a \$705K or 4.4% growth in budget expenditures, despite 1.0 FTE decrease



**\$705K total increase in HHS expenditures** 

## Aside from salary and benefits, HHS plans to replace classroom furniture and rebuild firebox in woodchip plant

#### Significant changes to HHS expenditures

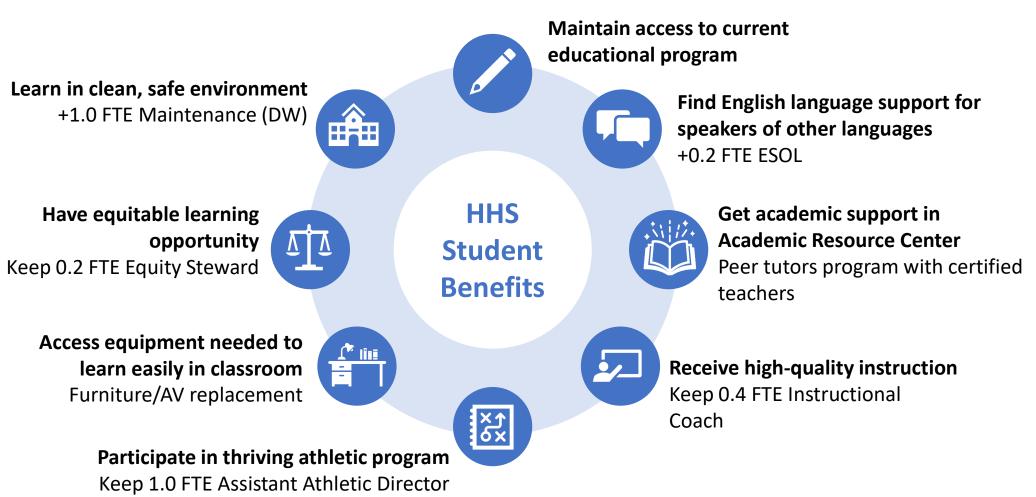
<ul> <li>Salaries: Union wage increase, 2.5% COLA non-union base, (1.0) total FTE decrease</li> <li>Benefits: 13% health rate increase and election changes, small NHRS rate decrease</li> <li>Retirees: 1 additional retirement (salary and benefits)</li> <li>Reg Ed: Classroom furniture and ed. equipment to baseline standard, begin replacement cycle</li> <li>Building Improvements: Rebuild firebox in woodchip plant</li> <li>Building/Custodial: Supplies and utilities (propane, electricity, heating fuels) inflation</li> <li>Transportation: Reduced some athletic and sending school bus transportation</li> </ul>	+\$310,086 +\$196,261 +\$24,289 +\$112,211 +\$79,000 +\$29,675 -\$29,011
Significant Changes (see above)	+\$722K
+ Other Changes	-\$17K
<b>Total HHS Expenditure Change vs FY23 Budget</b>	<b>\$705K</b>

### Various FTE changes at HHS results in net 1 FTE loss in total staffing

	Increase	Decrease	Total FY24 Proposed Budget
Certified Staff	+ 0.10 Special Ed. Therapists + 0.20 ESOL + 0.80 Guidance Counselors	- <b>1.10</b> Reg Ed Teachers	75.41 FTEs No change
Other Staff	+ 0.05 Reg Ed Assts	- 0.05 Media Assts - 1.00 Special Ed Assts	49.59 FTEs -1.00
Total Staff			125.00 FTEs -1.00

#### HHS Full-time equivalent (FTE) change vs FY23 Budget

16



### HHS budget proposal offers many educational benefits

17

### **District Wide**

## Changes in SAU 70 assessment and hiring in Building & Grounds impact the District Wide expenditures

**Regular Education** \$(6,321) School Board & Superintendent Services \$42,445 School Administration \$125 Building & Grounds Maint./Custodial \$154,053 Debt Service & Transfers \$(7,099) \$(100,000) Ś-\$100,000 \$200,000 Change from FY23 Budget Note: Excludes warrant article 3 FY24 District Wide Budget Total: \$5.61M +\$183K or +3.38% vs FY23 (Service Staff negotiations).

\$183K total increase in District Wide expenditures

19

## Adding one maintenance employee enables SAU 70 to provide service equal to one staff member per school building

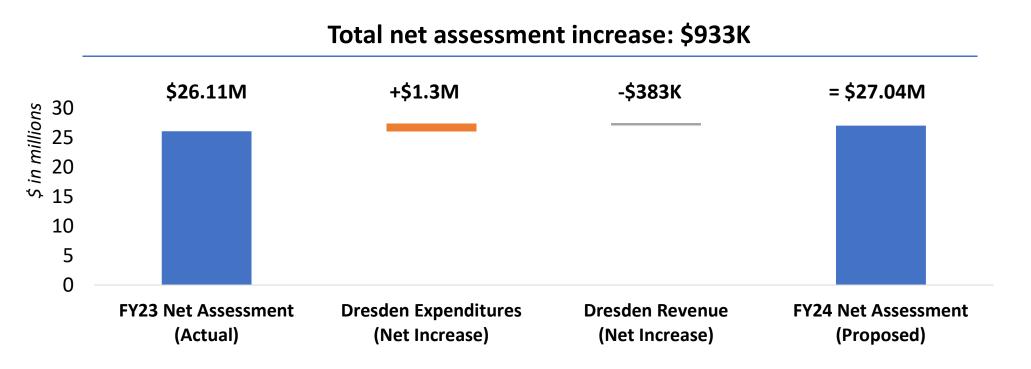
#### Significant changes to District Wide expenditures

<ul> <li>Salaries: Contracted union wage increase, 2.5% COLA non-union base, +1.0 Maintenance FTE</li> <li>Benefits: 13% health insurance rate increase and election changes, small NHRS rate decrease</li> <li>SAU 70: Dresden share of SAU 70 Services Assessment</li> <li>Building &amp; Grounds: General insurance premium</li> <li>Debt: No changes to debt schedule</li> <li>Retirees: Final retiree payment completed in FY23 (salary/benefit)</li> </ul>	+\$70,857 +\$82,412 +\$42,394 +\$7,490 -\$7,099 -\$8,206
Significant Changes (see above)	+\$188K
+ Other Changes	-\$5K
Total District Wide Expenditure Change vs FY23 Budget	<b>\$183K</b>

Note: Excludes considerations for service staff negotiations.

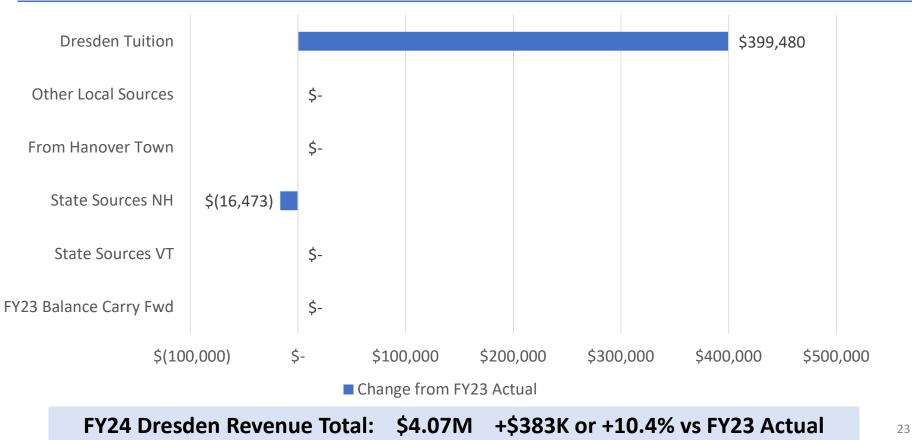
### Revenue & Net Assessment

## With more revenue projected, Dresden FY24 net assessment is proposed to increase 3.54% or \$933K from FY23 actual



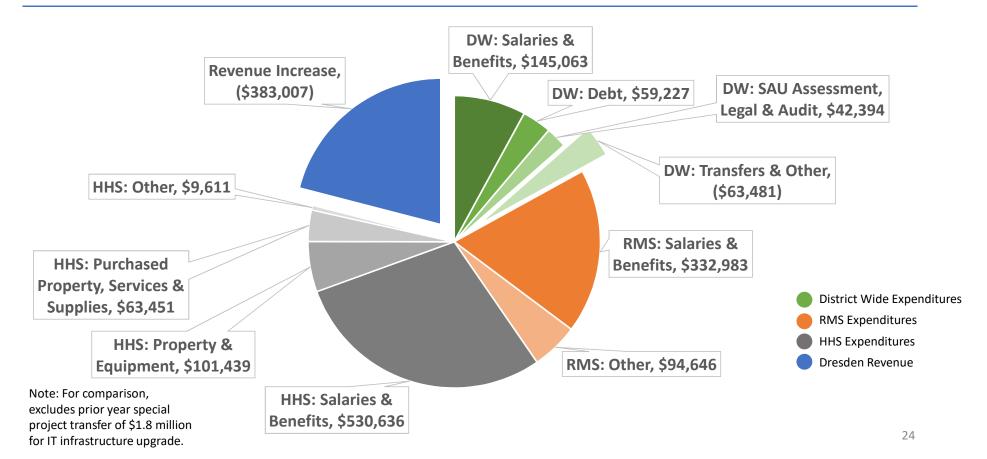
Note: Budget expenditure includes warrant article 2 (officer salaries) and 5 (general budget). Excludes warrant article 3 (service staff negotiations). Figures are rounded.

### More tuition students push total Dresden revenue higher by 10.4%



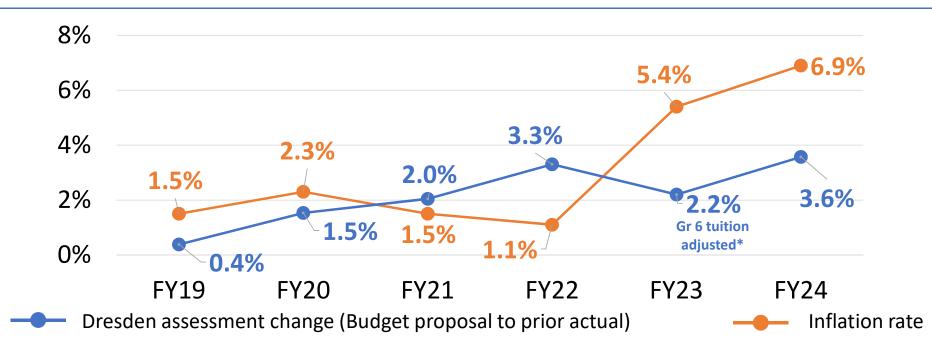
#### \$383K increase in Dresden revenue

### Increase in revenue reduces total Dresden assessment



#### Allocation of \$933K increase in FY24 Dresden net assessment

### Dresden assessment growth has been near or below inflation

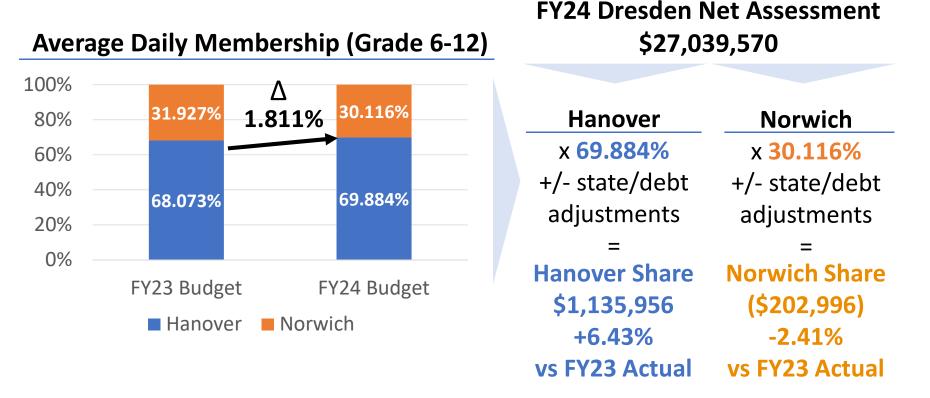


**Dresden Net Assessment Growth vs Inflation** 

Note: Inflation is 12-month average CPI-Northeast as of October of budget building year.

\*FY23 adjusted for new methodology. FY23 was first year that Gr 6 tuition (~\$3M) would be paid as part of the ADM split between Hanover-Norwich (below the Net Assessment line) instead of as Dresden revenue (included in the Net Assessment). FY23 has been adjusted to account for this one-time change and a more accurate representation would be a 2.2% increase yoy.

### Net assessment is shared between Hanover and Norwich taxpayers based on student enrollment, swing to Hanover in FY24



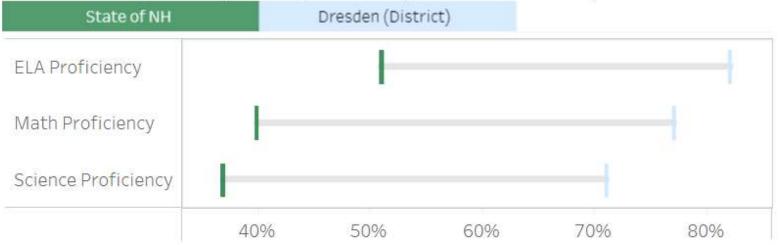
Note: Beginning in FY23 Budget, Hanover Grade 6 has been designated as Dresden ADM students.

### Dresden Progress Report

### Dresden students achieve far above NH state average in English, Math and Science

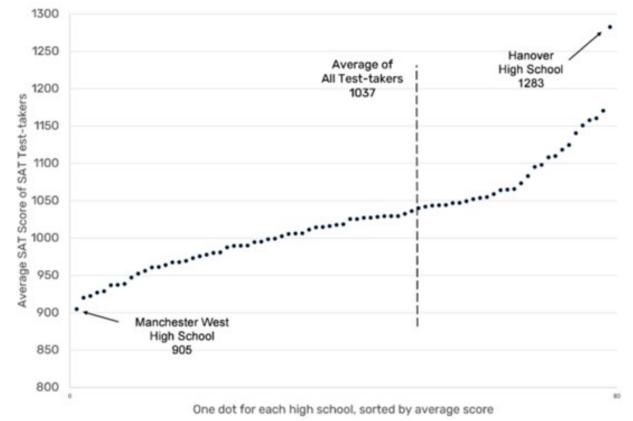
#### **FY22** Dresden Student Achievement

Proficiency as compared with the district (including all schools in the district) as well as the state of NH (including all schools) across all three subject areas.



Source: Department of Education

### HHS students score highest average SAT scores in New Hampshire



#### 2018-2020 Average SAT scores by NH public high school

Source: NH Department of Education

## Hanover High School awarded 2022 National Blue Ribbon School, only high school in New Hampshire




- Nominated as Exemplary High Performing Schools
- One of only 41 public and <u>non-public</u> high schools in country recognized, only high school in New Hampshire

Source: US Department of Education

### **RMS Grade 6 brain projects**



### RMS "real world" math at Foxborough







### Thank you for supporting our students