

TOMBALL ISD

2021-22 Total Student Enrollment: 20,184 Schools: 21

 \equiv

ADDRESS:

310 S Cherry St, Tomball, TX 77375

PHONE:

(281) 357-3100

PROFILE PE	ERFORMANCE Y FINANCE SCHOOLS PARENT RESOURCES COMPARE	PDF REPORTS Y
Canyon Pointe Elem	13002 Northpointe Blvd, Tomball, TX 77377 Prekindergarten - Grade 4	A
Creekside Forest Ele	5949 Creekside Forest Dr, The Woodlands, TX 77389 Kindergarten - Grade 5	A
Creekside Park JH	8711 Creekside Green Dr, The Woodlands, TX 77375 Grade 6 - Grade 8	A
Creekview Elem	8877 W New Harmony, The Woodlands, TX 77375 Kindergarten - Grade 5	Α
Decker Prairie Elem	27427 Decker Prairie-Rosehill, Magnolia, TX 77355 Early Education - Grade 4	В
Grand Lakes JH	20247 Cypress Rosehill Rd, Tomball, TX 77377 Grade 7 - Grade 8	Α
Grand Oaks Elem	20241 Cypress Rosehill, Tomball, TX 77377 Early Education - Grade 4	Α
<u>Lakewood Elem</u>	15614 Gettysburg, Tomball, TX 77377 Early Education - Grade 4	Α
Northpointe Int	11855 Northpointe Blvd, Tomball, TX 77377 Grade 5 - Grade 6	Α
Oakcrest Int	18202 Shaw Rd, Cypress, TX 77429 Grade 5 - Grade 6	Α
Rosehill Elem	17950 Waller Tomball Rd, Tomball, TX 77377 Early Education - Grade 4	В
Timber Creek Elem	8455 Creekside Green Dr, The Woodlands, TX 77389 Kindergarten - Grade 5	А
Tomball Elem	1110 Inwood, Tomball, TX 77375 Early Education - Grade 4	В
Tomball HS	30330 Quinn Rd, Tomball, TX 77375 Grade 9 - Grade 12	А
Tomball Int	723 W Main St, Tomball, TX 77375 Grade 5 - Grade 6	A
Tomball JH	30430 Quinn Rd, Tomball, TX 77375 Grade 7 - Grade 8	В
Tomball Memorial HS	19100 Northpointe Ridge Ln, Tomball, TX 77377 Grade 9 - Grade 12	Α
Tomball Star Acaden	ny. 30330 Quinn Rd, Tomball, TX 77375 Grade 9 - Grade 12	A
Wildwood Elem	13802 Northpointe Blvd, Tomball, TX 77377 Early Education - Grade 4	А
Willow Creek Elem	18302 N Eldridge Pkwy, Tomball, TX 77377 Kindergarten - Grade 4	A
Willow Wood JH	11770 Gregson Rd, Tomball, TX 77377 Grade 7 - Grade 8	A



Texas Education Agency 1701 N. Congress Avenue Austin, Texas, 78701 (512) 463-9734 Map | Site Policies | Sitemap Compact with Texans
Complaints
ESC's
Equal Educational Opportunity

Frequently Asked Questions
Governor's Committee On People
With Disabilities
Homeland Security
Military Families

Fraud Hotline

Public Information Requests
State of Texas
Texas Legislature
Texas Veterans Portal
Trail
Where Our Money Goes

Texas Education Agency 2021-22 Preliminary School Report Card **CANYON POINTE EL (101921111)**

Accountability Rating



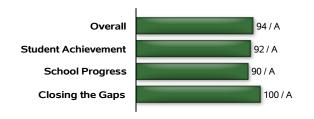
CANYON POINTE EL earned an A (90-100) for exemplary performance by serving most students well, encouraging high academic achievement and/or appropriate academic growth for almost all students, and preparing most students for eventual success in college, a career, or the military.

School Information

District Name: TOMBALL ISD Campus Type: Elementary **Total Students:** 786 PK - 04 Grade Span:

For more information about this campus, see: https://TXSchools.gov

State accountability ratings are based on three domains: Student Achievement, School Progress, and Closing the Gaps. The graph below provides summary results for CANYON POINTE EL. Scores are scaled from 0 to 100 to align with letter grades.



Distinction Designations

- ✓ ELA/Reading
- Mathematics
- ✓ Comparative Closing the Gaps
 ✓ Postsecondary Readiness
- X Comparative Academic Growth

Texas Education Agency 2021-22 Preliminary School Report Card **CREEKSIDE FOREST EL (101921112)**

Accountability Rating



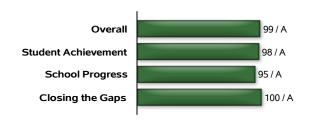
CREEKSIDE FOREST EL earned an A (90-100) for exemplary performance by serving most students well, encouraging high academic achievement and/or appropriate academic growth for almost all students, and preparing most students for eventual success in college, a career, or the military.

School Information

District Name: TOMBALL ISD Campus Type: Elementary **Total Students:** 568 KG - 05 Grade Span:

For more information about this campus, see: https://TXSchools.gov

State accountability ratings are based on three domains: Student Achievement, School Progress, and Closing the Gaps. The graph below provides summary results for CREEKSIDE FOREST EL. Scores are scaled from 0 to 100 to align with letter grades.



Distinction Designations

Campuses that earn a rating of A-C are eligible for as many as seven distinction designations, or awards for outstanding performance.

- ELA/Reading
- Mathematics

Science

- Comparative Academic Growth
- Comparative Closing the Gaps

 Postsecondary Readiness

Texas Education Agency 2021-22 Preliminary School Report Card CREEKSIDE PARK J H (101921044)

Accountability Rating



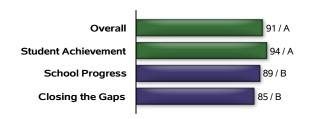
CREEKSIDE PARK J H earned an A (90-100) for exemplary performance by serving most students well, encouraging high academic achievement and/or appropriate academic growth for almost all students, and preparing most students for eventual success in college, a career, or the military.

School Information

District Name: TOMBALL ISD
Campus Type: Middle School
Total Students: 1,076
Grade Span: 06 - 08

For more information about this campus, see: https://TXSchools.gov

State accountability ratings are based on three domains: Student Achievement, School Progress, and Closing the Gaps. The graph below provides summary results for CREEKSIDE PARK J H. Scores are scaled from 0 to 100 to align with letter grades.



Distinction Designations

- ✓ Postsecondary Readiness
- X Mathematics
- X Social Studies
- X Comparative Closing the Gaps
- X ELA/Reading
- X Science
- X Comparative Academic Growth

Texas Education Agency 2021-22 Preliminary School Report Card CREEKVIEW EL (101921115)

Accountability Rating



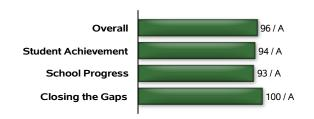
CREEKVIEW EL earned an A (90-100) for exemplary performance by serving most students well, encouraging high academic achievement and/or appropriate academic growth for almost all students, and preparing most students for eventual success in college, a career, or the military.

School Information

District Name: TOMBALL ISD
Campus Type: Elementary
Total Students: 1,014
Grade Span: KG - 05

For more information about this campus, see: https://TXSchools.gov

State accountability ratings are based on three domains: Student Achievement, School Progress, and Closing the Gaps. The graph below provides summary results for CREEKVIEW EL. Scores are scaled from 0 to 100 to align with letter grades.



Distinction Designations

Campuses that earn a rating of A-C are eligible for as many as seven distinction designations, or awards for outstanding performance.

✓ Comparative Closing the Gaps

X ELA/Reading

Mathematics X Science

X Comparative Academic Growth X Postsecondary Readiness

Texas Education Agency 2021-22 Preliminary School Report Card DECKER PRAIRIE EL (101921102)

Accountability Rating

B

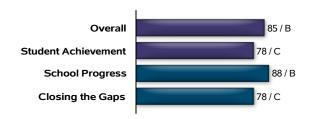
DECKER PRAIRIE EL earned a B (80-89) for recognized performance by serving many students well and encouraging high academic achievement and/or appropriate academic growth for most students.

School Information

District Name: TOMBALL ISD
Campus Type: Elementary
Total Students: 723
Grade Span: EE - 04

For more information about this campus, see: https://TXSchools.gov

State accountability ratings are based on three domains: Student Achievement, School Progress, and Closing the Gaps. The graph below provides summary results for DECKER PRAIRIE EL. Scores are scaled from 0 to 100 to align with letter grades.



Distinction Designations

- X ELA/Reading
 X Mathematics
- X Comparative Academic Growth X Comparative Closing the Gaps
- X Postsecondary Readiness

Texas Education Agency 2021-22 Preliminary School Report Card GRAND LAKES J H (101921045)

Accountability Rating



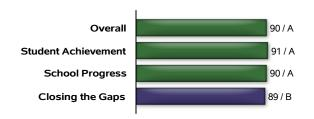
GRAND LAKES J H earned an A (90-100) for exemplary performance by serving most students well, encouraging high academic achievement and/or appropriate academic growth for almost all students, and preparing most students for eventual success in college, a career, or the military.

School Information

District Name: TOMBALL ISD
Campus Type: Middle School
Total Students: 936
Grade Span: 07 - 08

For more information about this campus, see: https://TXSchools.gov

State accountability ratings are based on three domains: Student Achievement, School Progress, and Closing the Gaps. The graph below provides summary results for GRAND LAKES J H. Scores are scaled from 0 to 100 to align with letter grades.



Distinction Designations

- ✓ Postsecondary Readiness
- X Mathematics
- X Social Studies
- Comparative Closing the Gaps
- X ELA/Reading
- X Science
- X Comparative Academic Growth

Texas Education Agency 2021-22 Preliminary School Report Card GRAND OAKS EL (101921117)

Accountability Rating



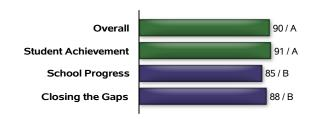
GRAND OAKS EL earned an A (90-100) for exemplary performance by serving most students well, encouraging high academic achievement and/or appropriate academic growth for almost all students, and preparing most students for eventual success in college, a career, or the military.

School Information

District Name: TOMBALL ISD
Campus Type: Elementary
Total Students: 863
Grade Span: EE - 04

For more information about this campus, see: https://TXSchools.gov

State accountability ratings are based on three domains: Student Achievement, School Progress, and Closing the Gaps. The graph below provides summary results for GRAND OAKS EL. Scores are scaled from 0 to 100 to align with letter grades.



Distinction Designations

- X ELA/Reading
 X Mathematics
- X Comparative Academic Growth X Comparative Closing the Gaps
- X Postsecondary Readiness

Texas Education Agency 2021-22 Preliminary School Report Card OAKCREST INT (101921116)

Accountability Rating



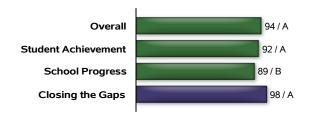
OAKCREST INT earned an A (90-100) for exemplary performance by serving most students well, encouraging high academic achievement and/or appropriate academic growth for almost all students, and preparing most students for eventual success in college, a career, or the military.

School Information

District Name: TOMBALL ISD
Campus Type: Middle School
Total Students: 761
Grade Span: 05 - 06

For more information about this campus, see: https://TXSchools.gov

State accountability ratings are based on three domains: Student Achievement, School Progress, and Closing the Gaps. The graph below provides summary results for OAKCREST INT. Scores are scaled from 0 to 100 to align with letter grades.



Distinction Designations

Campuses that earn a rating of A-C are eligible for as many as seven distinction designations, or awards for outstanding performance.

✓ Mathematics
 ✓ Science

✓ Comparative Academic Growth ✓ Comparative Closing the Gaps

X ELA/Reading
X Postsecondary Readiness

Texas Education Agency 2021-22 Preliminary School Report Card NORTHPOINTE INT (101921109)

Accountability Rating



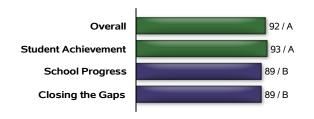
NORTHPOINTE INT earned an A (90-100) for exemplary performance by serving most students well, encouraging high academic achievement and/or appropriate academic growth for almost all students, and preparing most students for eventual success in college, a career, or the military.

School Information

District Name: TOMBALL ISD
Campus Type: Middle School
Total Students: 735
Grade Span: 05 - 06

For more information about this campus, see: https://TXSchools.gov

State accountability ratings are based on three domains: Student Achievement, School Progress, and Closing the Gaps. The graph below provides summary results for NORTHPOINTE INT. Scores are scaled from 0 to 100 to align with letter grades.



Distinction Designations

Campuses that earn a rating of A-C are eligible for as many as seven distinction designations, or awards for outstanding performance.

✓ Science
✓ Postsecondary Readiness

X ELA/Reading
X Mathematics

X Comparative Academic Growth X Comparative Closing the Gaps

Texas Education Agency 2021-22 Preliminary School Report Card LAKEWOOD EL (101921103)

Accountability Rating



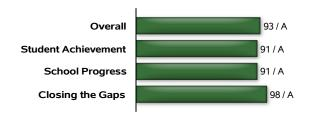
LAKEWOOD EL earned an A (90-100) for exemplary performance by serving most students well, encouraging high academic achievement and/or appropriate academic growth for almost all students, and preparing most students for eventual success in college, a career, or the military.

School Information

District Name: TOMBALL ISD
Campus Type: Elementary
Total Students: 808
Grade Span: EE - 04

For more information about this campus, see: https://TXSchools.gov

State accountability ratings are based on three domains: Student Achievement, School Progress, and Closing the Gaps. The graph below provides summary results for LAKEWOOD EL. Scores are scaled from 0 to 100 to align with letter grades.



Distinction Designations

- ✓ Comparative Closing the Gaps

 X ELA/Reading
- Mathematics X Comparative Academic Growth
- X Postsecondary Readiness

Texas Education Agency 2021-22 Preliminary School Report Card TIMBER CREEK EL (101921113)

Accountability Rating



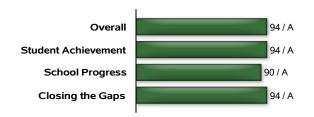
TIMBER CREEK EL earned an A (90-100) for exemplary performance by serving most students well, encouraging high academic achievement and/or appropriate academic growth for almost all students, and preparing most students for eventual success in college, a career, or the military.

School Information

District Name: TOMBALL ISD
Campus Type: Elementary
Total Students: 727
Grade Span: KG - 05

For more information about this campus, see: https://TXSchools.gov

State accountability ratings are based on three domains: Student Achievement, School Progress, and Closing the Gaps. The graph below provides summary results for TIMBER CREEK EL. Scores are scaled from 0 to 100 to align with letter grades.



Distinction Designations

Campuses that earn a rating of A-C are eligible for as many as seven distinction designations, or awards for outstanding performance.

X ELA/Reading
X Mathematics

Science X Comparative Academic Growth

X Comparative Closing the Gaps X Postsecondary Readiness

Texas Education Agency 2021-22 Preliminary School Report Card ROSEHILL EL (101921110)

Accountability Rating

B

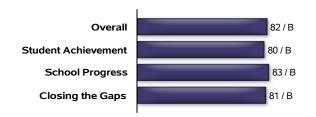
ROSEHILL EL earned a B (80-89) for recognized performance by serving many students well and encouraging high academic achievement and/or appropriate academic growth for most students.

School Information

District Name: TOMBALL ISD
Campus Type: Elementary
Total Students: 650
Grade Span: EE - 04

For more information about this campus, see: https://TXSchools.gov

State accountability ratings are based on three domains: Student Achievement, School Progress, and Closing the Gaps. The graph below provides summary results for ROSEHILL EL. Scores are scaled from 0 to 100 to align with letter grades.



Distinction Designations

- ✓ ELA/Reading

 X Mathematics
- X Comparative Academic Growth X Comparative Closing the Gaps
- X Postsecondary Readiness

Texas Education Agency 2021-22 Preliminary School Report Card **TOMBALL EL (101921108)**

Accountability Rating


TOMBALL EL earned a B (80-89) for recognized performance by serving many students well and encouraging high academic achievement and/or appropriate academic growth for most students.

School Information

District Name: TOMBALL ISD Campus Type: **Elementary Total Students:** 797 Grade Span: EE - 04

For more information about this campus, see: https://TXSchools.gov

State accountability ratings are based on three domains: Student Achievement, School Progress, and Closing the Gaps. The graph below provides summary results for TOMBALL EL. Scores are scaled from 0 to 100 to align with letter grades.



Distinction Designations

- ELA/Reading
- ✓ Comparative Academic Growth
- Comparative Closing the Gaps

 Postsecondary Readiness
- X Mathematics

Texas Education Agency 2021-22 Preliminary School Report Card TOMBALL INT (101921105)

Accountability Rating



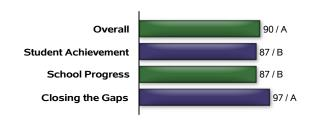
TOMBALL INT earned an A (90-100) for exemplary performance by serving most students well, encouraging high academic achievement and/or appropriate academic growth for almost all students, and preparing most students for eventual success in college, a career, or the military.

School Information

District Name: TOMBALL ISD
Campus Type: Middle School
Total Students: 890
Grade Span: 05 - 06

For more information about this campus, see: https://TXSchools.gov

State accountability ratings are based on three domains: Student Achievement, School Progress, and Closing the Gaps. The graph below provides summary results for TOMBALL INT. Scores are scaled from 0 to 100 to align with letter grades.



Distinction Designations

- ✓ Mathematics
 ✓ Science
- ✓ Comparative Academic Growth ✓ Comparative Closing the Gaps
- ✓ Postsecondary Readiness

 X ELA/Reading

Texas Education Agency 2021-22 Preliminary School Report Card TOMBALL H S (101921001)

Accountability Rating



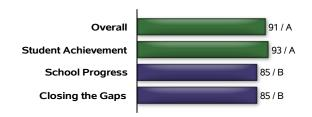
TOMBALL H S earned an A (90-100) for exemplary performance by serving most students well, encouraging high academic achievement and/or appropriate academic growth for almost all students, and preparing most students for eventual success in college, a career, or the military.

School Information

District Name: TOMBALL ISD
Campus Type: High School
Total Students: 2,558
Grade Span: 09 - 12

For more information about this campus, see: https://TXSchools.gov

State accountability ratings are based on three domains: Student Achievement, School Progress, and Closing the Gaps. The graph below provides summary results for TOMBALL H S. Scores are scaled from 0 to 100 to align with letter grades.



Distinction Designations

Campuses that earn a rating of A-C are eligible for as many as seven distinction designations, or awards for outstanding performance.

✓ Social StudiesX ELA/ReadingX MathematicsX Science

X Comparative Academic Growth X Comparative Closing the Gaps

X Postsecondary Readiness

Texas Education Agency 2021-22 Preliminary District Report Card TOMBALL ISD (101921)

Accountability Rating



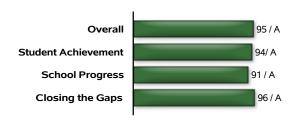
TOMBALL ISD earned an A (90-100) for exemplary performance by serving most students well, encouraging high academic achievement and/or appropriate academic growth for almost all students, and preparing most students for eventual success in college, a career, or the military.

District Information

District Name: TOMBALL ISD **Total Students:** 20,184

For more information about this campus, see https://TXschools.gov

State accountability ratings are based on three domains: Student Achievement, School Progress, and Closing the Gaps. The graph below provides summary results for TOMBALL ISD Scores are scaled from 0 to 100 to align with letter grades.



Distinction Designations

X Postsecondary Readiness

Texas Education Agency 2021-22 Preliminary School Report Card TOMBALL J H (101921042)

Accountability Rating

B


TOMBALL J H earned a B (80-89) for recognized performance by serving many students well and encouraging high academic achievement and/or appropriate academic growth for most students.

School Information

District Name: TOMBALL ISD
Campus Type: Middle School
Total Students: 799
Grade Span: 07 - 08

For more information about this campus, see: https://TXSchools.gov

State accountability ratings are based on three domains: Student Achievement, School Progress, and Closing the Gaps. The graph below provides summary results for TOMBALL J H. Scores are scaled from 0 to 100 to align with letter grades.



Distinction Designations

- ✓ ELA/Reading
- ✓ Postsecondary Readiness
- X Science
- X Comparative Closing the Gaps
- √ Social Studies
- X Mathematics
- X Comparative Academic Growth

Texas Education Agency 2021-22 Preliminary School Report Card **TOMBALL MEMORIAL H S (101921002)**

Accountability Rating



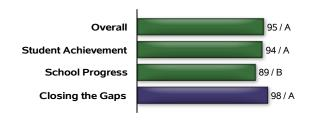
TOMBALL MEMORIAL H S earned an A (90-100) for exemplary performance by serving most students well, encouraging high academic achievement and/or appropriate academic growth for almost all students, and preparing most students for eventual success in college, a career, or the military.

School Information

District Name: TOMBALL ISD Campus Type: **High School Total Students:** 2,752 09 - 12 Grade Span:

For more information about this campus, see: https://TXSchools.gov

State accountability ratings are based on three domains: Student Achievement, School Progress, and Closing the Gaps. The graph below provides summary results for TOMBALL MEMORIAL H S. Scores are scaled from 0 to 100 to align with letter grades.



Distinction Designations

- ✓ ELA/Reading
- Mathematics
- Social Studies
- Comparative Academic Growth
- Comparative Closing the Gaps ✓ Postsecondary Readiness
- Science

Texas Education Agency 2021-22 Preliminary School Report Card TOMBALL STAR ACADEMY (101921005)

Accountability Rating



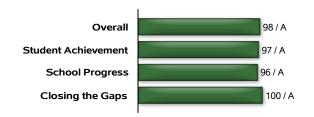
TOMBALL STAR ACADEMY earned an A (90-100) for exemplary performance by serving most students well, encouraging high academic achievement and/or appropriate academic growth for almost all students, and preparing most students for eventual success in college, a career, or the military.

School Information

District Name: TOMBALL ISD
Campus Type: High School
Total Students: 352
Grade Span: 09 - 12

For more information about this campus, see: https://TXSchools.gov

State accountability ratings are based on three domains: Student Achievement, School Progress, and Closing the Gaps. The graph below provides summary results for TOMBALL STAR ACADEMY. Scores are scaled from 0 to 100 to align with letter grades.



Distinction Designations

- ✓ ELA/Reading
 - Social Studies
- ✓ Postsecondary Readiness
- X Comparative Academic Growth
- ✓ Mathematics
- ✓ Comparative Closing the Gaps
- X Science

Texas Education Agency 2021-22 Preliminary School Report Card WILDWOOD EL (101921114)

Accountability Rating



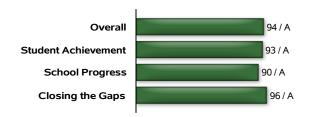
WILDWOOD EL earned an A (90-100) for exemplary performance by serving most students well, encouraging high academic achievement and/or appropriate academic growth for almost all students, and preparing most students for eventual success in college, a career, or the military.

School Information

District Name: TOMBALL ISD
Campus Type: Elementary
Total Students: 830
Grade Span: EE - 04

For more information about this campus, see: https://TXSchools.gov

State accountability ratings are based on three domains: Student Achievement, School Progress, and Closing the Gaps. The graph below provides summary results for WILDWOOD EL. Scores are scaled from 0 to 100 to align with letter grades.



Distinction Designations

Campuses that earn a rating of A-C are eligible for as many as seven distinction designations, or awards for outstanding performance.

✓ ELA/Reading

X Mathematics

X Comparative Academic Growth X Comparative Closing the Gaps

X Postsecondary Readiness

Texas Education Agency 2021-22 Preliminary School Report Card WILLOW CREEK EL (101921107)

Accountability Rating



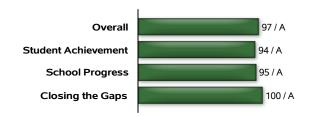
WILLOW CREEK EL earned an A (90-100) for exemplary performance by serving most students well, encouraging high academic achievement and/or appropriate academic growth for almost all students, and preparing most students for eventual success in college, a career, or the military.

School Information

District Name: TOMBALL ISD
Campus Type: Elementary
Total Students: 730
Grade Span: KG - 04

For more information about this campus, see: https://TXSchools.gov

State accountability ratings are based on three domains: Student Achievement, School Progress, and Closing the Gaps. The graph below provides summary results for WILLOW CREEK EL. Scores are scaled from 0 to 100 to align with letter grades.



Distinction Designations

- ✓ ELA/Reading
 ✓ Mathematics
- ✓ Comparative Academic Growth ✓ Comparative Closing the Gaps
- √ Postsecondary Readiness

Texas Education Agency 2021-22 Preliminary School Report Card **WILLOW WOOD J H (101921043)**

Accountability Rating



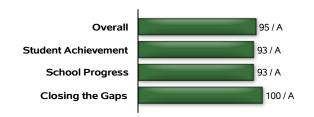
WILLOW WOOD J H earned an A (90-100) for exemplary performance by serving most students well, encouraging high academic achievement and/or appropriate academic growth for almost all students, and preparing most students for eventual success in college, a career, or the military.

School Information

District Name: TOMBALL ISD Campus Type: Middle School **Total Students:** 829 07 - 08 Grade Span:

For more information about this campus, see: https://TXSchools.gov

State accountability ratings are based on three domains: Student Achievement, School Progress, and Closing the Gaps. The graph below provides summary results for WILLOW WOOD J H. Scores are scaled from 0 to 100 to align with letter grades.



Distinction Designations

- ✓ ELA/Reading
- Social Studies
- ✓ Comparative Academic Growth ✓ Comparative Closing the Gaps
- Postsecondary Readiness
- X Mathematics