

Facility Master Plan

Board of Education Update May 11, 2017

ENGAGEMENT PROCESS

- Facility Advisory Committee Meeting #1: March 23
- Community Forum #1: March 27 at YSHS
- · Teacher / Staff Meeting: April 12
- · Teacher / Staff Survey: Completed April 26
- Facility Advisory Committee Meeting #2: April 27
- Community Forum #2: May 4th at Mills Lawn









Facility Advisory Committee Meeting #1 - March 23 at YSHS

Facility Master Plan



















Community Forum #1 - March 27 at YSHS
Facility Master Plan









Community Forum #1 - March 27 at YSHS
Facility Master Plan
























- Keeps a school at Mills Lawn site
- Keeps HS adjacent to track and fields
- Less congestion at Mills Lawn site compared to C Options

- · Does not advance pedagogy (K-12 separate)
- Putting \$ into renovating Mills Lawn
- · 2 campuses to maintain





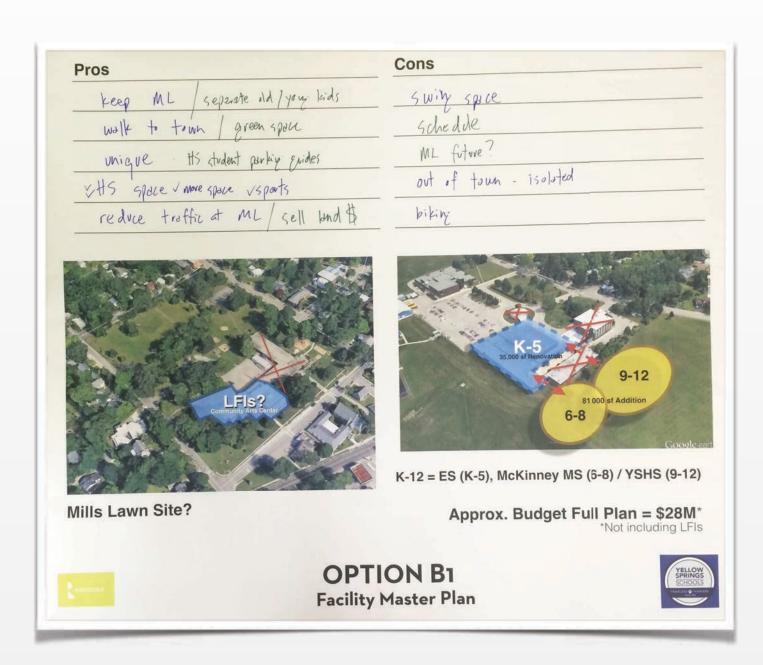


- · Keeps a school at Mills Lawn site
- Keeps HS adjacent to track and fields
- Less congestion at Mills Lawn site compared to C Options
- Mills Lawn is a new School

- · Does not advance pedagogy (K-12 separate)
- · 2 campuses to maintain







- Advances pedagogy (K-12 together)
- More acreage for K-12 (same site as track/fields)
- · Opportunity for repurpose of Mills Lawn site

- Reduced connection to village
- · Partial renovation of High School







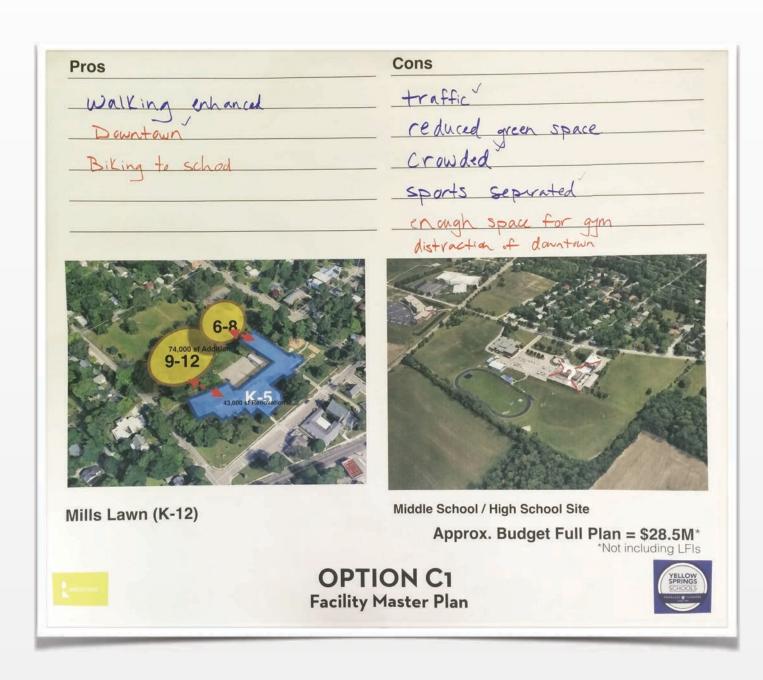
- Advances pedagogy (K-12 together)
- More acreage for K-12 (same site as track/fields)
- Opportunity for repurpose of Mills Lawn site
- · Opportunity for community use of exist HS sf.
- · All K-12 in New Buildings

CONS

· Reduced connection to village





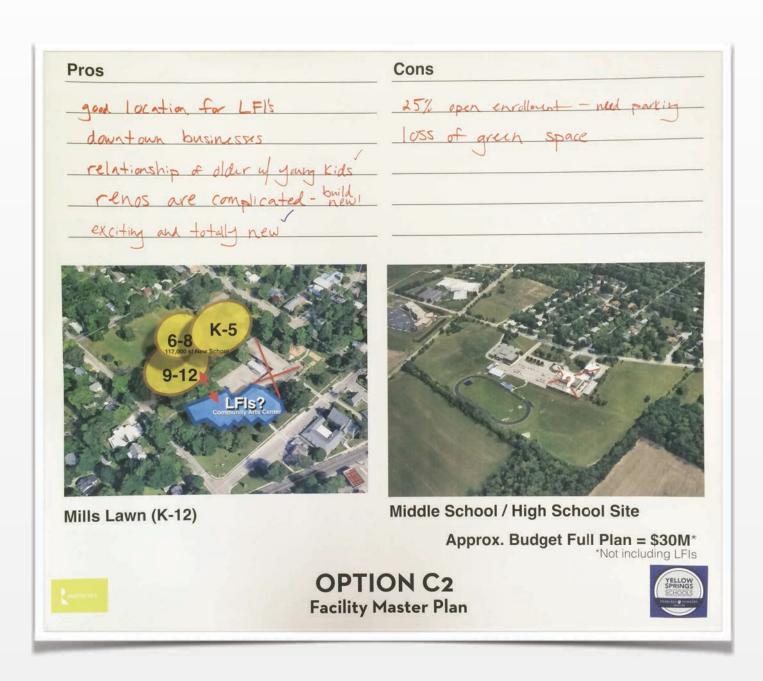


- · Advances pedagogy (K-12 together)
- · Reinforces connection to the heart of the village
- · Supports more walking / biking (less driving)
- Opportunity for residential development at portion of existing HS land
- one primary campus to maintain

- · Separate location for track / field
- · Additional congestion at Mills Lawn site
- Not all K-12 in new buildings
- · Reduced green space at Mills Lawn







- · Advances pedagogy (K-12 together)
- · Reinforces connection to the heart of the village
- · Supports more walking / biking (less driving)
- Opportunity for residential development at portion of existing HS land
- one primary campus to maintain
- · All students in new buildings

- Separate location for track / field
- · Additional congestion at Mills Lawn site
- · Reduced green space at Mills Lawn





Teacher / Staff Meeting / Survey

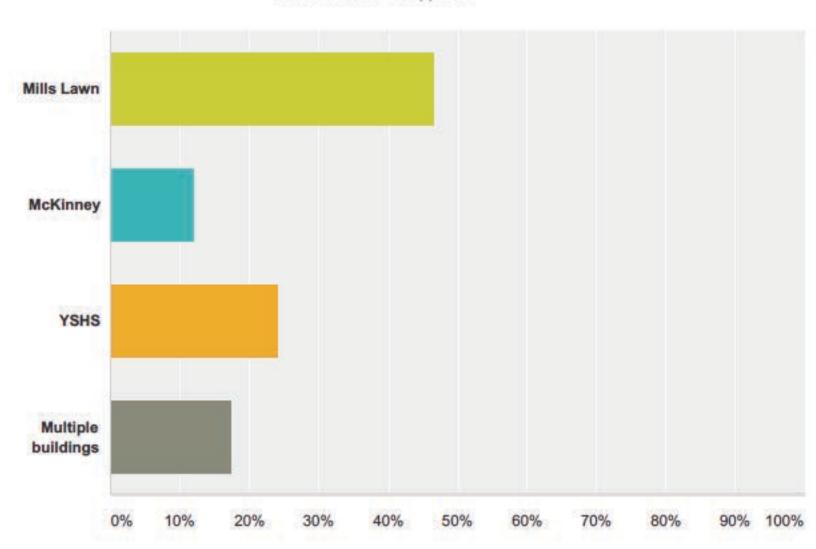
- Meeting April 12
- · Survey completed April 26th





Q1 At which school are you a teacher or staff member?





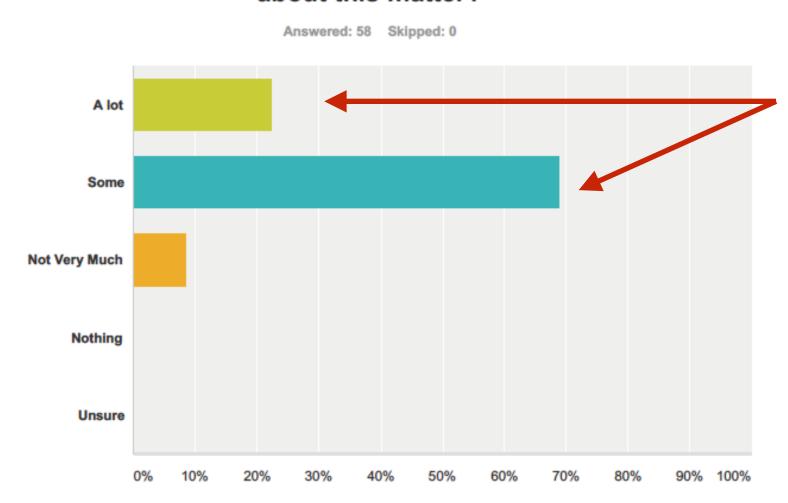
nswer Choices	Responses	
Mills Lawn	46.55%	27
McKinney	12.07%	7
YSHS	24.14%	14
Multiple buildings	17.24%	10
otal		58



TEACHER SURVEY Facility Master Plan



Q2 At this time, the School District is currently exploring plans for new or upgraded school buildings in the community. How much news and information have you seen, read, or heard about this matter?



91% have heard some or a lot

Answer Choices	Responses	
A lot	22.41%	13
Some	68.97%	40
Not Very Much	8.62%	5
Nothing	0.00%	0
Unsure	0.00%	0
Total		58

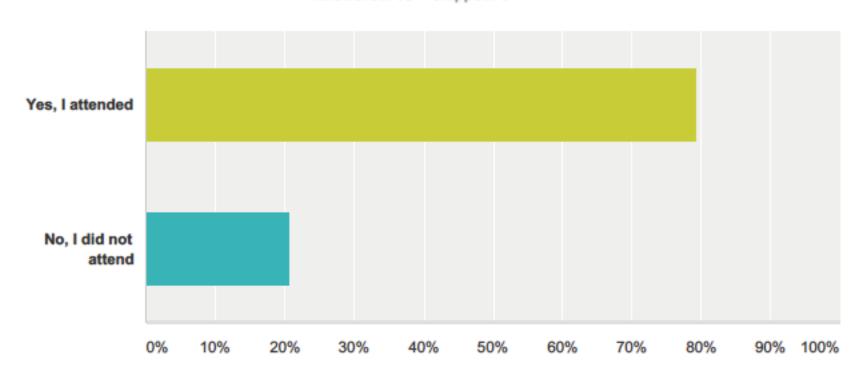


TEACHER SURVEY
Facility Master Plan



Q3 Were you able to attend the April 12th staff meeting where the Superintendent and Architect presented an update on the facilities master planning process?





Answer Choices	Responses
Yes, I attended	79.31%
No, I did not attend	20.69%
Total	58



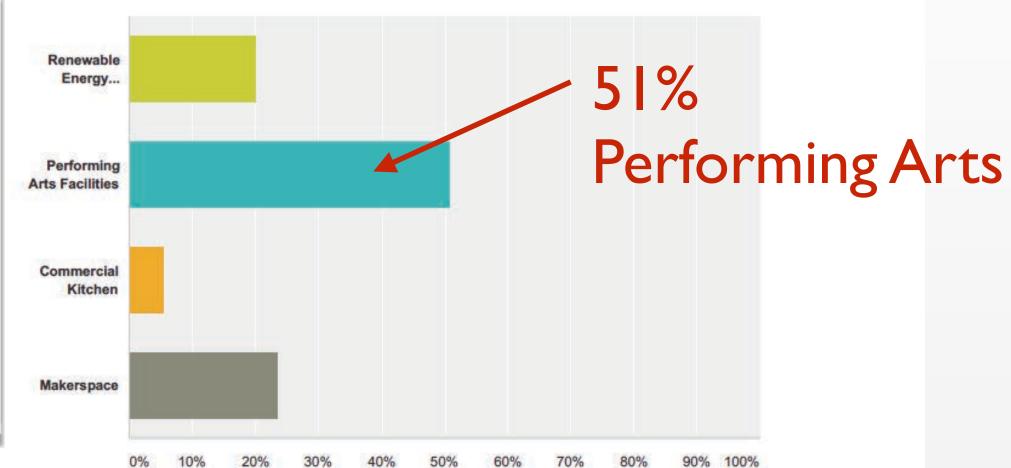




Q4 At the April 12th staff meeting the Architect presented options for locally funded community initiatives (LFIs). Which would be your top choice of the options discussed?

Answered: 55 Skipped: 3





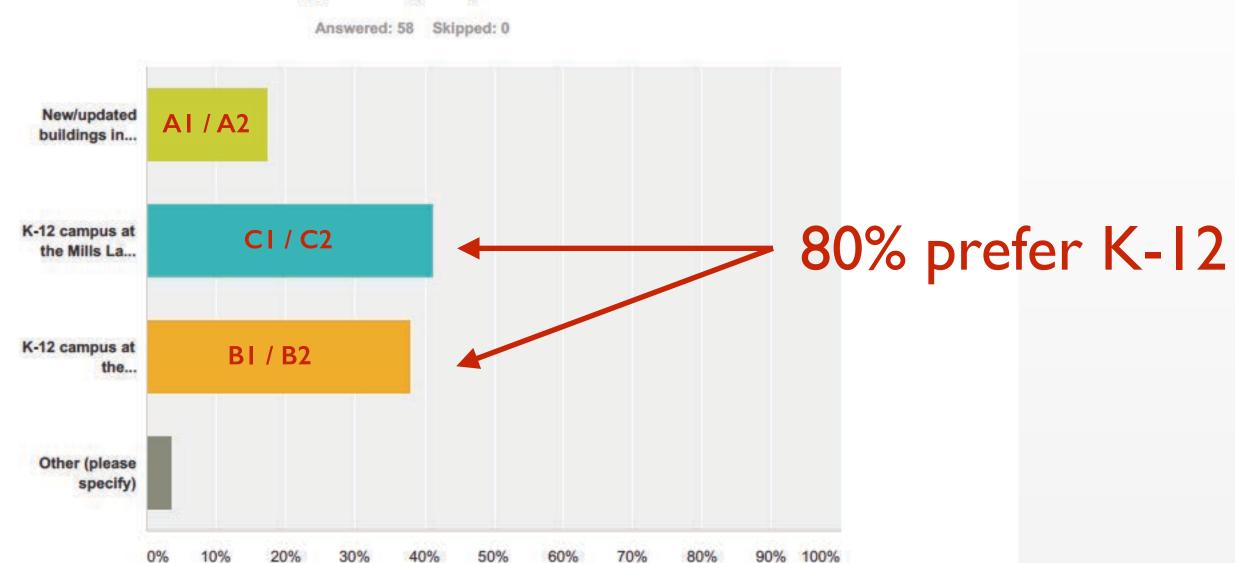
nswer Choices	Responses	Responses	
Renewable Energy initiatives	20.00%	11	
Performing Arts Facilities	50.91%	28	
Commercial Kitchen	5.45%	3	
Makerspace	23.64%	13	
otal		55	







Q5 Which of the following plans is most appealing to you?



nswer Choices	Responses	
New/updated buildings in their current locations	17.24%	10
K-12 campus at the Mills Lawn site	41.38%	24
K-12 campus at the McKinney/YSHS site	37.93%	22
Other (please specify)	3.45%	2
Total .	The state of the s	58

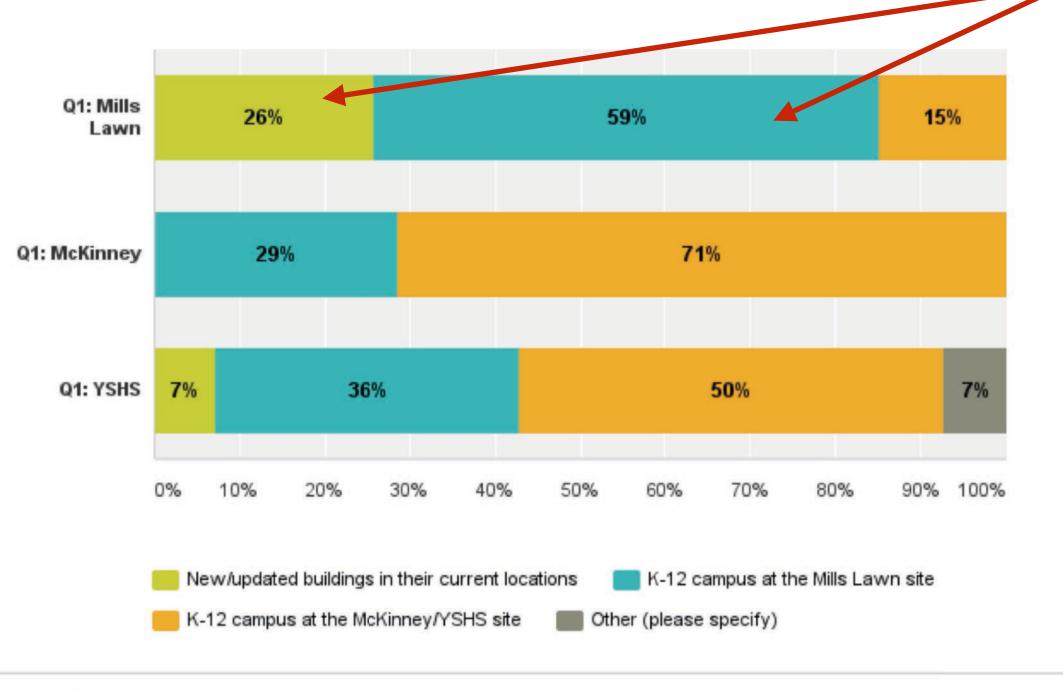






Q5: Which of the following plans is most appealing to you?

Answered: 48 Skipped: 0



85% of Mills Lawn teachers want to keep a school at Mills Lawn.

Powered by SurveyMonkey

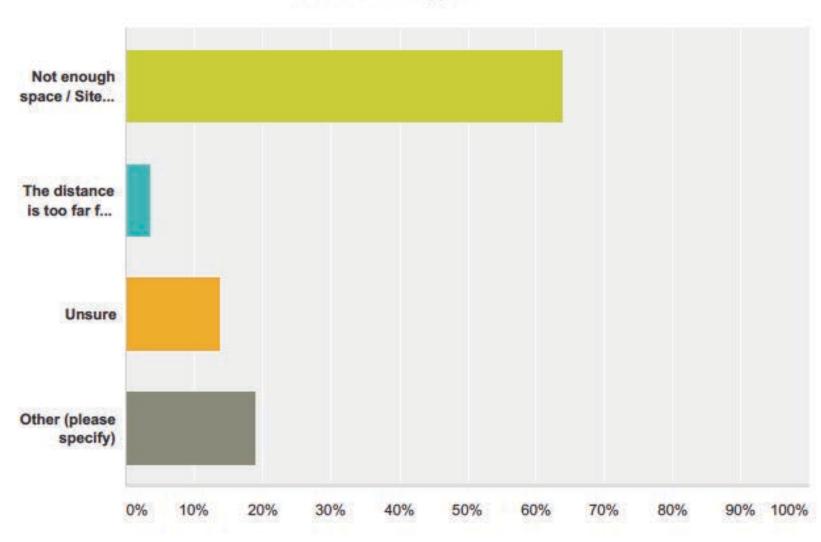


TEACHER SURVEY
Facility Master Plan



Q6 Supposing for a moment that a K-12 campus is proposed at the Mills Lawn site, what is your greatest concern with this plan?





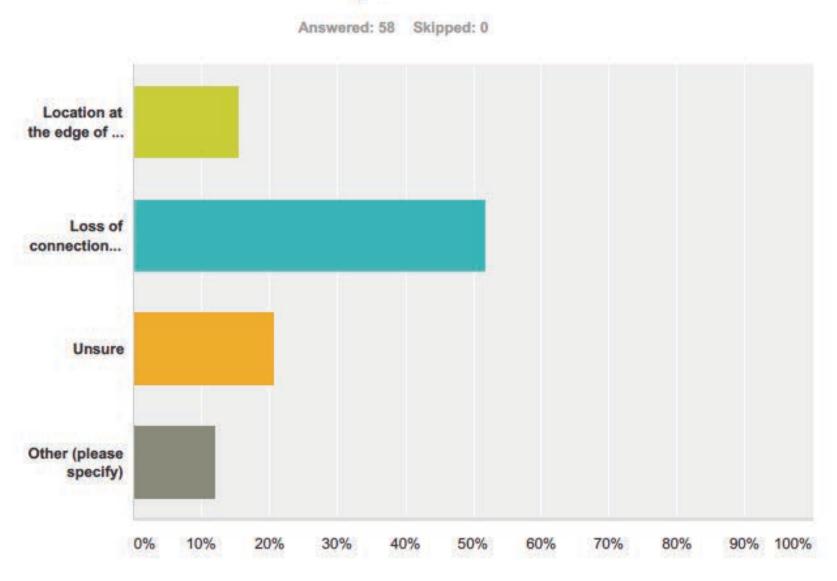
Answer Choices	Responses
Not enough space / Site congestion	63.79% 37
The distance is too far from off-site athletic facilities (track, soccer)	3.45%
Unsure	13.79%
Other (please specify)	18.97% 11
otal	58



TEACHER SURVEY Facility Master Plan



Q7 Supposing for a moment that a K-12 campus is proposed at the High School site, what is your greatest concern with this plan?



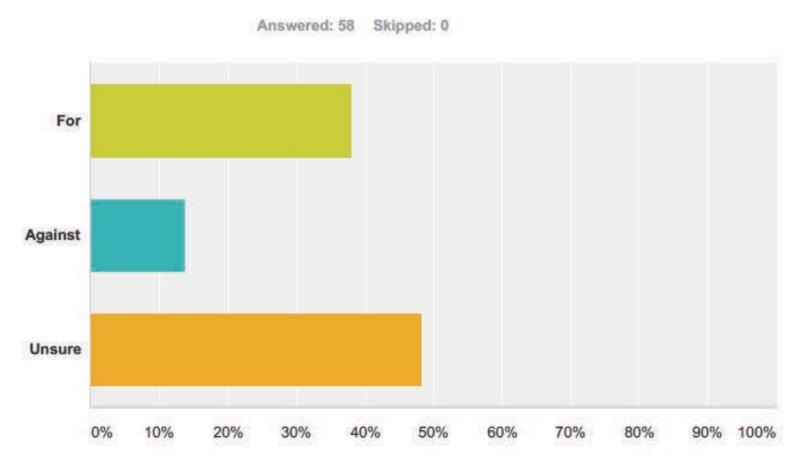
Answer Choices	Responses
Location at the edge of the Village would discourage walkers / bikers	15.52%
Loss of connection between the School and the heart of the Village	51.72% 3
Unsure	20.69% 1
Other (please specify)	12.07%
otal	5







Q8 Suppose that a bond issue were to be placed before voters in May of 2018 to address school facilities, and the final plan selected seemed to have broad support from teachers and District leadership. Do you think the community would vote for or against it?





nswer Choices	Responses	
For	37.93%	22
Against	13.79%	8
Unsure	48.28%	28
otal		58






















SUMMARY FEEDBACK

- 1. Emerging consensus for combined K-12.
- 2. Leaning towards K-12 at Mills Lawn site, but need to demonstrate feasibility.
- 3. Need to dive deeper into both B and C Options to provide "next level" information for feedback.
- 4. While not preferred, Keep Option A on the table as "baseline" to compare Option B and C.











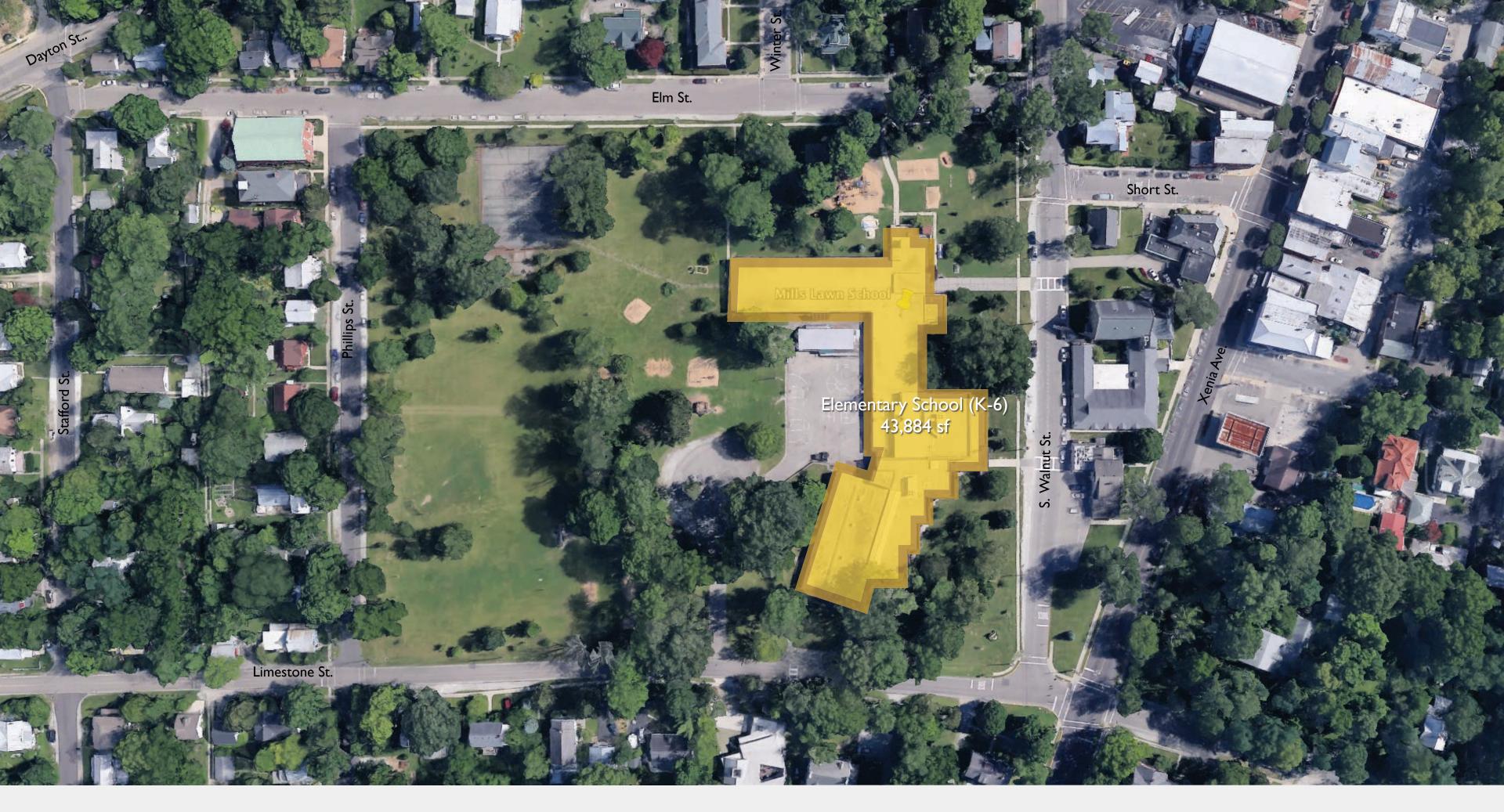


Concept Master Plan Option A3

K-6 at Mills Lawn, 7-12 at High School Site



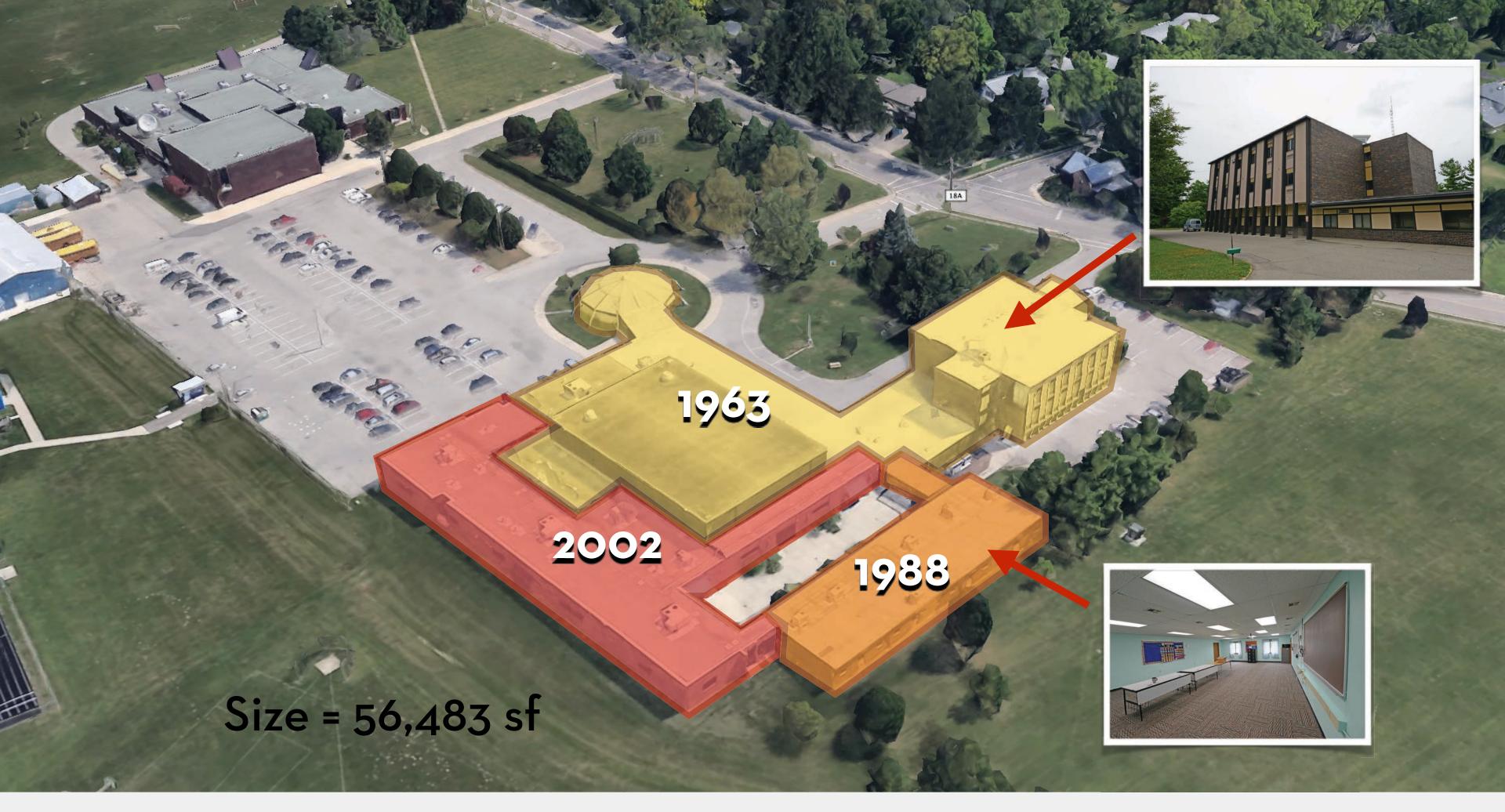

















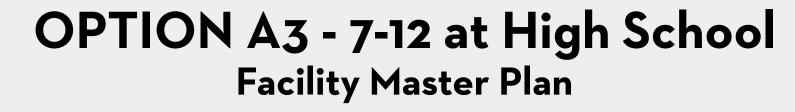















Concept Master Plan Option B3

K12 at High School Site

























Concept Master Plan Option C3

K12 at Mills Lawn Site































Bryant Park - New York City Facility Master Plan

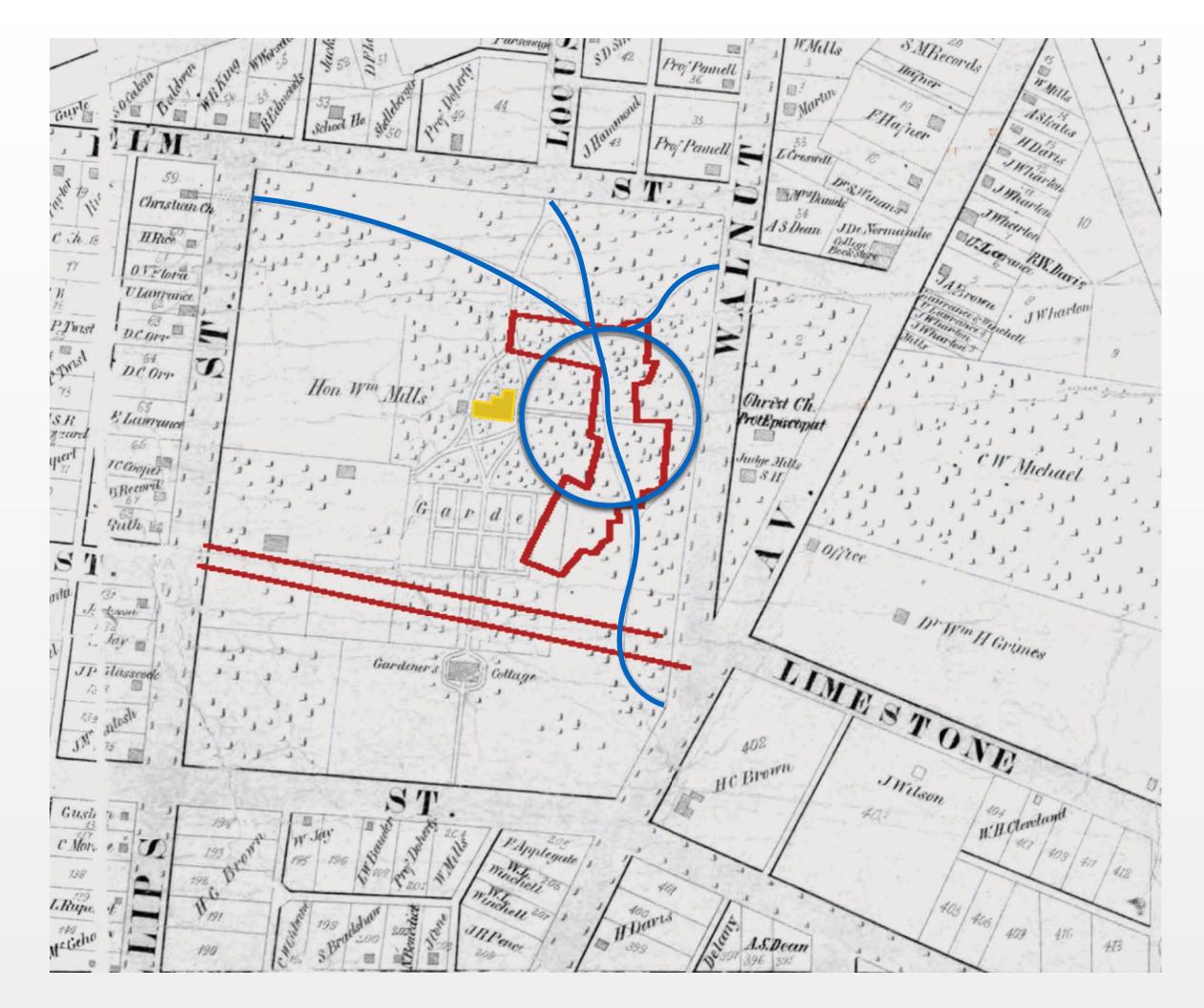

















Photo circa 1953 - 1966

































WHAT ABOUT PARKING?

Facility Master Plan



Existing Parking	Mills Lawn	McKinney / High School	Total
Teachers	28	27	55
Administration	2	4	6
Custodial / Maintenance	4	4	8
Food Service	3	4	7
Visitor	20	5	25
Other Staff / & Therapists	19	20	39
Student Parking	0	50	50
Total	76	114	190



































































































APPROX. TOTAL PROJECT COSTS (OPTION A3)*

- \$27.5M (11.3 mills / \$397 annual)
- \$23.5M (9.7 mills / \$339 annual) after \$4M ELPP Credit

APPROX. TOTAL PROJECT COSTS (OPTION B3 OR C3)*

- \$33M (13.6 mills / \$476 annual)
- \$28.5M (11.7 mills / \$411 annual) after \$4.5M ELPP Credit

APPROX. SEGMENT 1 PROJECT COSTS (7-12 New Building only)*

\$18M (7.4 mills / \$260 annual)

APPROX. SEGMENT 2 PROJECT COSTS (K-6 New Building only)*

- \$10.5M (4.3 mills / \$151) after \$4.5M ELPP Credit
- * millage based upon 35 year bond, 5% interest, \$131,729,570 District Assessed Valuation Not Including LFIs annual property tax increase per \$100,000 home value. Budgets in 2017 dollars. Assume 1/2 mill operating equivalent at Segment 2.



BUDGET RANGE

Facility Master Plan







OPTION A3





OPTION B3





OPTION C3



OPTIONS COMPARISON
Facility Master Plan













Community Forum #2 - May 4th at Mills Lawn Facility Master Plan

















A3 K-6 at ML, 7-12 at HS 10 votes

B3 K-12 at HS 52 votes C3 K-12 at ML 48 votes





Next Steps

- · Continued leaning towards Mills Lawns site
- Consider alternate K-12 master plan with 7-12 + shared services as Segment 1.
- · Explore ways to make Mills Lawn development plans understandable.





Concept Master Plan Option C4

K12 at High School Site





























Concept Master Plan Option C5

K12 at High School Site

























APPROX. SEGMENT 1 PROJECT COSTS (OPTIONS C4 or C5) (7-12 Academic Core + K-12 shared services only)*

\$23M (9.48 mills / \$331.74 annually / \$27.65 monthly)

APPROX. SEGMENT 2 PROJECT COSTS (OPTIONS C4 or C5) (K-6 Academic Core only)*

• \$4.5M (1.85 mills / \$64.91 annually / \$5.41 monthly) after \$4.5M OFCC ELPP Credit

APPROX. TOTAL PROJECT COSTS (OPTIONS C4 or C5) (K-12)*

- \$32M (13.2 mills / \$461.55 annually / \$38.46 monthly)
- after \$4.5M OFCC ELPP Credit \$27.5M (11.33 mills / \$396.65 annually / \$33.05 monthly)

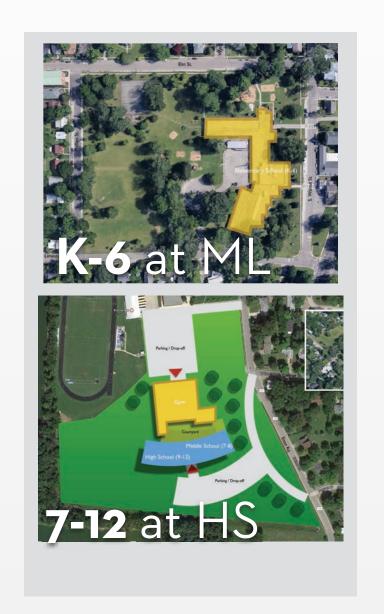
^{*} millage based upon 35 year bond, 5% interest, \$131,729,570 District Assessed Valuation - Not Including LFIs annual property tax increase per \$100,000 home value. Budgets in 2017 dollars. Assume 1/2 mill operating equivalent at Segment 2.



Facility Master Plan















A3 B3 C3 C4 C5







SCHEDULE

- · Planning: now fall 2017
- · Board Decision to place on ballot: Dec. 2017
- Potential Bond Issue: May 2018
- · Design: Summer 2018 Summer 2019
- · Construction: Summer 2019 Holiday Break 2020/21





NEXT STEPS

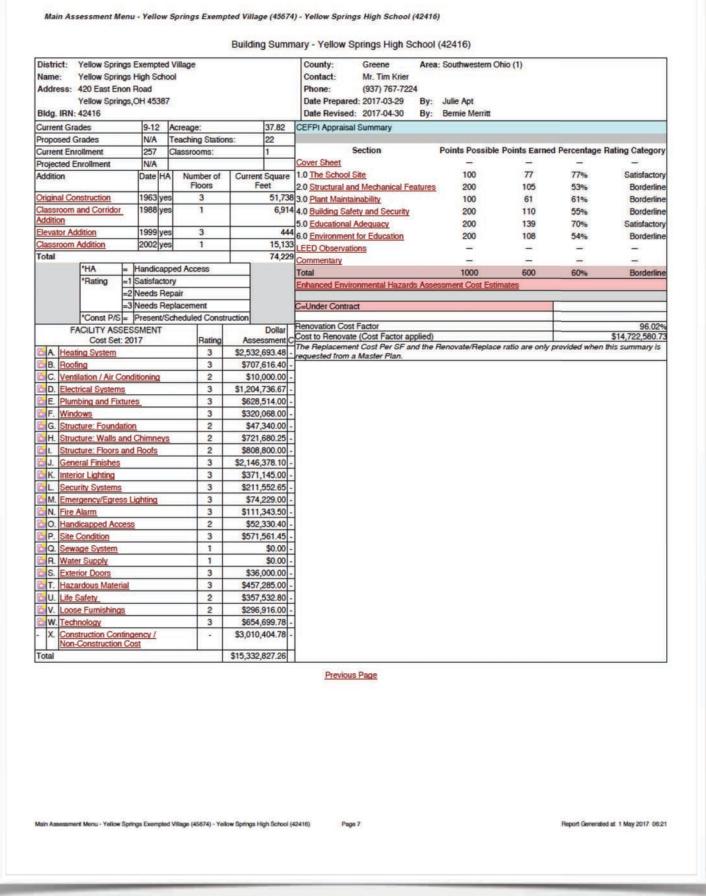
- OFCC Existing Facility Assessments
- Refine Master Plan Options / Costs
- Selection of Final Master Plan Early Fall 2017
- · Design Concepts Fall 2017 Spring 2018
- Potential Bond Issue May 2018





Original Construction 1952 yes 1 23,900 Enabled 2.0 Structural and Mechanical 200 102 51% Borderling Classroom and Media Center Addition 1957 yes 2 10,163 3.0 Plant Maintainability 100 59 59% Borderling Classroom, Administrative Office, and Multi-Purpose 2002 yes 2 13,261 4 4 9 Building Safety and 200 107 54% Borderling Room (Gymnasium/Student Dining) Addition 47,324 47,324 4 9 Building Safety and 200 107 54% Borderling Total 47,324 47,324 4 4,0 Building Safety and 200 130 65% Borderling Security 5.0 Educational Adequacy 200 130 65% Borderling Security 5.0 Educational Adequacy 200 130 65% Borderling LEED Observations — — — — — — — — — — — — — <	Nam		Springs Exen wn Elementa uth Walnut St	ry / Middle	ре				County: Contact: Phone:	Mr. Matthew Housh (937) 767.7217	Southwestern	Ohio (1)		
Current Grades	Dida		Springs, OH 4	15387										
Proposed Gradele	_	The second secon		K-6	Acres	age:					Dettile Mettiff			
Projected Enrollment	-			100			tations	3:						-2.0
Content Cont		INTERNATION AND ADDRESS OF THE PARTY OF THE		100000	Class	eroome	:		23	Section			Percentage	
Construction 1962 yes 1 23,000 2 51 5 6 6 6 6 6 6 6 6 6			it :	N/A		Date	HA	Number of	Current		-	_	_	
Casestoom and Media Center Addition 1957 yes 2 10, 163 Casestoom, Administrative Office, and Multi-Purpose 2002 yes 2 13,285 Casestoom, Administrative Office, and Multi-Purpose 2002 yes 2 13,285 Casestoom, Administrative Office, and Multi-Purpose 2002 yes 2 13,285 Casestoom, Administrative Office, and Multi-Purpose 2002 yes 2 13,285 Casestoom, Administrative Office, and Multi-Purpose 2002 yes 2 13,285 Casestoom, Administrative Office, and Multi-Purpose 2002 yes 2 13,285 Casestoom, Administrative Office, and Multi-Purpose 2002 yes 2 13,285 Casestoom, Administrative Office, and Multi-Purpose 2002 yes 2 13,285 Casestoom, Administrative Office, and Multi-Purpose 2002 yes 2 34,285 Casestoom, Administrative Office, and Multi-Purpose 2002 yes 2 34,285 Casestoom, Administrative Office, and Multi-Purpose 2002 yes 2 34,285 Casestoom, Administrative Office, and Multi-Purpose 2002 yes 2 34,285 Casestoom, Administrative Office, and Multi-Purpose 2002 yes 2 34,285 Casestoom, Administrative Office, and Multi-Purpose 2002 yes 2 34,285 Casestoom, Administrative Office, and Multi-Purpose 2003 Casestoom, Administrative Office, and Multi-Purpose 2003 Casestoom, Administrative Office, and Administrative Office, and Multi-Purpose 2003 Casestoom, Administrative Office, and Multi-Purpose 2003 Casestoom, Administrative Office, and Administra			200			0.00000			Square Fee	1.0 The School Site				Satisfactor
Classroom, Administrative Office, and Multi-Purpose 2002 yes 2 13,261 3.0 Plant Manitarability 100 59 59% Borderline 50 per 50				Mition		_	-		23,900	Features And Mechanical	200	102	51%	Borderlin
Total	Class	room, Adminis	trative Office	and Multi-		_	-			3.0 Plant Maintainability		100 (200)		Borderlin
HA			Student Dini	ing) Addition	n	1		-	47.00	4.0 Building Safety and Security	200	107	54%	Borderlin
Pating	iotal		'HA	= Handier	apped A	ocess			47,324	5.0 Educational Adequacy			65%	Borderlin
Commentary Total 1000 595 60% Borderlia Total 1000 595 60% Borderlia Total 1000 595 60% Borderlia 1000 1000 Enhanced Environmental Hazarda Assessment Cost Estimates 1000 1000 1000 1000 1000 1000 1000 1000 1000 1000 1000 1000 1000 1000 1000 1000 1000 1000 1000 1000 1000 1000 1000 1000 1000 1000 1000 1000 1000 1000 1000 1000 1000 1000 1000 1000 1000 1000 1000 1000 1000 1000 1000 1000 1000 1000 1000 1000 1000 1000 1000 1000 1000 1000 1000 1000 1000 1000 1000 1000 1000 1000 1000 1000 1000 1000 1000 1000 1000 1000 1000 1000 1000 1000 1000 1000 1000 1000 1000 1000 1000 1000 1000 1000 1000 1000 1000 1000 1000 1000 1000 1000 1000 1000 1000 1000 1000 1000 1000 1000 1000 1000 1000 1000 1000 1000 1000 1000 1000 1000 1000 1000 1000 1000 1000 1000 1000 1000 1000 1000 1000 1000 1000 1000 1000 1000 1000 1000 1000 1000 1000 1000 1000 1000 1000 1000 1000 1000 1000 1000 1000 1000 1000 1000 1000 1000 1000 1000 1000 1000 1000 1000 1000 1000 1000 1000 1000 1000 1000 1000 1000 1000 1000 1000 1000 1000 1000 1000 1000 1000										Company of the second	200		63%	Borderlin
Total 100 595 80% Borderlin			1	_		Factor ===				The second secon	_		_	
FACILITY ASSESSMENT			*Const P/C				notre	ction			THE RESERVE OF THE PERSON NAMED IN COLUMN 1	CHROSE CO.	1000 State	Borderlin
C		FAC			- GOI HOUL		w5 C.	and the		Enhanced Environmental Haza	rds Assessmer	t Cost Estin	nates	
Ream System 3 \$1,014,004.88	7.	Handa - 2		017			_	-		C=Under Contract				
Cost to Renovate (Cost Factor applied) Descrical Systems Selectrical S			ern											00.00
E. Plumbing and Fixtures			Air Conditioni	inq			_			Cost to Renovate (Cost Factor				\$9,154,331.4
Furthering and Prixtures 3 \$332,341.00						\Box		22010					ratio are only p	rovided when
G. Structure: Foundation 2 \$46,475.00 - H. H. Structure: Walls and Chimneys 2 \$312,214.00 - I. I. Structure: Floors and Roofs 1 \$0.00 - J. J. General Finishes 3 \$1,349,201.40 - K. I. Interior Lighting 3 \$236,620.00 - K. L. Security Systems 3 \$134,873.40 - M. Emergency/Egress Lighting 3 \$47,324.00 - N. Fire Alarm 3 \$70,986.00 - O. Handicapped Access 3 \$15,952.60 - P. Site Condition 2 \$330,278.35 - Q. Sewage System 1 \$0.00 - S. Exterior Doors 3 \$50,000.00 - G. S. Exterior Doors 3 \$50,000.00 - T. Hazardous Material 3 \$422,387.90 - U. Life Safety 2 \$171,436.80 - W. Technology 3 \$802,644.88 - V. Construction Contingency / Non-Construction Cost - \$1,871,835.08 - Total \$9,533,775.71			Fixtures			\rightarrow						12:		
I. Structure: Floors and Roofs 1 \$0.00 - ☑ J. General Finishes 3 \$1,349,201.40 - ☒ K. Interior Lighting 3 \$236,620.00 - ☒ L. Security Systems 3 \$134,873.40 - ☒ M. Emergency/Egress Lighting 3 \$47,324.00 - ☒ N. Fire Alarm 3 \$70,986.00 - ☒ O. Handicapped Access 3 \$15,952.60 - ☒ P. Site Condition 2 \$330,278.35 - ☒ O. Sewage System 1 \$0.00 - ☒ R. Water Supply 1 \$0.00 - ☒ S. Exterior Doors 3 \$50,000.00 - ☒ T. Hazardous Material 3 \$422,387.90 - ☒ U. Life Safety 2 \$171,436.80 - ☒ V. Loose Furnishings 3 \$189,290.00 - ☒ W. Technology 3 \$602,644.88 - X. Construction Contingency / Non-Construction Cost - \$1,871,835.08 - You \$9,533,775.71 \$9,533,775.71	$\overline{}$		undation					_						
□ J. General Finishes 3 \$1,349,201.40 - □ K. Interior Lighting 3 \$236,620.00 - □ L. Security Systems 3 \$134,873.40 - □ M. Emergency/Egress Lighting 3 \$47,324.00 - □ N. Fire Alarm 3 \$70,986.00 - □ O. Handicapped Access 3 \$15,952.60 - □ P. Site Condition 2 \$330,278.35 - □ Q. Sewage System 1 \$0.00 - □ R. Water Supply 1 \$0.00 - □ S. Exterior Doors 3 \$50,000.00 - □ T. Hazardous Material 3 \$422,387.90 - □ U. Life Safety 2 \$171,436.80 - □ W. Technology 3 \$802,644.88 - - X. Construction Contingency / Non-Construction Cost - \$1,871,835.08 - Total \$9,533,775.71	Ď H.	Structure: Wa	alls and Chim	nevs			2 \$312		12,214.00 -					
□ K. Interior Lighting 3 \$236,620.00 - □ L. Security Systems 3 \$134,873.40 - □ M. Emergency/Egress Lighting 3 \$47,324.00 - □ N. Fire Alam 3 \$70,986.00 - □ O. Handicapped Access 3 \$15,952.60 - □ P. Site Condition 2 \$330,278.35 - □ P. Site Condition 2 \$330,278.35 - □ P. Site System 1 \$0.00 - □ R. Water Supply 1 \$0.00 - □ S. Exterior Doors 3 \$50,000.00 - □ T. Hazardous Material 3 \$422,387.90 - □ U. Life Safety 2 \$171,436.80 - □ U. Life Safety 2 \$171,436.80 - □ W. Technology 3 \$602,644.88 - - X. Construction Contingency / Non-Construction Cost - \$1,871,835.08 - Total \$9,533,775.71 \$9,533,775.71				da					-					
C. L. Security Systems 3 \$134,873.40 - M. Emergency/Egress Lighting 3 \$47,324.00 - M. Fire Alarm 3 \$70,986.00 - O. Handicapped Access 3 \$15,952.60 - P. Site Condition 2 \$330,278.35 - C. Q. Sewage System 1 \$0.00 - G. R. Water Supply 1 \$0.00 - S. Exterior Doors 3 \$50,000.00 - G. T. Hazardous Material 3 \$422,387.90 - G. U. Life Safety 2 \$171,436.80 - G. V. Loose Furnishings 3 \$189,296.00 - G. W. Technology 3 \$602,644.88 - - X. Construction Contingency / Non-Construction Cost - \$1,871,835.08 - Total \$9,533,775.71														
In No. Fire Alarm 3 \$70,986.00 - \$15,952.60 - \$25.00 - \$25.00 - \$25.00 - \$25.00 - \$25.00 - \$25.00 - \$25.00 - \$25.00 - \$25.00 - \$25.00 - \$25.00 - \$25.00 - \$25.00 - \$25.00 - \$25.00 - \$25.00 - \$25.00 - \$25.00 - \$25.00 - \$25.00 - \$25.00 - \$25.00 - \$25.00 - \$25.00 - \$25.00 - \$25.00 - \$25.00 - \$25.00 - \$25.00 - \$25.00 - \$25.00 - \$25.00 - \$25.00 - \$25.00 - \$25.00 - \$25.00 - \$25.00 - \$25.00 - \$25.00 - \$25.00 - \$25.00 - \$25.00 - \$25.00 - \$25.00 - \$25.00 - \$25.00 - \$25.00 - \$25.00 - \$25.00 - \$25.00 - \$25.00 - \$25.00 - \$25.00 - \$25.00 - \$25.00 - \$25.00 - \$25.00 - \$25.00 - \$25.00 - \$25.00 - \$25.00 - \$25.00 - \$25.00 - \$25.00 - \$25.00 - \$25.00 - \$25.00 - \$25.00 - \$25.00 - \$25.00 - \$25.00 - \$25.00 - \$25.00 - \$25.00 - \$25.00 - \$25.00 - \$25.00 - \$25.00 - \$25.00 - \$25.00 - \$25.00 - \$25.00 - \$25.00 - \$25.00 - \$25.00 - \$25.00 - \$25.00 - \$25.00 - \$25.00 - \$25.00 - \$25.00 - \$25.00 - \$25.00 - \$25.00 - \$25.00 - \$25.00 - \$25.00 - \$25.00 - \$25.00 - \$25.00 - \$25.00 - \$25.00 - \$25.00 - \$25.00 - \$25.00 - \$25.00 - \$25.00 - \$25.00 - \$25.00 - \$25.00 - \$25.00 - \$25.00 - \$25.00 - \$25.00 - \$25.00 - \$25.00 - \$25.00 - \$25.00 - \$25.00 - \$25.00 - \$25.00 - \$25.00 - \$25.00 - \$25.00 - \$25.00 - \$25.00 - \$25.00 - \$25.00 - \$25.00 - \$25.00 - \$25.00 - \$25.00 - \$25.00 - \$25.00 - \$25.00 - \$25.00 - \$25.00 - \$25.00 - \$25.00 - \$25.00 - \$25.00 - \$25.00 - \$25.00 - \$25.00 - \$25.00 - \$25.00 - \$25.00 - \$25.00 - \$25.00 - \$25.00 - \$25.00 - \$25.00 - \$25.00 - \$25.00 - \$25.00 - \$25.00 - \$25.00 - \$25.00 - \$25.00 - \$25.00 - \$25.00 - \$25.00 - \$25.00 - \$25.00 - \$25.00 - \$25.00 - \$25.00 - \$25.00 - \$25.00 - \$25.00 - \$25.00 - \$25.00 - \$25.00 - \$25.00 - \$25.00 - \$25.00 - \$25.00 - \$25.00 - \$25.00 - \$25.00 - \$25.00 - \$25.00 - \$25.00 - \$25.00 - \$25.00 - \$25.00 - \$25.00 - \$25.00 - \$25.00 - \$25.00 - \$25.00 - \$25.00 - \$25.00 - \$25.00 - \$25.00 - \$25.00 - \$25.00 - \$25.00 - \$25.00 - \$25.00 - \$25.00 - \$25.00 - \$25.00 - \$25.00 - \$25.00 - \$25.00 - \$25.00 - \$25.00 - \$25.00 - \$25.00 - \$25.00 - \$25.00 - \$25.00 - \$25.00			_											
☼ O. Handicapped Access 3 \$15,952.60 - ☼ P. Site Condition 2 \$330,278.35 - ☼ O. Sewage System 1 \$0.00 - ☒ R. Water Supply 1 \$0.00 - ☒ S. Exterior Doors 3 \$50,000.00 - ☒ T. Hazardous Material 3 \$422,387.90 - ☒ U. Life Safety 2 \$171,436.80 - ☒ V. Loose Furnishings 3 \$189,296.00 - ☒ W. Technology 3 \$602,644.88 - X. Construction Contingency / Non-Construction Cost - \$1,871,835.08 - Total \$9,533,775.71			gress Lightin	nq				_	The second second					
P. Site Condition 2 \$330,278.35 - C. Sewage System 1 \$0.00 - R. Water Supply 1 \$0.00 - S. Exterior Doors 3 \$50,000.00 - T. Hazardous Material 3 \$422,387.90 - U. Life Safety 2 \$171,436.80 - V. Loose Furnishings 3 \$189,296.00 - W. Technology 3 \$602,644.88 - X. Construction Contingency / Non-Construction Cost - \$1,871,835.08 - Total \$9,533,775.71	$\overline{}$		Access			\rightarrow		-						
□ R. Water Supply 1 \$0.00 - □ S. Exterior Doors 3 \$50,000.00 - □ T. Hazardous Material 3 \$422,387.90 - □ U. Life Safety 2 \$171,436.80 - □ V. Loose Furnishings 3 \$189,296.00 - □ W. Technology 3 \$602,644.88 - - X. Construction Contingency / Non-Construction Cost - \$1,871,835.08 - Total \$9,533,775.71														
S. Exterior Doors 3 \$50,000.00 - T. Hazardous Material 3 \$422,387.90 - U. Life Safety 2 \$171,436.80 - V. Loose Furnishings 3 \$189,296.00 - W Technology 3 \$602,644.88 - - X. Construction Contingency / Non-Construction Cost - \$1,871,835.08 - Total \$9,533,775.71														
☑ T. Hazardous Material 3 \$422,387.90 - ☑ U. Life Safety 2 \$171,436.80 - ☑ V. Loose Furnishings 3 \$189,296.00 - ☑ W. Technology 3 \$602,644.88 - - X. Construction Contingency / Non-Construction Cost - \$1,871,835.08 - Total \$9,533,775.71						-		61	No. of the last of					
☑ V. Loose Furnishings 3 \$189,296.00 - ☑ W. Technology 3 \$602,644.88 - - X. Construction Contingency / Non-Construction Cost - \$1,871,835.08 - Total \$9,533,775.71							-							
W Technology 3 \$602,644.88 -														
- X. Construction Contingency / Non-Construction Cost		_	hings											
Total \$9,533,775.71	_		Contingency	/ Non-Con	struction	Cost								
Previous Page	_	¢Li				10		_						
									Previo	us Page				

Mills Lawn = \$9.5M



MS / YSHS = \$15.3M



OFCC DRAFT MASTER PLAN REPORTS Facility Master Plan

