Board of Education's Proposed FY2021 Budget

March 12, 2020

1

Coventry Board of Education

Mission Statement

The Coventry Public Schools will prepare every student for life, learning and work in the 21st century.

Adopted: March 2017

Board of Education Goals

- 1. Identify, define, and measure the critical skills and attributes that are required for success and align systems to continuously improve student performance and achievement.
- 2. Maintain and promote a positive and respectful learning community.
- 3. Recruit, retain and develop high quality staff at every level.

Adopted: March 2017

3

Student Enrollment

October 1	In-District Enrollment	Out-of-District Enrollment	Total Number of Students *
2010	1854	178	2032
2011	1814	187	2001
2012	1752	193	1945
2013	1685	186	1871
2014	1643	165	1808
2015	1624	143	1767
2016	1616	148	1764
2017	1682	139	1821
2018	1641	131	1772
2019	1674	126	1800

^{*} Totals include all students for which the district may be fiscally responsible, e.g., special education outplacements, magnet school students, trade school students, etc.

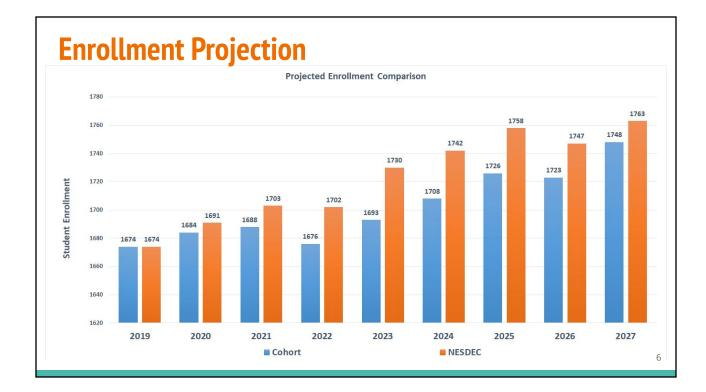
Enrollment Projection

Cohort Survival Method

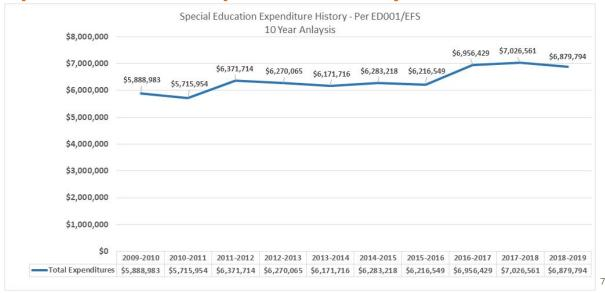
Based on actual student enrollment and resident births

NESDEC (New England School Development Council)

- Enhanced Cohort Survival Method
 - o Based on actual student enrollment and resident births
 - Includes other trending factors, such as town building permits issued, non-public and magnet school enrollment, home schooled children



Special Education Expenditure History - Per ED001/EFS

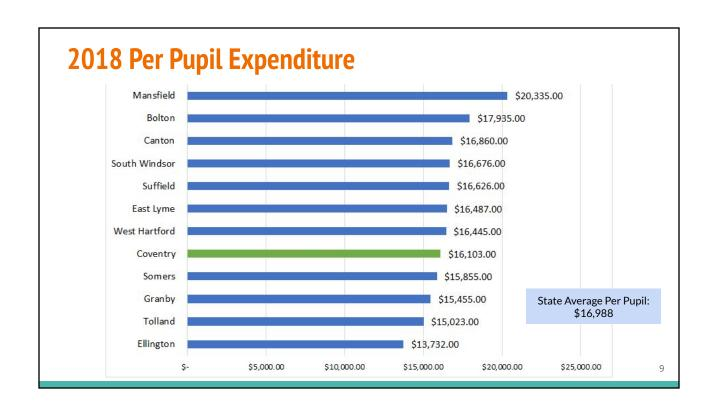


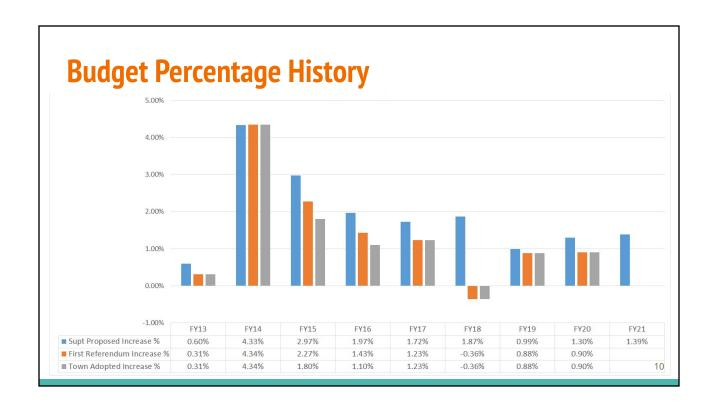
Per Pupil Expenditure

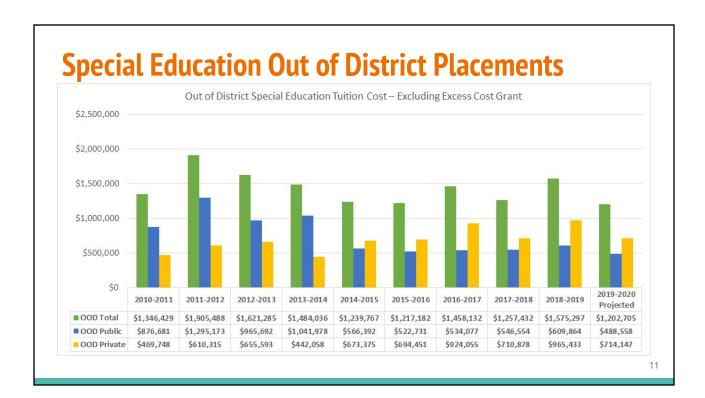
2018 -19 Net Current Expenditure (NCE) Per Pupil (NCEP)

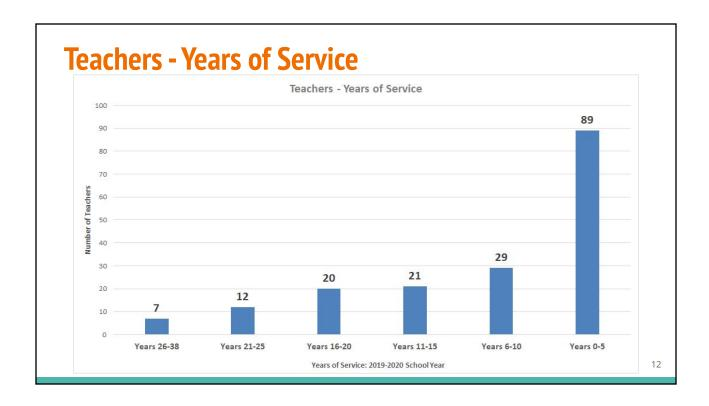
- DRG E ranked 28 out of 34
- State ranked 112 out of 166











Student Teaching

UCONN 2018-19

- > 12 Student Teachers (Senior Education Students)
- > **23 Observers** (Junior Education Students)
- > 3 Graduate Interns

ECSU 2018-19

- > 10 Student Teachers (Senior Education Students)
- > **7 Observers** (Junior Education Students)
- > **3 Psychology Interns** (undergraduates not in Ed program)

13

Additional Funding Sources FY2018 - FY2020 and Beyond

Competitive School Readiness	\$11,643	Hess STEM Kits	\$626
College Career Pathways	\$4,625	Reflex Math Grant	\$1,050
Youth Literacy Grant	\$4,000	Connecticut Music Educators Association	\$600
Smart Start - 2 grants (over 10 years)	\$2,475,000	Connecticut Association of Schools	\$10,000
NASA - Out of this World! Science Day	\$1,495	Bureau of Special Education	\$5,991
American Councils' Teachers of Critical Lang.	\$52,600	Security Grant (\$583,028)	\$337,340
Ossen Family Foundation	\$5,400	Northrop Grumman	\$1,200
SERAC	\$500	Math Recovery (EASTCONN)	\$1,000
Travelers	\$500	Greenworks!	\$1,000
Connecticut Reading Association	\$3,000	Title IV	\$30,000
Teachers of Critical Language Prog. Proj. Grant	\$5,000	AT & T	\$10,000
Minority Recruitment Grant	5,000		
		Total	\$2,967,570

1.4

District Refinements

- Guided Reading Library (Grades 3-5)
- Expansion of Chinese Language Program (GHR/CNH/CHS)
- Increase Support Provided by Board Certified Behavior Analyst (BCBA) (District-wide)
- ClassLink (Technology Department)
- EdPuzzle Premium (Technology Department)
- Ecollect (Technology Department)
- Securly Premium (Technology Department)
- District Security Specialist (District-wide)

15

District Refinements

- Guided Reading Library (Grades 3-5)
 - o Provide school-wide consistent, appropriately leveled texts
 - Align with BAS and our Leveled Literacy Intervention
 - Afford a coherent system of reading instruction from Tier I through Tier III
- Expansion of Chinese Language Program (GHR/CNH/CHS)
 - Support implementation of Chinese III at CHS
 - Offer lessons in Chinese culture and language to GHR
 - Continue CNH world language option
 - Increase FTE from .8 to 1.0 FTE
- Increase Support Provided by Board Certified Behavior Analyst (BCBA) (District-wide)
 - Address ever increasing student needs in the area of social emotional, and behavioral challenges
 - Increase FTE from .4 to 1.0 FTE

District Refinements

ClassLink (Technology Department)

 Provides single sign-on access to district approved applications, saving time and helping to improve implementation and usage of curricular and business resources

> EdPuzzle Premium (Technology Department)

- Allows the district to create shared district resources to ensure an assured curricular experience across classrooms
- o Increases the number of videos the teacher can have and share

> **Ecollect** (Technology Department)

- o Provides flexibility, ease of use, and support
- o Simplifies transition for new parents to PowerSchool Parent Portal
- Streamlines registration process for parents
- Ensures availability of most up to date parent information

17

District Refinements

Securly Premium (Technology Department)

- Enhanced security through Google Docs and Gmail monitoring
- Allows parents to modify filtering for home use
- Enables teachers to quickly push URLs to students, develop site collections, and initiate screen locks during instruction, keeping students' attention

District Security Specialist (District-wide)

- Addresses need to increase support of district's comprehensive security plan
- o Ensures consistency and efficacy for district-wide security initiatives
- Allows one person to oversee and maintain a district-wide safety program involving building safety systems
- Provides stability in coordinating district collaborative efforts with municipal agencies for inspections, CIRMA visits, and the development of emergency plans

Fiscal Impact

Refinements

finements Guided Reading Library (Grades 3-5)	\$6,500	
Expansion of Chinese Language Program (GHR/CNH/CHS)	\$5,099	
Increase Support Provided by BCBA (DW)	\$44,000	
ClassLink (Technology Department)	\$6,500	
EdPuzzle Premium (Technology Department)	\$4,428	
ECollect (Technology Department)	<\$5,714>	
Securly Premium (Technology Department)	\$3,304	
District Security Specialist (DW)	\$17,579	
Total	\$81,696	19

Other Budget Considerations



FTE Impact - Regular Education

> <2.16>

FTE Impact - Special Education

> 0.98

Net FTE Impact

> <1.18>



21

Major Budget Drivers - Increases (over \$20,000)

	\$ Increase to Budget	% Increase to Budget
Certified Salaries	\$ 249,326	0.91%
Non Certified Salaries	107,278	0.39%
Health Insurance	186,583	0.68%
Pension	21,526	0.08%
Regular Education Transportation	46,183	0.17%
All other objects (contracted services, supplies, equipment, dues & fees)	63,438	0.22%
Subtotal Increases	\$ 674,334	2.45%

Ma	ior	Buda	et l	Driv	ers -	- D	ecr	reases	5
		_	7						

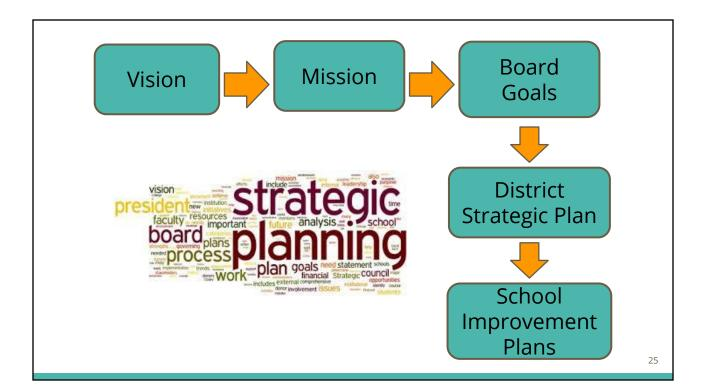
	\$ Decrease to Budget	% Decrease to Budget
Pupil and Staff Support Services	<\$ 27,085>	<0.10%>
Special Education Tuition	< 87,964>	<0.32%>
Equipment (regular education)	< 19,276>	<0.07%>
Subtotal Decreases	<\$134,325>	<0.49%>
Subtotal Increases	\$674,334	2.45%
Total	\$540,009	1.96%

23 02/19/20

Measure Your Academic Return on Investment (A-ROI)

Academic Return on Investment (Increase in student learning) x (Number of students helped) \$ Spent

Source: <u>Smarter Budgets</u>, <u>Smart Schools</u> - Nathan Levenson



District Strategic Plan

- > Foundation and springboard for the district's refinement work
- > Data validates that the plan is working
- Administration must now work the plan with budget refinements



Accomplishments

Connecticut Core Standards

Preschool

Creation of Alternative Education

Programs

Technology Department

Redesign

Technology Integration

Security Upgrades

MMS to PowerSchool

Standards Based Report Cards

Ainsworth Curriculum Model

Computer Science Programming

Google Suite

Full Day Kindergarten

NEASC Accreditation

Increased Graduation

Requirements

1-1 Rollout-Integration

3D Printing

Significant Grant Funding

Awarded

Isolation to Collaboration

ABA Programs

Portrait of the Graduate

Refined SRBI Process

Challenging Referendums

Coherence Alignment-Mission, Goals, Initiatives Professional Development

SAT Redesign-SAT Plan

BOE Goals & Mission Statement

Revision

University/College Partnerships

College and Career Ready Culture

China Program Enhanced

Innovation Grants

Eureka Math Implementation

Project Lead the Way

Accolades - District

- CHS Ranked 39 in Connecticut by US News and World Reports #1 in Our DRG
- Niche Coventry Public Schools Ranked 33 in Connecticut #1 in our DRG
- Niche CNH Ranked #3 in Tolland County and in the top 20% of the state
- CHS Principal named by CAS as Principal of the Year
- Coventry Board of Education received the CABE Leadership Award (2015, 2016) & the Board of Distinction Award (2017, 2018, 2019)
- CNH Awarded New England League of Middle Schools Spotlight School recognition
- CHS Assistant Principal named by CAS as Assistant Principal of the Year
- GHR Achieved "School of Distinction" (Next Gen Accountability System) Three Years in a Row
- CHS Coach named CT High School Coaches Association Assistant Track Coach of the Year
- CHS Boys Baseball Coach named NCCC Coach of the Year
- Coventry was showcased in the SDE Performance Matters Newsletter
- CNH School of Distinction by the SDE Exceptional work recognizing Veterans
- Jay Mathews Challenge Index* Coventry ranked 10th in CT
- Jay Mathews Challenge Index* CHS was ranked in the top 6% of high schools in the nation
- CHS teachers chosen to participate in Advanced Placement Program Reading
- University of Connecticut Site District
- Coventry to have representative sit on statewide K-5 social studies curriculum committee
- Superintendent awarded Dr. Albert J. Kerkin Award by Vernon Regional Adult Board of Education
- Coventry teachers have been selected to present at the Regional, State, and National Conferences:

ATOMIC Conference CT Reading Association Conference

CCSU Literacy Essentials Conference

UConn iPad Conference CECA/CASL Conference LearnZillion Teachfest

ATMNE Conference **CSDE Performance Matters Conf** Moving from Compliance to Coherence Conf

NCTM Conference **CEN Annual Conference**

UConn ECE Professional Development Training Teachers of Critical Language Selection Committee

CT Music Educators Association

New England League of Middle Schools

MA Music Educators Association All-State Conf

Cultivating Resilience/EASTCONN

03/04/20

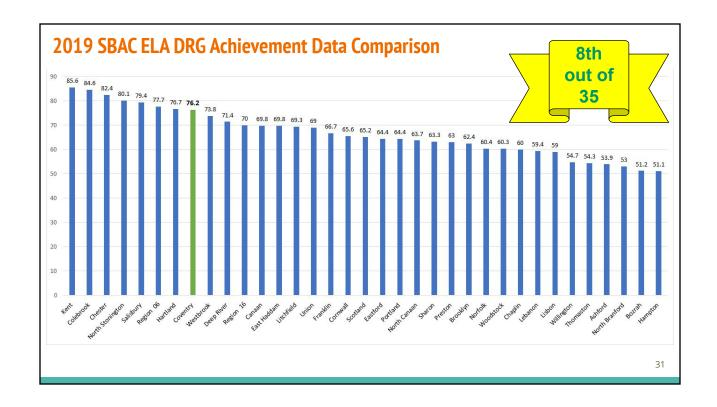
Accolades - Students

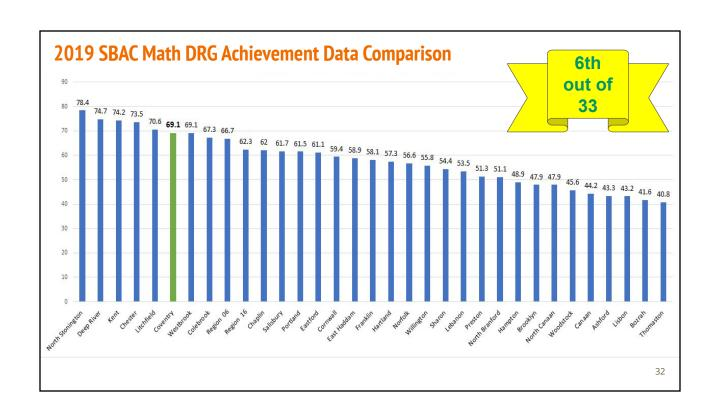
- Coventry students have been recognized in the following ways:
 - Future Problem Solvers Program International Program Placing 1st, 2nd, 3rd
 - CAS Outstanding Middle Level Scholar Leaders
 - o Honorable Mention UConn's Connecticut Writing Project
 - o Best Buddies Unsung Hero Award
 - o Best Buddies Violet Richardson Award
 - o 2nd Place at the Annual Brain Dance Awards
 - CAS Celebration of Arts Festival Honorees
 - o CT Regional Scholastic Art Awards Program Gold & Silver Key Award and Honorable Mentions
 - o Patriot's Pen Contest Local Winners
 - o Participants in the Eastern Regional Music Festival
 - Recognized as Advanced Placement Scholars by the College Board
 - Paralyzed Veterans of America Poetry Contest National Winner
 - Recipient of the 2017 Milton Fisher Scholarship for Innovation and Creativity
 - CHS Student Commended by the 2018 National Merit Scholarship Corporation (NMSC)
 - o MLK Essay Contest Winners (two years in a row) 1st and 2nd Graders
 - o Prudential Spirit of Community Award Winner CHS Freshman
 - o Roadway Safety Poster Contest Winner 4th Grader
 - \circ CNH student group and two CHS student groups were honored at the Challenge to Educational Citizenship Awards

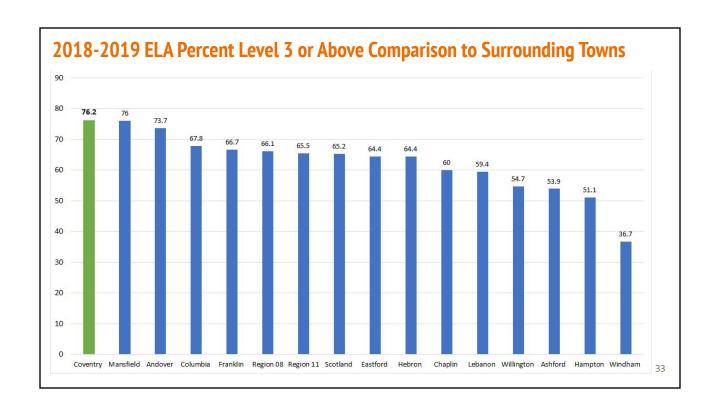
20

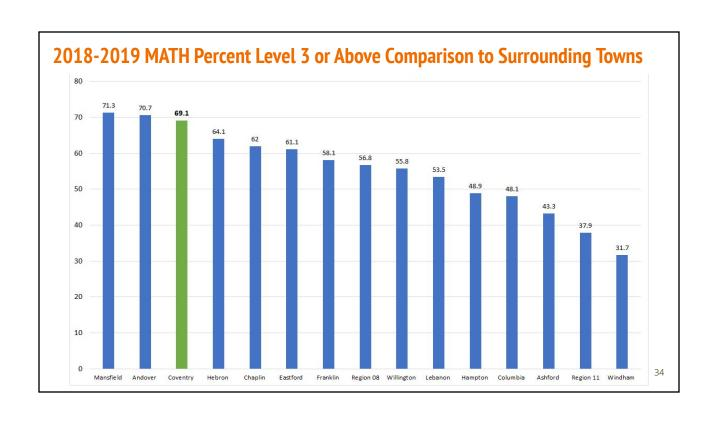
Student Achievement

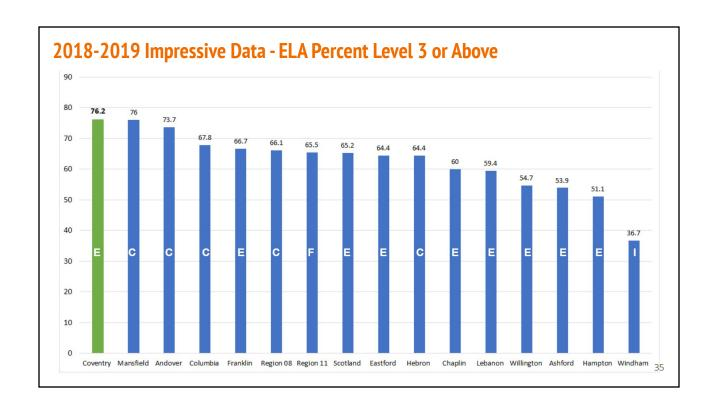


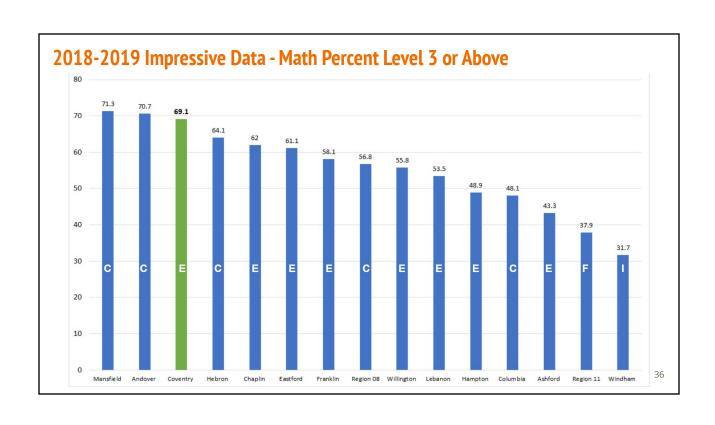










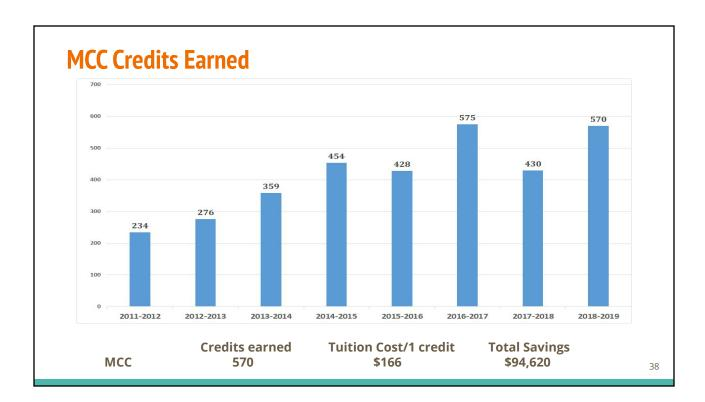


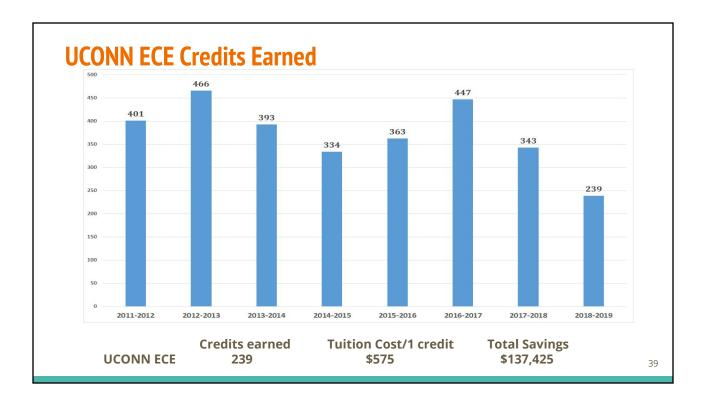
2018-2019 Impressive Data - NGSS

Grade 5, with a score of 77.9, Coventry surpassed high performing districts such as - Glastonbury, Bolton, Avon, South Windsor, Tolland, Suffield, West Hartford

Grade 8, with a score of 74.1, surpassed high performing districts such as - Glastonbury, Bolton, Suffield, West Hartford, South Windsor, Somers, Ellington

Grade 11 Average Score Scale of 1103, outperformed districts in our DRG such as -Thomaston, Region 6, East Haddam, Westbrook





Quality Education Systems = Stable Real Estate Values or Increased Values

Research has validated this claim:

- New York Times
 - https://www.nytimes.com/interactive/2017/03/30/upshot/goodschools-affordable-homes-suburban-sweet-spots.html?mcubz=1
- > Realtor.com
 - https://www.realtor.com/research/housing-insights-in-top-rated-school-districts/
- Collateral Analaytics

https://collateralanalytics.com/blog/2018/04/17/housing-values-school-quality/



Support the Journey



