

How is Reading and Writing Taught Today?

How Can I Support My Child to Become a Lifelong Reader and Writer?

Kate Alix Barone Literacy Staff Developer K-5 October 2022

Agenda

- What is involved in the process of learning how to read and write?
- How do teachers teach reading and writing?
- How can you help your child improve as a reader and writer?
- Parent Resources
- Questions & Answers

What is involved in the process of learning to read?

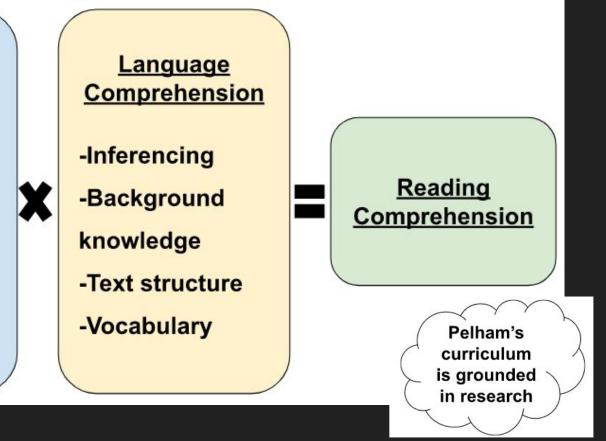
Learning to read involves:

Word Recognition

- Alphabetic principle: words are made up of letters, these letters represent sounds

- Phonemic Awareness: the ability to hear and manipulate the different sounds in words

- Phonics: an instructional method that involves matching letters to their sounds to decode words



What is involved in the process of learning to write?

• Generate Ideas

• Oral Rehearsal, Sketch (Plan)

- Draft Revise Edit
- Publish & Celebrate!



How do teachers teach reading and writing?

Reading and Writing Workshops

GOALS:

- Create confident, engaged, lifelong readers and writers
- Focus on literacy strategies, differentiated for each learner, and guided by student data
- Engage in units of study aligned to the Next Gen ELA Standards
- Build endurance, volume in a variety of genres
- Provide Frequent feedback
- Work with partners and self-assess

ELEMENTS OF WORKSHOP:

- Mini Lesson: direct, whole class instruction with a focus on skills /strategies modeled by the teacher
- Work Time/Conferring: students practice strategy/skill from the mini lesson while the teacher works with individuals or small groups
- Wrap Up/Share: students reflect/share learning with partners or as a group



ADDITIONAL LITERACY ACTIVITIES:

- Word Study
- Read Aloud
- Shared and Interactive Reading/Writing

Examples of Lesson Resources:

- 1. Writing: Third grade nonfiction writing
 - Chart: <u>Elaborate Like a Pro, Study Mentor Texts As You</u>
 <u>Go!</u>
 - Informational Illustrated Writing Checklist
- 2. Reading: Fifth grade fiction reading
 - Chart: <u>Drawing on All You Know to Read Well, &</u> <u>Interpret Texts</u>
 - <u>Learning Progression</u>

How can you help your child improve as a reader? Routines to Support Problem Solving Words:

- 1. Practice patience
- 2. Touch the text
- 3. Look before you leap
- 4. Make the leap
- 5. Reread to cross-check
- 6. Take a closer look



Burkins & Yates 2021

Why can't I skip my reading homework tonight?

Student A	Student B	Student C
Reads 20 minutes per day	Reads 5 minutes per day	Reads 1 minute per day
3600 minutes per school year	900 minutes per school year	180 minutes per school year
1,800,000 words	282,000 words	8,000 words
10 whole school days of reading	2 whole school days of reading	
By the end of 6 th grade-60 whole school days of reading	By the end of 6 th grade- 12 whole school days	

How can you help your child improve as a writer?

- Let your child see you write!
- Invite them to tell you what they want to write (oral rehearsal.)
- Ask them to read to you what they wrote and celebrate what they did do!
- If providing feedback, it should be ONLY ONE specific tip and something that can help them repeatedly.
- Encourage them to use the tools/strategies they are learning in school.


Parent Resources

- District website:
 - TEACHING & LEARNING > Academic Program K-12 > K-5 Program
- The Pelham Library
- Suggestions from your child's teacher
- Literacy Staff Developer K-5: Kate Alix

kalix@pelhamschools.org x1707

 Director of Humanities K-12: Maria Thompson <u>mthompson@pelhamschools.org</u> x1108


Additional Parent Resources



How to scan the QR Code:

 Open the camera app.
 Select the rear-facing camera in Photo mode.
 Center the QR code you want to scan on the screen and hold your phone steady for a couple of seconds.
 Tap the notification that pops up to open the link. (You will need to be connected to the internet to do this.)

Handouts: Two Articles from Reading Rockets
1. Simple Yet Powerful Things To Do While Reading Aloud
2. Building Your Child's Vocabulary



Thank you for attending!

Questions & Answers