

Year: 2021 Number of Students Surveyed: 1,227 Grade: 10 Sex: All

Background:

% of Students

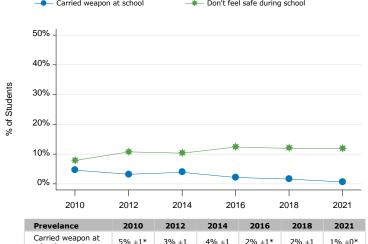
• Feeling safe is vital for a positive school climate and learning environment. RCW 28A.320.125 requires all public school districts and public schools to have current school safety plans and procedures in place.

For More Information:

- Office of Superintendent of Public Instruction (OSPI) School Safety Center: https://www.k12.wa.us/student-success/health-safety/school-safety-center
- Washington State Department of Health Injury and Violence Prevention Program https://www.doh.wa.gov/YouandYourFamily/InjuryandViolencePrevention

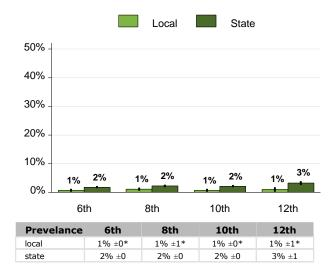
Violent Behavior and School Safety Grade 10, 2021 50% 40% % of Students 30% 20% 12% 7% 10% 5% 2% 1% 0% Gang Carried Don't feel Gangs at member weapon at school safe during school school because felt unsafe

Violent Behavior and School Safety 2010-2021, Grade 10 Carried weapon at school

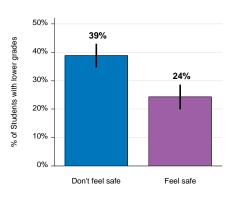


Prevelance	2010	2012	2014	2016	2018	2021
Carried weapon at school	5% ±1*	3% ±1	4% ±1	2% ±1*	2% ±1	1% ±0*
Don't feel safe during school	8% ±2*	11% ±2*	10% ±2	12% ±2	12% ±2	12% ±2

Carried a Weapon at School Compared to the State, All Grades, 2021



Statewide Relationship between Lower Grades and Not Feeling Safe at School Grade 10, 2021



Statewide, more 10th graders who don't feel safe during school report lower grades in school (C's, D's or F's) compared to those who feel safe.

Washington HYS results generated at AskHYS.net on 03-15-2022



Year: 2021 Grade: 12 Sex: All Number of Students Surveyed: 752

Background:

% of Students

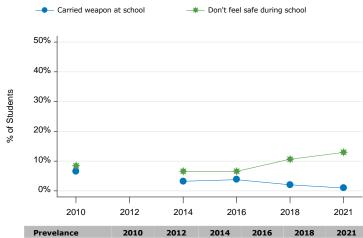
• Feeling safe is vital for a positive school climate and learning environment. RCW 28A.320.125 requires all public school districts and public schools to have current school safety plans and procedures in place.

For More Information:

- Office of Superintendent of Public Instruction (OSPI) School Safety Center: https://www.k12.wa.us/student-success/health-safety/school-safety-center
- Washington State Department of Health Injury and Violence Prevention Program https://www.doh.wa.gov/YouandYourFamily/InjuryandViolencePrevention

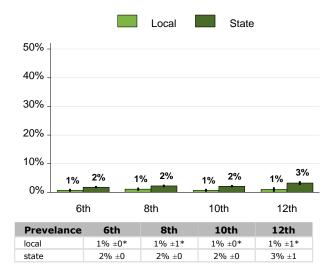
Violent Behavior and School Safety Grade 12, 2021 50% 40% % of Students 30% 20% 13% 10% 7% 10% 5% 1% Gang Carried Don't feel Gangs at member weapon at school safe during school school because felt unsafe

Violent Behavior and School Safety 2010-2021, Grade 12

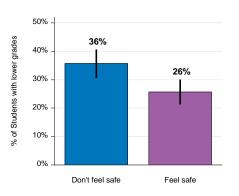


Carried weapon at 7% ±2 S 3% ±1 4% ±2 2% ±1 1% ±1 school Don't feel safe 8% ±2 7% ±2 7% ±2 11% ±2° 13% ±3 during school

Carried a Weapon at School Compared to the State, All Grades, 2021



Statewide Relationship between Lower Grades and Not Feeling Safe at School Grade 12, 2021



Statewide, more 12th graders who don't feel safe during school report lower grades in school (C's, D's or F's) compared to those who feel safe.

Washington HYS results generated at AskHYS.net on 03-15-2022 Prevalence is displayed with 95% confidence intervals (as ± or black bar |)



Year: 2021 Grade: 6 Number of Students Surveyed: 1,346 Sex: All

Background:

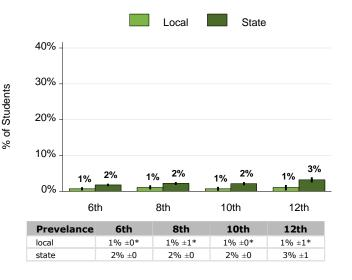
• Feeling safe is vital for a positive school climate and learning environment. RCW 28A.320.125 requires all public school districts and public schools to have current school safety plans and procedures in place.

For More Information:

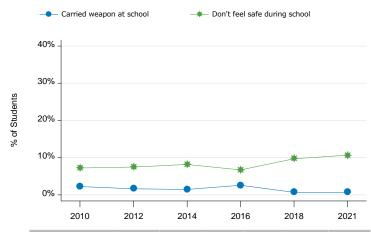
- Office of Superintendent of Public Instruction (OSPI) School Safety Center: https://www.k12.wa.us/student-success/health-safety/school-safety-center
- Washington State Department of Health Injury and Violence Prevention Program https://www.doh.wa.gov/YouandYourFamily/InjuryandViolencePrevention

Violent Behavior and School Safety Grade 6, 2021 40% 30% % of Students 20% 11% 10% 1% N/A N/A N/A 0% Carried Don't feel Gang Gangs at school membe weapon at safe during school school because felt unsafe

Carried a Weapon at School Compared to the State, All Grades, 2021

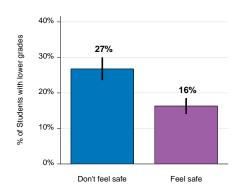


Violent Behavior and School Safety 2010-2021, Grade 6



Prevelance	2010	2012	2014	2016	2018	2021
Carried weapon at school	2% ±1	2% ±1	2% ±1	3% ±1*	1% ±0*	1% ±0
Don't feel safe during school	7% ±1	8% ±1	8% ±1	7% ±1	10% ±2*	11% ±2

Statewide Relationship between Lower Grades and Not Feeling Safe at School Grade 6, 2021



Statewide, more 6th graders who don't feel safe during school report lower grades in school (C's, D's or F's) compared to those who feel safe.



Year: 2021 Number of Students Surveyed: 1,295 Grade: 8 Sex: All

Background:

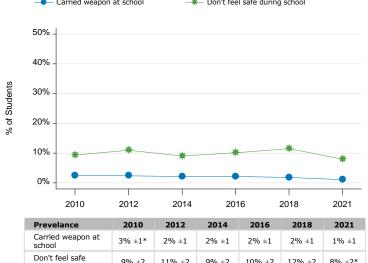
• Feeling safe is vital for a positive school climate and learning environment. RCW 28A.320.125 requires all public school districts and public schools to have current school safety plans and procedures in place.

For More Information:

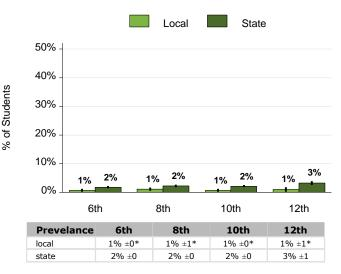
- Office of Superintendent of Public Instruction (OSPI) School Safety Center: https://www.k12.wa.us/student-success/health-safety/school-safety-center
- Washington State Department of Health Injury and Violence Prevention Program https://www.doh.wa.gov/YouandYourFamily/InjuryandViolencePrevention

Violent Behavior and School Safety Grade 8, 2021 50% 40% % of Students 30% 20% 8% 10% 5% 3% 2% 1% 0% Don't feel Gang Carried Gangs at member weapon at school safe during school school because felt unsafe

Violent Behavior and School Safety 2010-2021, Grade 8 Carried weapon at school



Carried a Weapon at School Compared to the State, All Grades, 2021



Statewide Relationship between Lower Grades and Not Feeling Safe at School Grade 8, 2021

11% ±2

9% ±2

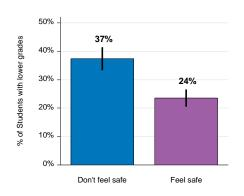
10% ±2

12% ±2

8% ±2*

9% ±2

during school



Statewide, more 8th graders who don't feel safe during school report lower grades in school (C's, D's or F's) compared to those who feel safe.

Washington HYS results generated at AskHYS.net on 03-15-2022