

AVON HIGH SCHOOL NEW STUDENT INFORMATION

7575 EAST COUNTY ROAD 150 SOUTH AVON, IN 46123 PH. 317-544-5000

HTTPS://AHS.AVON-SCHOOLS.ORG



ANNUAL NOTICES TO PARENTS/GUARDIANS

- AVON COMMUNITY SCHOOL CORPORATION'S ANNUAL NOTICES TO PARENTS AND GUARDIANS CAN BE FOUND ON THE CORPORATION WEBPAGE UNDER THE PARENT TAB. THIS INFORMATION OUTLINES OUR POLICIES AND PRACTICES REGARDING ITEMS SUCH AS:
- DATA PRIVACY PRACTICES (OPT OUT FORM AVAILABLE)
- NOTICE OF NON-DISCRIMINATION
- ANTI-HARASSMENT AND ANTI-BULLYING POLICIES
- SCHOOL BOARD POLICY REGARDING STUDENT RECORDS
- PLEASE VISIT <u>HTTPS://WWW.AVON-SCHOOLS.ORG/PARENTS</u> FOR DETAILED INFORMATION.



WE ARE AVON, WE ARE ONE.

During your time here at Avon High School, you will frequently hear our motto, "We are Avon, We are One" and see it in social media communications as a hashtag #WeAreAvonWeAreOne. The A.R.E. stands for Accountable, Respectful, Engaged. These qualities are the foundation of what makes Avon students great, and it is our desire that all Avon students develop these traits throughout their time here at AHS. As a school staff, we hope to model these qualities daily to ensure the learning environment at our schools is one of community, safety, and excellence.

A student handbook/agenda will be provided to you at the start of your enrollment. Please take time to read it thoroughly and make sure your parent/guardian has an opportunity to review it as well. This is vital information to help ensure all students, staff, and parents are interacting in a way that shows they are Accountable, Respectful, and Engaged.

Note: should you lose your student handbook/agenda, there will be a \$5.00 replacement fee. Additionally, there will be a \$1.00 fee to replace your student ID. You are required to always have both items with you. Students can carry their backpack in school, so it is suggested that you keep the handbook in a pocket of the backpack and your ID in an easily accessible location such as your wallet or a lanyard.



WELCOME TO THE AVON HIGH SCHOOL FAMILY!


• WE'RE GLAD YOU'RE HERE! TO HELP YOU FEEL AT HOME, WE'VE CREATED A WELCOME PACKET FILLED WITH HELPFUL INFORMATION TO EASE YOUR TRANSITION TO AVON HIGH SCHOOL. FOR THOSE OF YOU WITH MULTIPLE CHILDREN THROUGHOUT THE CORPORATION, PLEASE REFERENCE THE INFORMATION BELOW REGARDING SCHOOL HOURS AND CONTACTS FOR ENROLLMENT.

Tier	School	Start/End Times	
1	AIS East	7:25 a.m 2:10 p.m.	
'	AIS West	7:30 a.m 2:15 p.m.	
	Avon High School		
2	Cedar Elem	8:25 a.m 3:10 p.m.	
2	Sycamore Elem	18:25 d.III 5:10 p.III.	
	Maple Elem		
	AMS North	- 9:20 a.m 4:05 p.m.	
	AMS South		
3	Hickory Elem	9:25 a.m 4:10 p.m.	
	River Birch Elem		
	Pine Tree Elem		
	White Oak Preschool	AM - 8:35 - 11:05	
		a.m.	
		PM - 1:05 - 3:35 p.m.	

Avon High School	317-544-5000	7575 East 150 South Avon, IN 46123	
Avon Middle School North	317-544-5500	1251 N. Dan Jones Road Avon, IN 46123	
Avon Middle School South	317-544-5700	7199 East U.S. Highway 36 Avon, IN 46123	
Avon Intermediate School East	317-544-5800	174 S. Avon Ave. Avon, IN 46123	
Avon Intermediate School West	317-544-5900	176 S. Avon Ave. Avon, IN 46123	
Cedar Elementary	317-544-6200	685 S. Avon Ave. Avon, IN 46123	
Hickory Elementary	317-544-6300	907 S. Avon Ave. Avon, IN 46123	
Maple Elementary	317-544-6400	7237 East U.S. Highway 36 Avon, IN 46123	
Pine Tree Elementary	317-544-6500	7866 East 100 South Avon, IN 46123	
River Birch Elementary	317-544-6800	5456 East 75 North Avon, IN 46123	
Sycamore Elementary School	317-544-6600	7878 East 100 North Avon, IN 46123	
White Oak Elementary School	317-544-6700	7221 East U.S. Highway 36 Avon, IN 46123	

CORPORATION SCHOOL YEAR CALENDAR

HIGH SCHOOL GRADUATION CEREMONIES HAVE TRADITIONALLY BEEN HELD ON THE LAST FRIDAY IN MAY. COMMENCEMENT FOR THE AVON HIGH SCHOOL CLASS OF 2023 IS TENTATIVELY SET FOR FRIDAY, MAY 26TH, 2023 AT 7 PM AT THE INDIANA CONVENTION CENTER.



STUDENT SCHEDULES

At the start of each semester, students will receive a version of this schedule that reflects their specific courses.

Avon High School 2019-2020 Schedule

Term	Period	Course #	Course Name	Teacher	Room
19-20	8(A)	9999	SRT	Copeland, James D	F108
S1	1(A)	0975	AP ENVIRONMENTAL SCIENCE A	Kern, Lisa C	134
S1	2(A)	1784	SPEECH	Langford, Linda K	A217
S1	3(A)	0723	ALGEBRA II HON A	Ritter, Mary M	D210
S1	4(A)	0234	PRINCIPLES OF MARKETING	Hartnagel, Ralph E	C202
S1	5(A)	1727	ENGLISH 11 A	Fornek, Daniel F	D211
S1	6(A)	1197	ADV PHYS COND A	Smith, Dameion E	WTRM
S1	7(A)	1091	VU AMER HIST I 139	Bright, Aron D	A202

At AHS, we follow a modified daily schedule. Please see below for the typical weekly schedule.

Avon High Sch	ool Bell Schedule
---------------	-------------------

Monday	Tuesday	Wednesday	Thursday	Friday
7 Period Day	Α	В	С	7 Period Day
1				1
8:25 - 9:12	1	2	1	8:25 – 9:12
2	8:25 - 9:33	8:25 - 9:33	8:25 - 9:33	2
9:18-10:05	2	SRT	3	9:18-10:05
3	0.20 40.52	9:39 - 10:53	0.20 40.52	3
10:11 - 11:04 Announcements (10:11-10:17)	9:39 - 10:53 Announcements (9:39-9:45)	9:39-9:45 Announcements 9:45-9:50 Black Passing 9:50-10:24 Black SRT 10:25-10:29 Gold Passing 10:29-10:53 Gold SRT	9:39 - 10:53 Announcements (9:39-9:45)	10:11 - 11:04 Announcements (10:11-10:17)
4	3	4	4	4
11:10 - 12:31	10:59 - 12:42	10:59 - 12:42	10:59 - 12:42	11:10 - 12:31
A Lunch: 11:04-11:29 B Lunch: 11:35-12:00 C Lunch: 12:06-12:31	A Lunch: 10:53-11:23 B Lunch: 11:29-11:59 C Lunch: 12:12-12:42	A Lunch: 10:53-11:23 B Lunch: 11:29-11:59 C Lunch: 12:12-12:42	A Lunch: 10:53-11:23 B Lunch: 11:29-11:59 C Lunch: 12:12-12:42	A Lunch: 11:04-11:29 B Lunch: 11:35-12:00 C Lunch: 12:06-12:31
5				5
12:37 – 1:24	5	6	5	12:37 – 1:24
6	12:48 – 1:56	12:48 – 1:56	12:48 – 1:56	6
1:30 - 2:17		_	_	1:30 - 2:17
7	6	/	/	7
2:23 – 3:10	2:02 - 3:10	2:02 - 3:10	2:02 - 3:10	2:23 – 3:10

STUDENT SUPPORT TEAMS

LAST NAMES A-DEB — MRS. ELIZABETH THARP, ADMIN

- A-BOW MRS. TONYA BESS, COUNSELOR
- BOX-DEB MR. KENNETH COOK, COUNSELOR

LAST NAMES DEC-JAC - DR. DAN PEO, ADMIN

- DEC-GENS MR. DAVE THOMPSON, COUNSELOR
- GENT-JAC MRS. RANDI PERRY, COUNSELOR

LAST NAMES JAD-OLZ - MS. EMILY GARRETT, ADMIN

- JAD-MALL MR. DUSHAUN GOINGS, COUNSELOR
- MALM-OLZ MRS. EMMA MYERS, COUNSELOR

LAST NAMES OMA-THI – MRS. KELLIE RODKEY, ADMIN

- OMA-SAM MS. TIFFANY RAIDY, COUNSELOR
- SAN-THI MR. NATHAN ELLIS, COUNSELOR

LAST NAMES THJ-Z, EARLY GRADS, CCR - DR. AARON WILLIS, ADMIN

- THJ-Z MR. ELLIOTT DOAN, COUNSELOR
- EARLY GRADS, CCR MRS. JUDY GARCIA, COUNSELOR

DEANS OF STUDENTS

LAST NAMES A-MALL – MR. KYLE NELSON

LAST NAMES MALM-Z – MR. NEIL LINVILLE

SPECIAL EDUCATION – MR. ROBB KING



Notification system for emergency alerts, general notifications, and report card delivery. Parents, you should automatically receive notifications via the mobile phone number and/or email address provided to the school.



After downloading the app, you will be asked for a school corporation code. Please use KCTN to link to the ACSC portal.

Parents: you will use your personal account information to log in.

Students: you will use the schoolprovided information to log in



Parents: Use the credentials from vour account setup (email/username and selected password)-a letter with instructions will be mailed home within days of enrollment

Students: Log-in using your Office 365 credentials



My Stop is the bus location tracking system being implemented at the start of the 2020-2021 school year.

Additional information can be found on the ACSC Transportation website

https://www.avonschools.org/service s/transportation



Log-in to Titan School Solutions for electronic deposits to lunch accounts, complete an application for free/reduced meal service., and make a payment on vour student(s) book fees.



School

Menus

Download

the app,

choose a

school

corporation,

pick your

favorite Avon

school(s).

Daily menus

available for

breakfast

and lunch.

rSchool Today is the calendar management program used by **Avon High School** administrative staff to communicate upcoming events and activities. The app allows you to chose by sport, club, or specific performing arts group.

TECHNOLOGY APPLICATIONS

A variety of technology applications are utilized by students to complete coursework, view their academic progress, and plan for college and/or careers. Parents are encouraged to familiarize themselves with the applications as well.

Office 365-Avon Community School Corporation

Brief Overview

Office 365 gives students 100 GB of online storage accessible from anywhere they have an Internet connection. Students also have access to the Microsoft Office Suite through Office 365.

Access at school or home

- 1. Open your web browser then visit https://www.avon-schools.org
- 2. Click on the icon labeled "Student"
- 3. Choose the Office 365 icon from the list on the right side of the webpage
- 4. Type in your school email address (Student ID number@students.avon-schools.org) and press enter. If prompted for a password, please enter the password associated with your school-issued laptop or network connectivity (for BYOD users).

First Time Access to Office 365

The first time logging in to Office 365 it will automatically perform the setup process. This process could take up to 20 minutes. Once started you do not need to stay logged in for the process the complete. If you do not have access to Microsoft Office 365 on your home PC you may also download the Office Suite from this site for free!

Naviance Family Connection

Naviance is a college and career planning website the students will use during their Prep for College and Careers course as well as with their counselors as they schedule and plan for completion of graduation requirements and post-grad career aspirations. To access Naviance, please follow the instructions below:

- 1. Go to the Naviance website: www.connection.naviance.com/avonhs.
- 2. Click on Parent/Student login
- 3. Username=student ID number
- 4. Password= same password used for ACSC network connectivity (Office 365, Schoology)

*If you experience problems logging in to Naviance, please contact Mrs. McGranahan in the ALC Guidance office at 317-544-5000 ext. 5319 or email CLMcGranahan@avon-schools.org





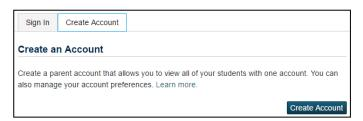
TECHNOLOGY APPLICATIONS (continued)

Parents may also set up their own PowerSchool and Schoology accounts so they can monitor their student's academic progress. Assistance with logging in to either site can be provided by calling the AHS Guidance Office at 317-544-5000 x5220 (A-JAC) or x5221 (JAD-Z.)



PowerSchool offers students and parents real-time access to grades, attendance, and class information. An Internet connection is the only requirement for success. All information about your child is secure and only available to you. Individualized and detailed instructions on how to access PowerSchool will be provided to you at enrollment.

To create a parent/guardian account, click the "Create Account" link found at https://powerschool.avon-schools.org/





Schoology is a learning management system utilized by teachers to communicate course materials and due dates to students. This program is also utilized in the event of an E-Learning day.

<u>Parents</u>: Use the credentials from your account set-up (email/username and selected password)-a letter with instructions will be mailed home within days of enrollment.

Students: Log-in using your Office 365 credentials.

After logging in, you should see "courses, groups, student name" on the top line and "summary, grades, calendar" on the second line. With the exception of "grades", this information is real-time and should be used daily to keep up-to-date on assignments due and/or upcoming (utilize Power School for actual grades).



TECHNOLOGY SERVICES

Students will utilize a laptop for both classroom activities and homework. Rentals are available through the school or students may bring their own device (BYOD) to school. Personal laptops must meet the following criteria (tablets not supported):

Current Version of Windows 10 Laptop required

- o Must have keyboard
- o Minimum 4GB RAM
- o Wifi card must support 5 GHz
- o 128 GB hard drive
- o Intel Core i3 or AMD Ryzen 3 Mobile

Instructions for setting up student network connectivity

(Must be completed at an ACSC location with wired access to the network)

For ALL students (ACSC rentals and BYOD):

- 1. Log-in to a school desktop computer using the following info:
 - a. Username=student ID number
 - b. Password= changeme (only if it's the first time logging in to the network; student will be prompted to enter their own password)
- 2. Rental laptops will automatically connect to the ACSC wireless network
- 3. BYOD users should visit the technology center with their laptop for assistance connecting to the ACSC wireless network

Intel based MAC Laptops 2015 and later

- o Must have keyboard
 - o Wifi card must support 5 GHz
 - o Current Version of Windows 10 installation recommended but not required
 - o https://support.apple.com/en-us/HT201468

Laptop Insurance

Worth Ave. Group is offering a special discount to students and faculty of Avon Community School Corporation (Avon, IN) to insure the school-issued laptops. Insurance with Worth Ave. Group will protect the device against: *Accidental Damage, Theft, Fire, Flood, Natural Disasters, Power Surge and Vandalism.* This insurance policy will provide full replacement cost coverage and will protect the item worldwide (on and off school grounds). The policy is also transferable to a replacement unit.

Visit https://my.worthavegroup.com/acsc for more information.

CLINIC SERVICES

Avon Schools uses the online service CareDox as a tool for parents to provide medical information. The system enables student immunization information, physical exam results, medication information, and nurse visits to be stored securely and compliance with HIPAA and FERPA regulations. Families are able to access CareDox at any time from their computer, smartphone, or tablet to see their student's activity in the clinic and will receive nightly communication regarding any clinic visits that may have occurred. Please make sure you've signed up for an account with CareDox utilizing the email link you will receive over the summer with directions.

- Please make sure your student is up-to-date with required immunizations. Students who are not properly immunized with be excluded from school after 20 days.
- Avon Schools have acetaminophen, ibuprofen, and antacid in the clinic. These can be given at
 the discretion of the school nurse to any student who has permission. Any additional over-thecounter medications (including cough drops) will be kept in the clinic and need to be supplied by
 the parent. All over-the-counter permission is provided via CareDox. All medication must be in
 the original unopened container. Over-the-counter medications sent in to school will be kept
 until the end of the school year unless directed otherwise.
- A completed Prescription Medication and Hold Harmless Release Form must be completed and signed in order for your child to receive any prescription medications at school. This form is available on the school website under the forms tab or from the clinic. Prescription medications must be in the original prescription container with a pharmacy label. Any controlled substances will need to be brought in by a parent or guardian and may not be transported by the student. Medication prescribed three times a day is easiest given before school, after school, and at bedtime.
- Please keep any phone numbers and contact information up-to-date with the Guidance office. You never know when the nurse may need to contact you in an emergency!
- Having your child eat breakfast will prevent many of the morning headaches and stomachaches seen in the clinic.
- The Health Services Staff are here to help in any way during the school year. Please let your child's school nurse know if you have any health concerns or questions about your child. Healthy children learn better!

The following guidelines will be used in determining when to send a child home:

- 1. Fever > 100 F. Children who are ill should be fever-free for 24 hours without the use of fever-reducing medication before attending school.
- 2. Witnessed vomiting or diarrhea (defined as 2 or more liquid stools in a 12-hour period.) Children who are ill should be free from vomiting or diarrhea for 24 hours before attending school.
- 3. Suspicion of untreated conjunctivitis, or pink eye (redness of the whites of the eyes with purulent drainage). If pink eye is diagnosed, drops need to be used for 24 hours before attending school.
- 4. Suspicious rashes that may be contagious.
- 5. Injury that may require further evaluation and treatment.
- 6. Untreated head lice presence of live lice.
- 7. Suspicion of an untreated contagious condition. If an infection has been diagnosed, children need to be on antibiotics for 24 hours before attending school.
- 8. A condition or illness that is causing such severe symptoms that the student is unable to function in class. Examples include severe headaches, continuous cough, persistent stomachache, etc.

We look forward to taking care of your child during this school year. If you have any questions, please contact your school nurses.

Amy Gaddis RN, Traci Rossok LPN, Deborah Woernle RN School Nurses, Avon High School 317-544-5025



TRANSPORTATION SERVICES

Transportation services are available for all students within the Avon Community School Corporation boundaries. Freshmen, sophomores and juniors are automatically assigned to a bus. Because many of our seniors either drive to school or ride to school with friends who drive, bus services is not automatically assigned. For those seniors who need transportation services, a parent/guardian must notify the transportation support staff by calling 317-544-6140.

**Due to COVID-19, all bus riders must be registered with transportation!

ACSC Transportation utilizes a program called **ELink** to allow parent access to their student(s) bus information. For students enrolling prior to the start of the new school year, parents may visit the transportation webpage **beginning Monday**, **July 18**, **2022** to obtain directions on how to access **ELink**. Parents will also find additional information on how to obtain their child's **ELink** username/password. Parents are encouraged to check ELink often as bus stops may be slightly altered due to new students enrolling daily. Please have your child at their assigned bus stop five (5) minutes prior to their scheduled pickup time.

Transportation's website can be found here: https://www.avon-schools.org/services/transportation

STUDENT DROP-OFF/PICK-UP PROCEDURES

THERE ARE THREE DIFFERENT DROP-OFF ZONES

- Door #1 is located at the main entrance of the school and is open at 7:30 am. Enter from 150 South by the sign and flagpole. If you enter at the stoplight, you will find a gate closed that will not allow cars into the front parking area during school hours, and you will be directed to the entrance at Door #33. The parking area traffic is ONE WAY only. Please pull forward as far as possible to drop students in the "drop-off zone" by the sidewalk. Cars may then pull around the parking area back to the entrance at 150 South. During drop-off times, cars will only be allowed to exit by making a right turn onto 150 South toward Dan Jones Road.
- **Door #33** is the Auditorium/Commons/Cafeteria entrance, which is located in the back of the school. Enter the campus from 150 South at the stoplight, turn to the right and proceed past staff parking and performing arts wing to the drop off area at Door #33. Please exit this area towards the entrance at 150 South.
- Door #28 is the main entrance for the Fieldhouse. Enter the campus from Dan Jones Road and follow the drop off area at the back of the Fieldhouse just past the tennis courts. Each morning, this door will be locked promptly at 8:00, so students should be dropped off before then.

WHERE DO I STOP AND LET OUT MY STUDENT?

All three "drop-off zones" are clearly marked along the curb where students should exit vehicle and walk to the door. Zones are marked so that multiple vehicles can pull up to the curb at once and unload students. Please pull as far forward as possible before allowing your student to exit vehicle. Staff members will be present to help direct you; please follow their instructions.

The safest place for students to get out of vehicle is at the curb.

WHEN MAY STUDENTS ENTER THE BUILDING?

School begins at 8:25 a.m. and ends at 3:10 p.m. Students at the Main Entrance (Door #1) and Door #28 (Fieldhouse) will be able to enter the building at 8:05 a.m. Students entering at Door#33 (Commons) will be able to gather in the commons area at 8:05 a.m. A bell will ring at 8:10 a.m. to dismiss all students into the hallways and classrooms of the building. Students may leave the building after 3:10 p.m. unless they are remaining at school for academic help, serving an after-school detention, attending a school-sponsored activity, or remaining under the direct supervision of a teacher or coach.

STUDENT DROP-OFF/PICK-UP PROCEDURES (continued)

WHERE DO I PARK TO PICK UP STUDENTS AT THE END OF THE DAY?

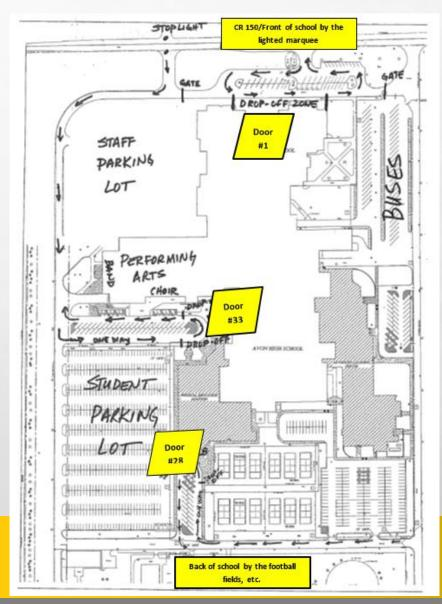
While waiting for dismissal you can park along the curb at designated locations. Please use all available curb space, and do not leave your vehicle unattended. Once students are dismissed and vehicles begin to leave you need to continue to pull forward until you reach the end of the line, or your student arrives, and you pull out of line to leave.

If there is no curb space available when you arrive pull around the vehicles parked at the curb, and park in an available parking space. There should be several parking spaces available at all doors.

Students may only be picked up at the curb as we do not want them crossing in front of moving traffic.

A police officer is on campus during arrival and dismissal times. In addition, staff members are on duty at all student entrances to assist with traffic flow. Given the tremendous traffic at peak times we have encountered very few accidents.

Our first goal is to ensure the safety of our students. We ask that you and your child(ren) adhere to the policies and patterns as established above. Should you have questions regarding the drop-off/pick-up procedures, please contact your child's administrator.



PARENT FAQ and GENERAL INFORMATION

Who do I contact if my child will be absent from school and how do I get homework?

- Please call the automated attendance line at 544-5000 and follow the menu prompts by 10:00 AM each day of the absence.
- For extended absences (two or more days), students should refer to Schoology to check on assignments posted by their teachers. Using the Schoology messaging feature, student and teachers can communicate about questions the student may have or other specifics of the assignments.
- If you or your child notice that the teacher has referred to items not available on Schoology, you or your child may request homework assignments through the Guidance Office Secretary.

 Students should exhaust all Schoology options prior to initiating a homework request with the guidance office.
- Homework requests can be made by calling 317-544-5000 ext. 5220 (A-JAC) or x5221 (JAD-Z.) All requests should be made prior to 10:00 AM, so that the teachers have time to fulfill the requests by 3:00 PM the same day. The earlier in the day the request is made the more likely homework assignment requests can be filled to the satisfaction of all. Homework may be picked up in the Guidance Office between the hours of 3:00 and 4:00 PM.

What do I do if my child has a midday medically-related appointment?

- Please send a note in with your child in the morning for release to go to the appointment. Specify the date and the time to be picked up. Your child should take the note to Student Services before school starts to get an early release slip and then report to A101 or Door 33 (depending on parent pickup or student vehicle location) to be checked out by a door supervisor.
- Upon returning to school, your child must bring absence confirmation slips from the medical provider. Failure to bring the confirmation slips will result in unexcused absences. These slips can be provided to the Student Services secretaries.

When do we receive a bill for student fees?

• For students who begin school prior to mid-September, a bill for student fees will be issued mid-August. The bill will specify the due date and treasurer information in case payment arrangements need to be made. For students enrolling after the September issuance of student fee bills, a bill will be issued within a week of your student's start date

To access to the AHS Parent information pages, please visit: https://ahs.avon-schools.org/ahs-parents

To access the AHS Events calendar, please visit: https://ahs.avon-schools.org/about/ahs-events

STUDENT FAQ AND GENERAL INFORMATION

Visit the Main Guidance Office for the following:

- Locker information or issue with opening your locker
- Power School password reset
- Social/emotional issues and/or conflict with other students (you may also message your counselor to set an appointment if the issue doesn't warrant immediate attention; if it's a personal emergency, please come to Guidance!)
- Grades (only after speaking directly with your teachers)

Visit Student Services for the following:

- · Reporting a potential threat to student safety
- Requesting a locker
- Lost and found (there is also a lost and found in the cafeteria for items left behind at lunch)
- Pre-arranged early dismissal
- Absence/tardy notes

*Schoology and other technology issues handled by the Technology Department located in the Media Center

To access to the Avon High School Student webpage with direct access to many of the applications utilized in the classroom, please visit

https://ahs.avon-schools.org/ahs-students

^{*}Parking passes issued in the Athletic Office

EXTRACURRICULAR ACTIVITIES-SPORTS

The Avon Athletic Department offers 20 IHSAA sponsored sports along with cheerleading for its students. They break down into the following seasons:

Football

Boys/Girls Cross Country

Volleyball

Girls Golf

Boys/Girls Soccer

Boys Tennis

Cheerleading

WINTER

Boys/Girls Basketball

Wrestling

Boys/Girls Swim & Dive

Cheerleading

SPRING

Softball

Baseball

Boys/Girls Track & Field

Girls Tennis

Boys Golf

Co-ed Unified Track & Field

We hope that you consider participating in athletics at Avon High School. One thing to keep in mind is that you must have a physical, completed forms and approval on Privit before you are able to participate in <u>any</u> conditioning or try outs. To register on Privit please visit the following link: https://avonorioles-in.e-ppe.com/index.jspa

Josh Larsh

Athletic Administrator

JDLarsh@avon-schools.org

Lance Larkey

Assistant Athletic Administrator

LALarkey@avon-schools.org

Sarah Hancock

Athletic Secretary

SFHancock@avon-schools.org

Amy Lex

Athletic Treasurer

ALLex@avon-schools.org

EXTRACURRICULAR ACTIVITIES-PERFORMING ARTS

At the helm of the various performing arts programs offered at Avon High School, you will find exceptional leaders that contribute to the ACSC philosophy of developing the "whole child."

For more information about the performing arts programs, please visit: https://ahs.avon-schools.org/performing-arts You may also contact Cathy Klemmensen, Performing Arts Secretary, at 317-544-5093 or CMKlemmensen@avon-schools.org.

CLUBS AND CO-CURRICULAR ACTIVITIES

With over 50 clubs, Avon High School offers the opportunity for every student to find an activity that interests them and provides an opportunity to build friendships with like-minded students. Here is a sampling of some of the clubs offered at Avon High School:

- African Diaspora
- Avon Thespian Troupe
- Book Club
- BPA (Business Professionals of America
- DECA
- Disney Club
- Eco-Club (science club)
- Esports
- Fashion Club
- FCCLA (Family Career and Community Leaders of America)
- French, German, Japanese, and Spanish Clubs
- GSA (address discrimination and educate about the LGBTQ community)

- Interact Club
- Multi-cultural Club
- PBIS (create positive school culture)
- Peer Pals
- Pre-Med
- Quiz Bowl
- Robotics Club
- Spell Bowl
- Step Club
- Student Television Network

For a full list of all clubs and descriptions, please visit: https://ahs.avon-schools.org/ahs-students/clubs









