

# **Issaquah School District**

**3rd Grade Survey Spring 2019** 



Report created by Panorama Education



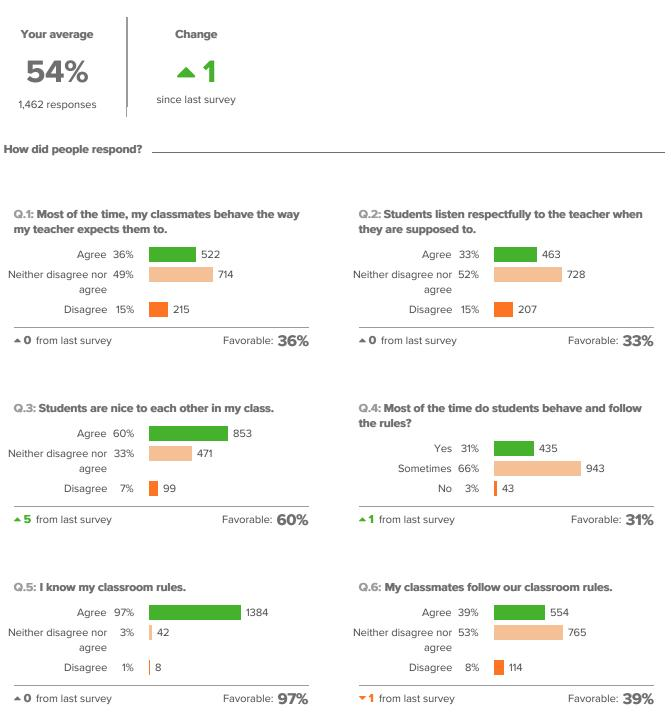
## Summary

Topic Description	Results
Climate	<b>54%</b>
Communication	since last survey 73% 1
Expectations and Rigor	since last survey
Instruction	o since last survey 86%
Sense of Belonging	<ul> <li>► 2</li> <li>since last survey</li> </ul>
	<b>44%</b> O since last survey
Support	67% - 3 since last survey
Supportive Relationships	66% 2 since last survey

1,462 responses

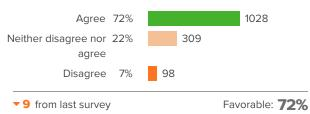


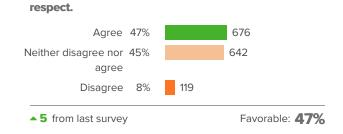
## Climate





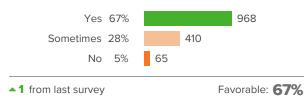
Q.7: There are consequences for students who break the rules at school.





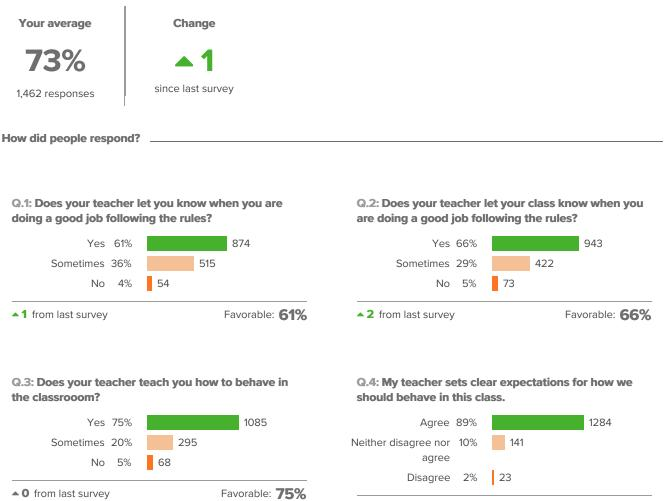
Q.8: Students at my school treat each other with

#### Q.9: Do you feel safe at school?





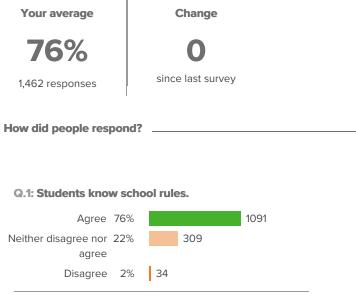
# Communication



If the survey

Favorable: 89%

# **Expectations and Rigor**



▲ 0 from last survey

Favorable: 76%



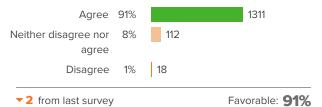
## Instruction



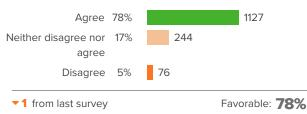
Q.1: Does your teacher listen to what you have to say when it is your turn to speak in class?





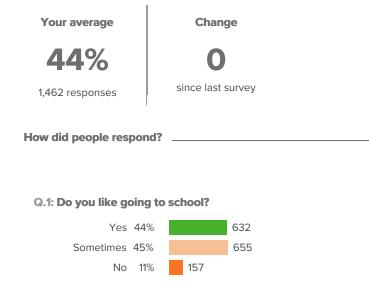


# Q.3: I feel okay asking the teacher for help when I need it.





# Sense of Belonging



▲ 0 from last survey

Favorable: **44%** 

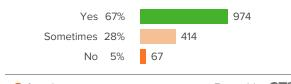


# Support

Your average	Change
<b>67%</b>	₹3
1,462 responses	since last survey

How did people respond? \_

Q.1: When students in your class do not follow the rules, does your teacher help them so they can behave better next time?



▼ 3 from last survey

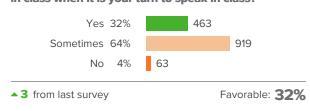
Favorable: 67%



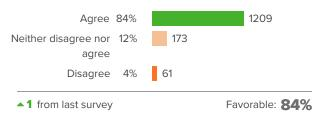
# **Supportive Relationships**



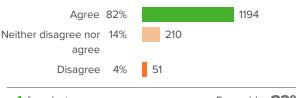
Q.1: Do your classmates listen to what you have to say in class when it is your turn to speak in class?



Q.2: There is an adult at school I can go to if I have a problem, or need help with something.



#### Q.3: The adults at this school care about me.



▲1 from last survey

Favorable: 82%



# **Other questions**

How did people resp	ond?				
Q.1: I know my sch	ool rul	es.			
Agree	96%		1376		
Neither disagree nor agree	4%	50			
Disagree	1%	11			
▲ 0 from last survey		Fav	orable: <b>96%</b>		