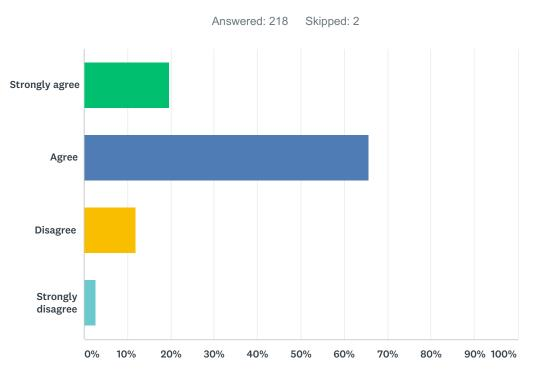


Eighth Grade Technology and Exit Survey 2017

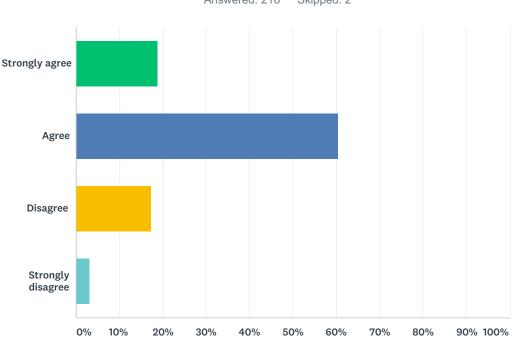
	0%	10%	20%	30%	40%	50%	60%	70%	80%	90% 100%	
ANSWER CHOICES							RES	PONSES	5		
Beaver Lake							0.00	%			
Issaquah Middle							0.00	%			
Maywood							0.00	%			
Pacific Cascade							0.00	%			
Pine Lake							100.	00%			
TOTAL											

Q2 I feel my academic learning experience in middle school has been positive.

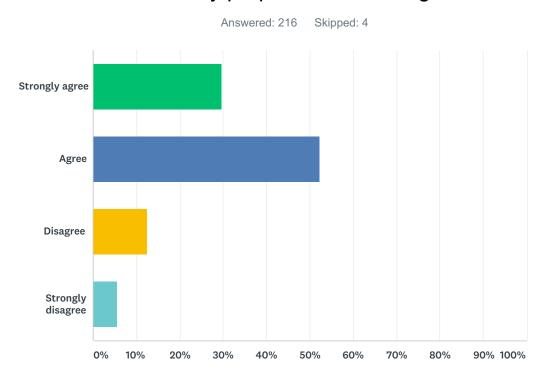


ANSWER CHOICES	RESPONSES	
Strongly agree	19.72%	43
Agree	65.60%	143
Disagree	11.93%	26
Strongly disagree	2.75%	6
TOTAL		218





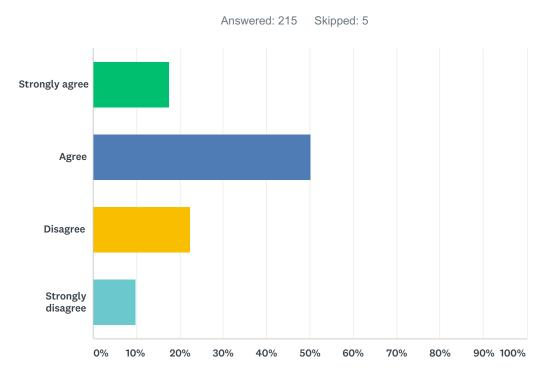
ANSWER CHOICES	RESPONSES	
Strongly agree	18.81%	41
Agree	60.55%	132
Disagree	17.43%	38
Strongly disagree	3.21%	7
TOTAL		218



Eighth Grade Technology and Exit Survey 2017

ANSWER CHOICES	RESPONSES	
Strongly agree	29.63%	64
Agree	52.31%	113
Disagree	12.50%	27
Strongly disagree	5.56%	12
TOTAL		216

Q4 I feel socially prepared to enter high school.

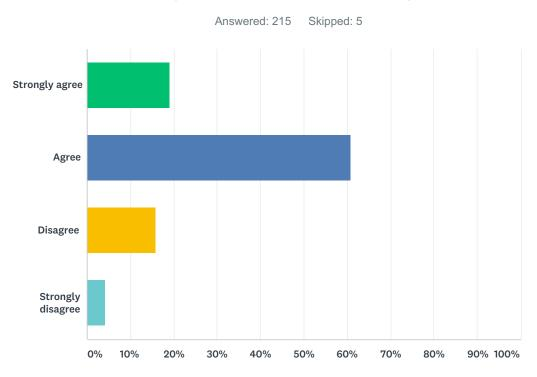


Eighth Grade Technology and Exit Survey 2017

ANSWER CHOICES	RESPONSES	
Strongly agree	17.67%	38
Agree	50.23%	108
Disagree	22.33%	48
Strongly disagree	9.77%	21
TOTAL		215

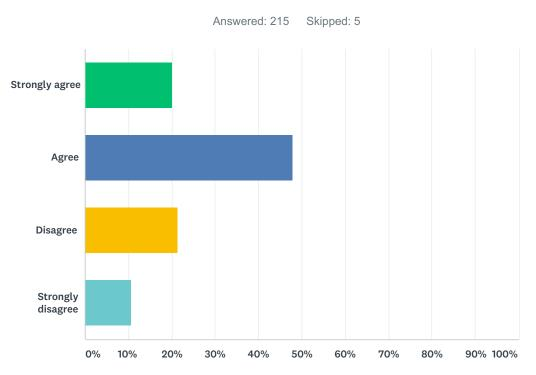
Q5 I feel connected to my middle school.

Q6 When I struggle with something in middle school, I am able to learn from it, adequately recover, and eventually be successful.



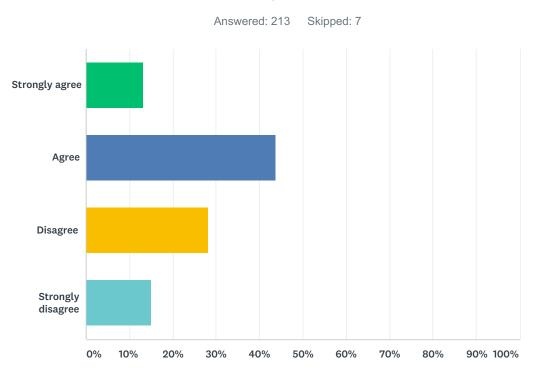
ANSWER CHOICES	RESPONSES	
Strongly agree	19.07%	41
Agree	60.93%	131
Disagree	15.81%	34
Strongly disagree	4.19%	9
TOTAL		215

Q7 I feel my creativity and individuality is valued and encouraged during middle school.



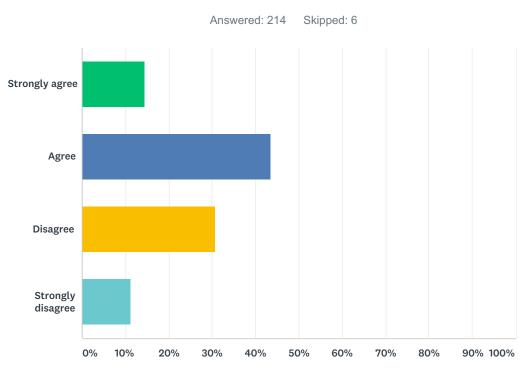
ANSWER CHOICES	RESPONSES	
Strongly agree	20.00%	43
Agree	47.91%	103
Disagree	21.40%	46
Strongly disagree	10.70%	23
TOTAL		215

Q8 I believe the amount of school work I have outside of the school day is reasonable for the grades I want to earn.



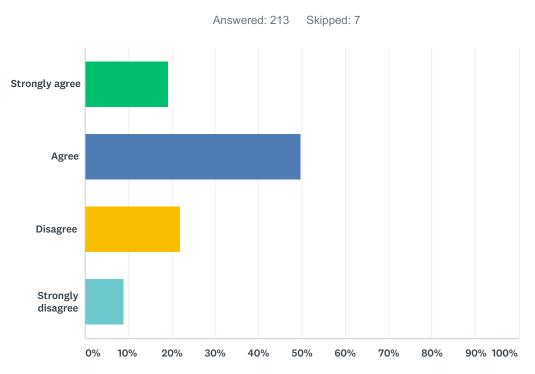
ANSWER CHOICES	RESPONSES	
Strongly agree	13.15%	28
Agree	43.66%	93
Disagree	28.17%	60
Strongly disagree	15.02%	32
TOTAL		213

Q9 My experience in middle school has taught me the value of community service.



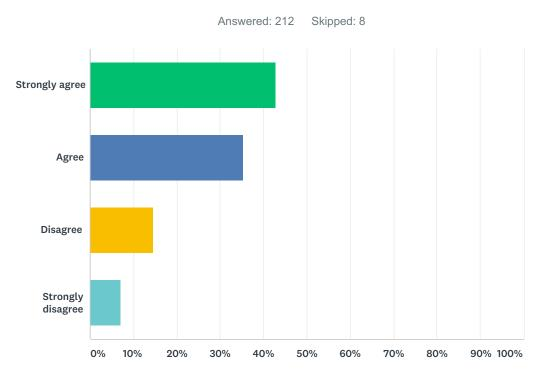
ANSWER CHOICES	RESPONSES	
Strongly agree	14.49%	31
Agree	43.46%	93
Disagree	30.84%	66
Strongly disagree	11.21%	24
TOTAL		214

Q10 I believe the adult staff at my middle school care about me and my success in learning.

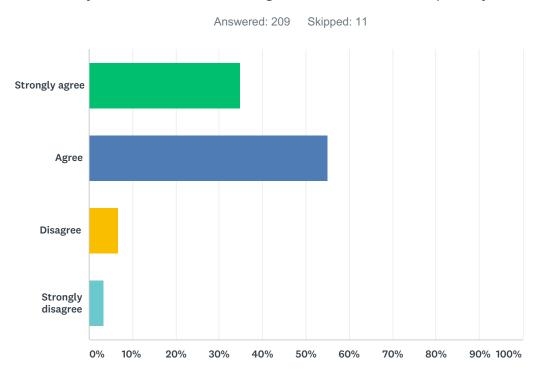


ANSWER CHOICES	RESPONSES	
Strongly agree	19.25%	41
Agree	49.77%	106
Disagree	22.07%	47
Strongly disagree	8.92%	19
TOTAL		213

Q11 I feel that at least one staff member takes a genuine interest in me personally and has helped me be successful throughout my middle school experience.



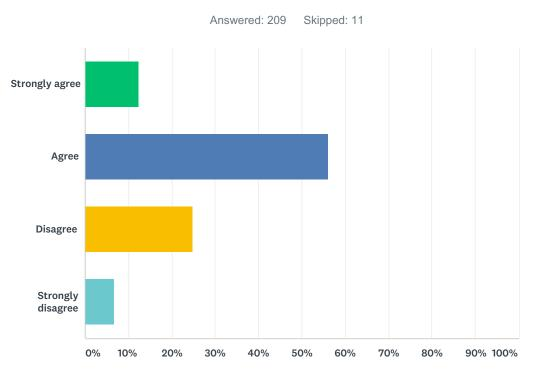
ANSWER CHOICES	RESPONSES	
Strongly agree	42.92%	91
Agree	35.38%	75
Disagree	14.62%	31
Strongly disagree	7.08%	15
TOTAL		212



Q12 My teachers have high standards for quality work.

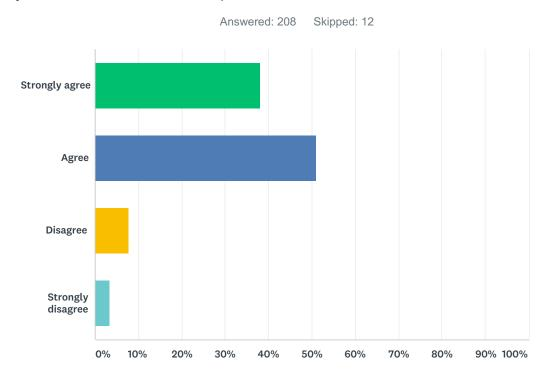
ANSWER CHOICES	RESPONSES	
Strongly agree	34.93%	73
Agree	55.02%	115
Disagree	6.70%	14
Strongly disagree	3.35%	7
TOTAL		209

Q13 My teachers provide information to me and my family regarding my progress in my classes.

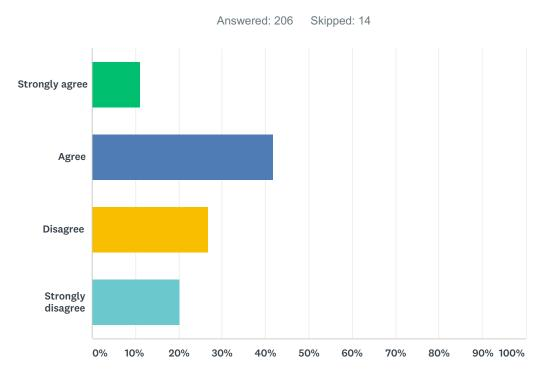


ANSWER CHOICES	RESPONSES	
Strongly agree	12.44%	26
Agree	55.98%	117
Disagree	24.88%	52
Strongly disagree	6.70%	14
TOTAL		209

Q14 My school has clear expectations for how students are to behave.



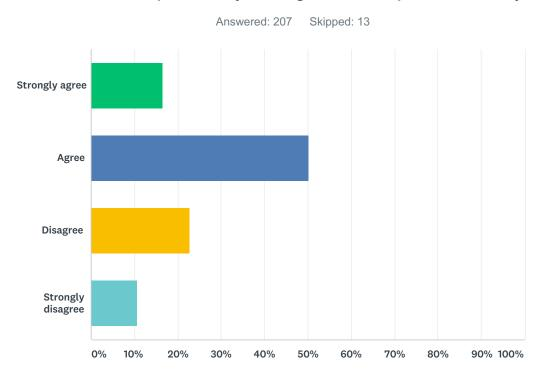
ANSWER CHOICES	RESPONSES	
Strongly agree	37.98%	79
Agree	50.96%	106
Disagree	7.69%	16
Strongly disagree	3.37%	7
TOTAL		208



ANSWER CHOICES	RESPONSES	
Strongly agree	11.17%	23
Agree	41.75%	86
Disagree	26.70%	55
Strongly disagree	20.39%	42
TOTAL		206

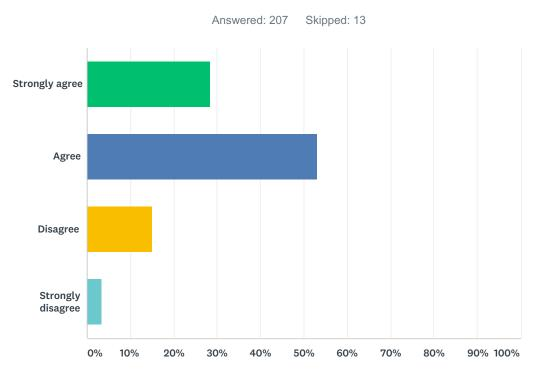
Q15 Students at my school respect each other.

Q16 I feel free to express my thoughts and opinions in my classes.



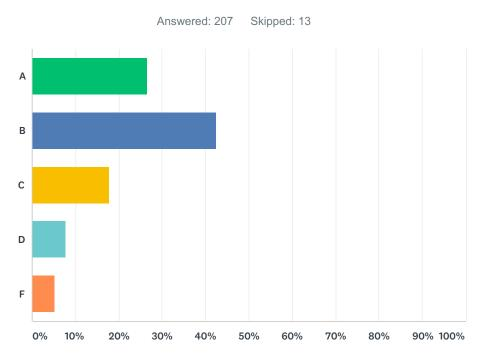
ANSWER CHOICES	RESPONSES	
Strongly agree	16.43%	34
Agree	50.24%	104
Disagree	22.71%	47
Strongly disagree	10.63%	22
TOTAL		207

Q17 I have enough opportunities to participate in school-sponsored and not-school-sponsored sports, clubs, and activities.



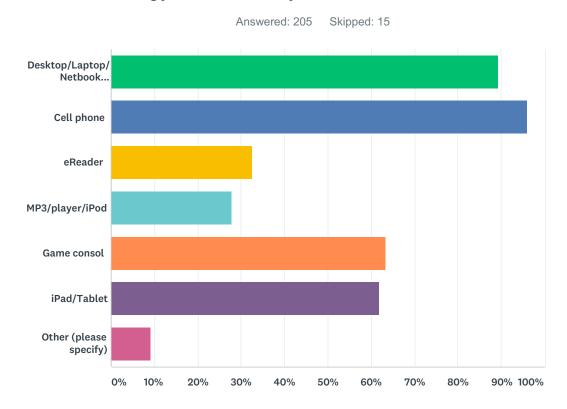
ANSWER CHOICES	RESPONSES	
Strongly agree	28.50%	59
Agree	53.14%	110
Disagree	14.98%	31
Strongly disagree	3.38%	7
TOTAL		207

Q18 Overall, what grade would you give to your middle school experience?



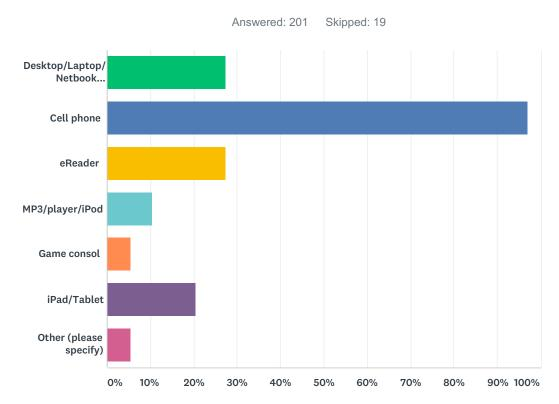
ANSWER CHOICES	RESPONSES	
A	26.57%	55
В	42.51%	88
С	17.87%	37
D	7.73%	16
F	5.31%	11
TOTAL		207

Q19 What technology devices do you own? Please check all that apply.



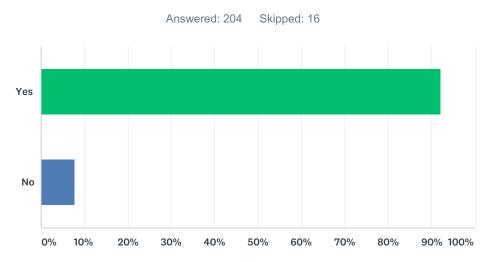
ANSWER CHOICES	RESPONSES	
Desktop/Laptop/Netbook computer	89.27%	183
Cell phone	96.10%	197
eReader	32.68%	67
MP3/player/iPod	27.80%	57
Game consol	63.41%	130
iPad/Tablet	61.95%	127
Other (please specify)	9.27%	19
Total Respondents: 205		

Q20 From the list of devices you marked above, which ones can you bring to school?



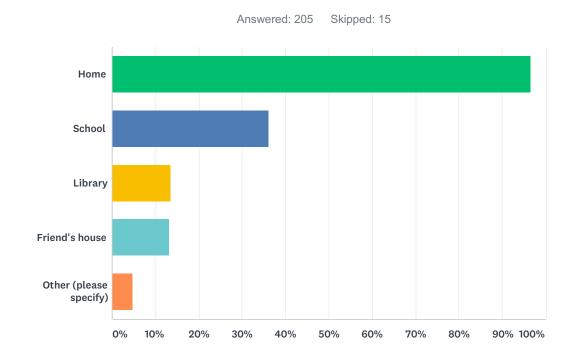
ANSWER CHOICES	RESPONSES	
Desktop/Laptop/Netbook computer	27.36%	55
Cell phone	97.01%	195
eReader	27.36%	55
MP3/player/iPod	10.45%	21
Game consol	5.47%	11
iPad/Tablet	20.40%	41
Other (please specify)	5.47%	11
Total Respondents: 201		

Q21 If you have a cell phone does it include a data plan?



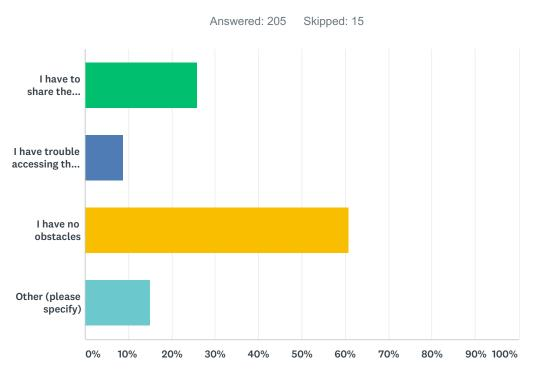
ANSWER CHOICES	RESPONSES	
Yes	92.16%	188
No	7.84%	16
TOTAL		204

Q22 When a teacher assigns homework that requires the use of a computer and the internet, where do you do the homework?



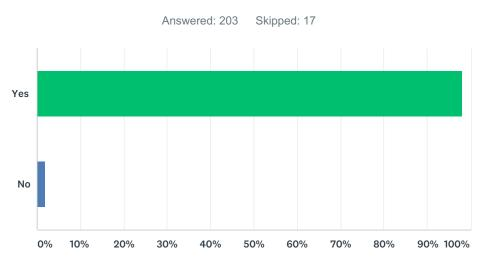
ANSWER CHOICES	RESPONSES	
Home	96.59%	198
School	36.10%	74
Library	13.66%	28
Friend's house	13.17%	27
Other (please specify)	4.88%	10
Total Respondents: 205		

Q23 What obstacles prevent you from using a computer at home for school work?



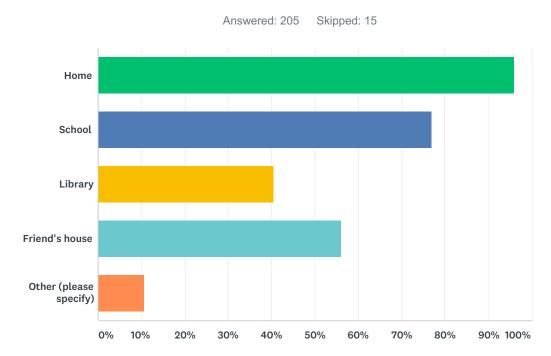
ANSWER CHOICES	RESPONSES	
I have to share the computer with other family members	25.85%	53
I have trouble accessing the teacher websites or online curriculum	8.78%	18
I have no obstacles	60.98%	125
Other (please specify)	15.12%	31
Total Respondents: 205		

Q24 Do you have internet access at home?



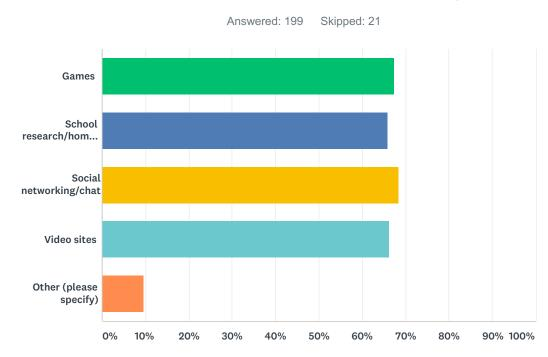
ANSWER CHOICES	RESPONSES	
Yes	98.03%	199
No	1.97%	4
TOTAL		203

Q25 At which locations do you go online? Please check all that apply.



ANSWER CHOICES	RESPONSES	
Home	96.10%	197
School	77.07%	158
Library	40.49%	83
Friend's house	56.10%	115
Other (please specify)	10.73%	22
Total Respondents: 205		

Q26 What online activities do you choose when you are outside of school? Please check all that apply.



ANSWER CHOICES	RESPONSES	
Games	67.34%	134
School research/homework sites	65.83%	131
Social networking/chat	68.34%	136
Video sites	66.33%	132
Other (please specify)	9.55%	19
Total Respondents: 199		

Eighth Grade Technology and Exit Survey 2017

Q27 What is the one website you visit most?

Answered: 197 Skipped: 23