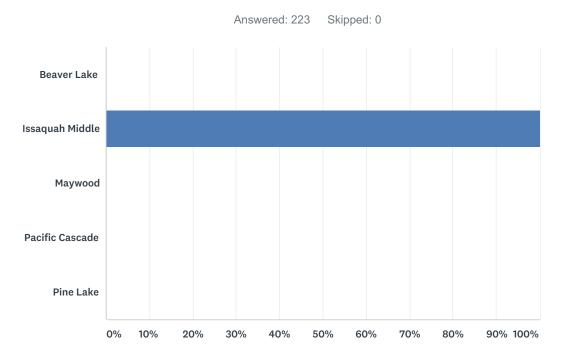
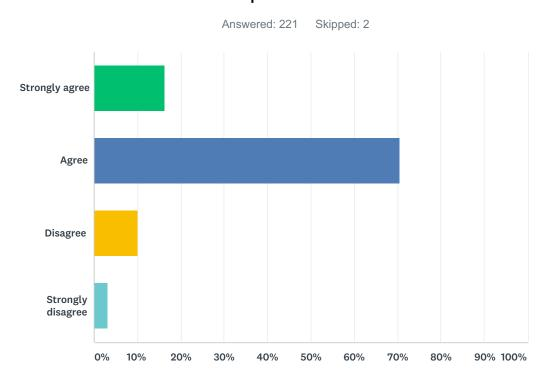
### Q1 What middle school do you attend?



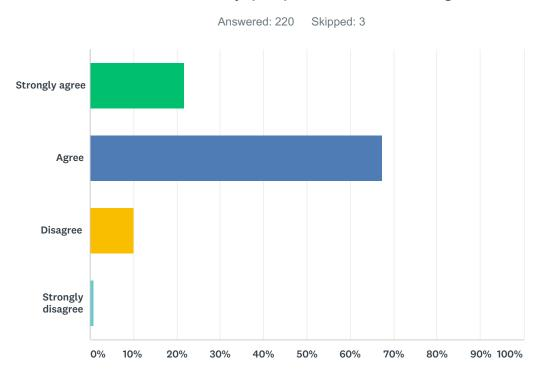
ANSWER CHOICES	RESPONSES	
Beaver Lake	0.00%	0
Issaquah Middle	100.00%	223
Maywood	0.00%	0
Pacific Cascade	0.00%	0
Pine Lake	0.00%	0
TOTAL		223

# Q2 I feel my academic learning experience in middle school has been positive.



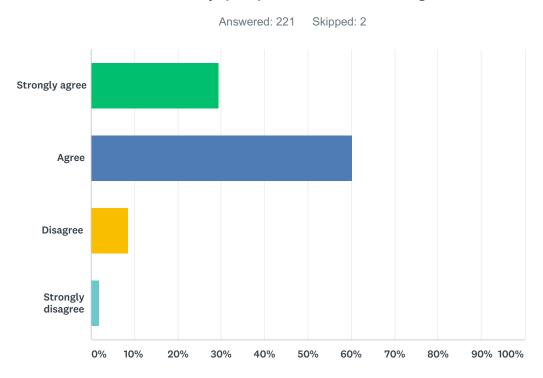
ANSWER CHOICES	RESPONSES	
Strongly agree	16.29%	36
Agree	70.59%	156
Disagree	9.95%	22
Strongly disagree	3.17%	7
TOTAL		221

### Q3 I feel academically prepared to enter high school.



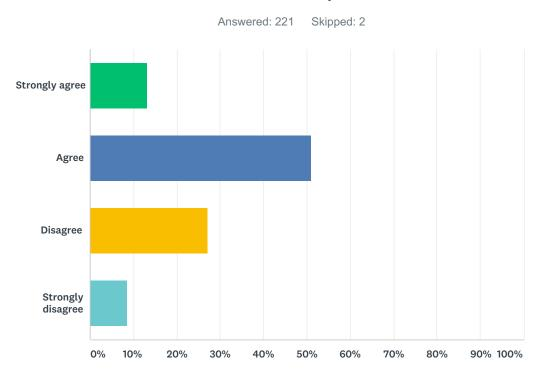
ANSWER CHOICES	RESPONSES	
Strongly agree	21.82%	48
Agree	67.27%	148
Disagree	10.00%	22
Strongly disagree	0.91%	2
TOTAL		220

### Q4 I feel socially prepared to enter high school.



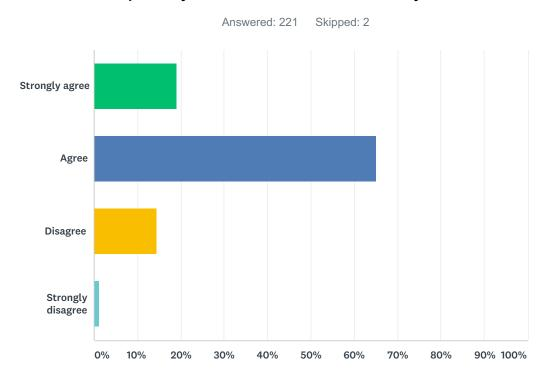
ANSWER CHOICES	RESPONSES	
Strongly agree	29.41%	65
Agree	60.18%	133
Disagree	8.60%	19
Strongly disagree	1.81%	4
TOTAL		221

### Q5 I feel connected to my middle school.



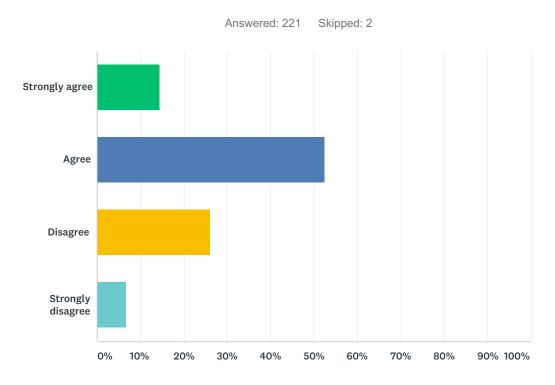
ANSWER CHOICES	RESPONSES	
Strongly agree	13.12%	29
Agree	51.13%	113
Disagree	27.15%	60
Strongly disagree	8.60%	19
TOTAL		221

# Q6 When I struggle with something in middle school, I am able to learn from it, adequately recover, and eventually be successful.



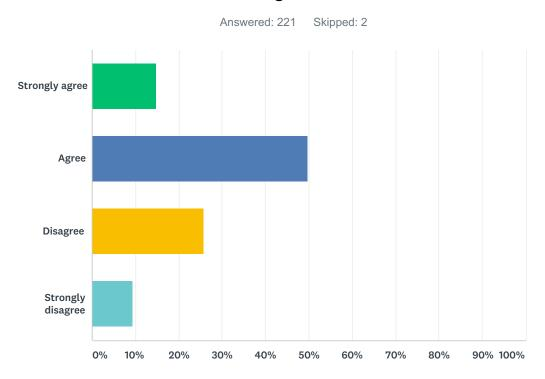
ANSWER CHOICES	RESPONSES	
Strongly agree	19.00%	42
Agree	65.16%	144
Disagree	14.48%	32
Strongly disagree	1.36%	3
TOTAL		221

### Q7 I feel my creativity and individuality is valued and encouraged during middle school.



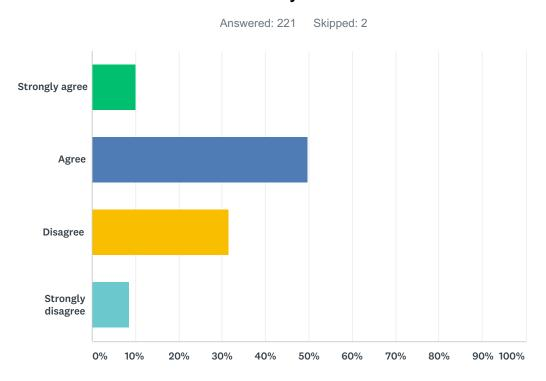
ANSWER CHOICES	RESPONSES	
Strongly agree	14.48%	32
Agree	52.49%	116
Disagree	26.24%	58
Strongly disagree	6.79%	15
TOTAL		221

# Q8 I believe the amount of school work I have outside of the school day is reasonable for the grades I want to earn.



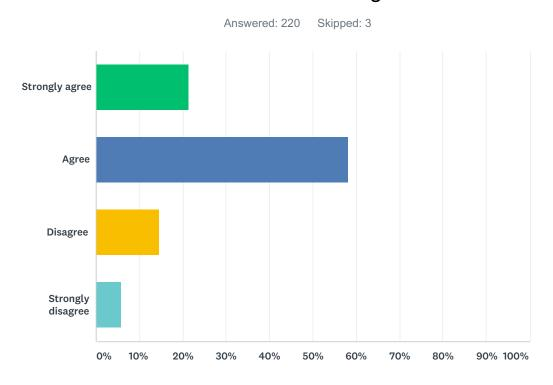
ANSWER CHOICES	RESPONSES	
Strongly agree	14.93%	33
Agree	49.77%	110
Disagree	25.79%	57
Strongly disagree	9.50%	21
TOTAL		221

# Q9 My experience in middle school has taught me the value of community service.



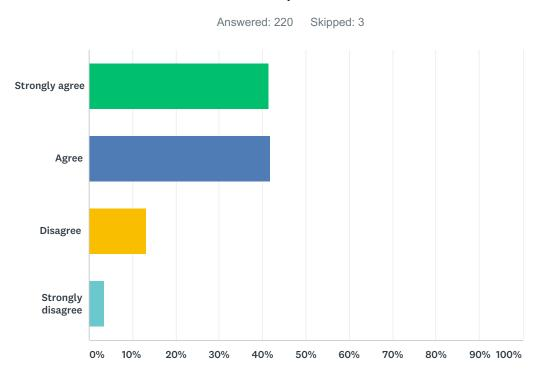
ANSWER CHOICES	RESPONSES	
Strongly agree	9.95%	22
Agree	49.77%	110
Disagree	31.67%	70
Strongly disagree	8.60%	19
TOTAL		221

# Q10 I believe the adult staff at my middle school care about me and my success in learning.



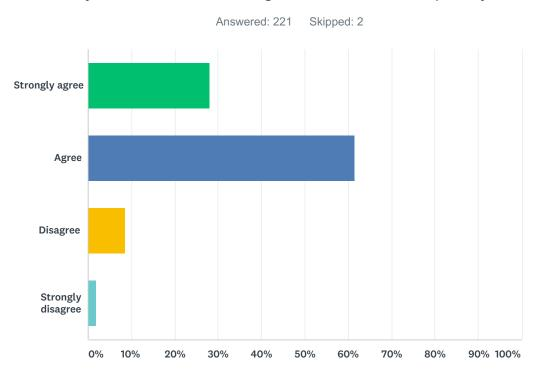
ANSWER CHOICES	RESPONSES	
Strongly agree	21.36%	47
Agree	58.18%	128
Disagree	14.55%	32
Strongly disagree	5.91%	13
TOTAL		220

# Q11 I feel that at least one staff member takes a genuine interest in me personally and has helped me be successful throughout my middle school experience.



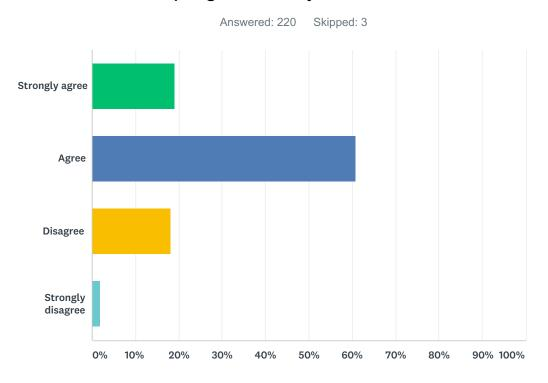
ANSWER CHOICES	RESPONSES	
Strongly agree	41.36%	91
Agree	41.82%	92
Disagree	13.18%	29
Strongly disagree	3.64%	8
TOTAL		220

#### Q12 My teachers have high standards for quality work.



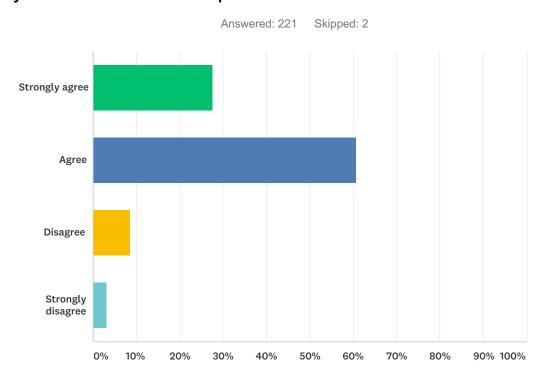
ANSWER CHOICES	RESPONSES	
Strongly agree	28.05%	62
Agree	61.54%	136
Disagree	8.60%	19
Strongly disagree	1.81%	4
TOTAL		221

# Q13 My teachers provide information to me and my family regarding my progress in my classes.



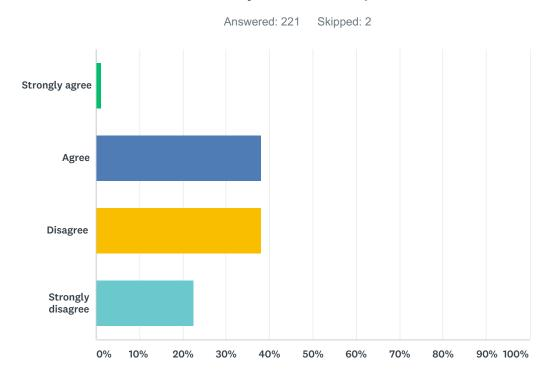
ANSWER CHOICES	RESPONSES	
Strongly agree	19.09%	42
Agree	60.91%	134
Disagree	18.18%	40
Strongly disagree	1.82%	4
TOTAL		220

#### Q14 My school has clear expectations for how students are to behave.



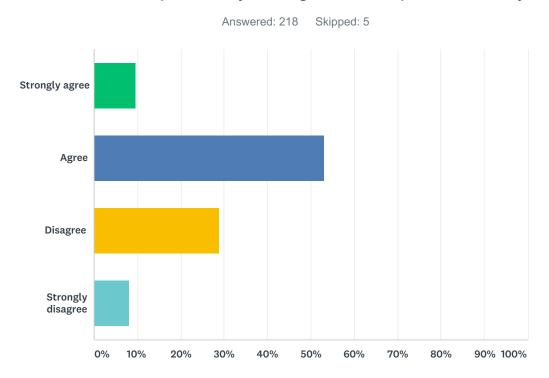
ANSWER CHOICES	RESPONSES	
Strongly agree	27.60%	61
Agree	60.63%	134
Disagree	8.60%	19
Strongly disagree	3.17%	7
TOTAL		221

#### Q15 Students at my school respect each other.



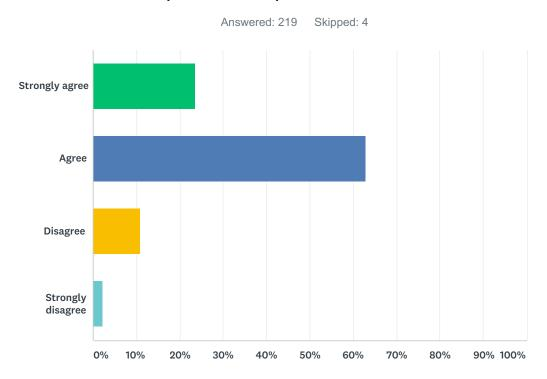
ANSWER CHOICES	RESPONSES	
Strongly agree	1.36%	3
Agree	38.01%	84
Disagree	38.01%	84
Strongly disagree	22.62%	50
TOTAL		221

#### Q16 I feel free to express my thoughts and opinions in my classes.



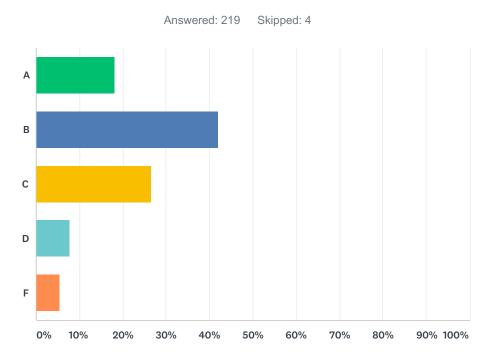
ANSWER CHOICES	RESPONSES	
Strongly agree	9.63%	21
Agree	53.21%	116
Disagree	28.90%	63
Strongly disagree	8.26%	18
TOTAL		218

# Q17 I have enough opportunities to participate in school-sponsored and not-school-sponsored sports, clubs, and activities.



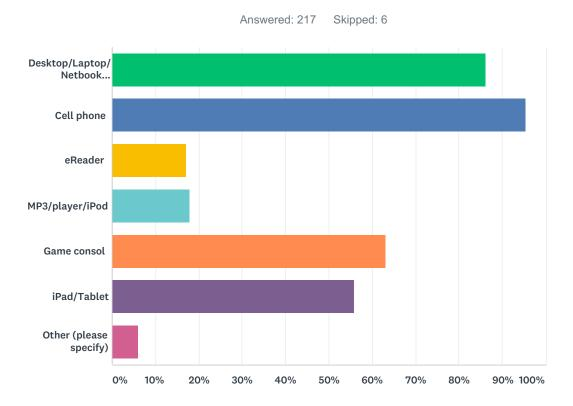
ANSWER CHOICES	RESPONSES	
Strongly agree	23.74%	52
Agree	63.01%	138
Disagree	10.96%	24
Strongly disagree	2.28%	5
TOTAL		219

# Q18 Overall, what grade would you give to your middle school experience?



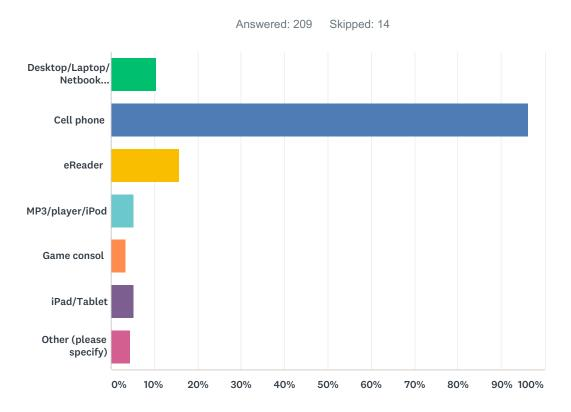
ANSWER CHOICES	RESPONSES	
A	18.26%	40
В	42.01%	92
С	26.48%	58
D	7.76%	17
F	5.48%	12
TOTAL		219

#### Q19 What technology devices do you own? Please check all that apply.



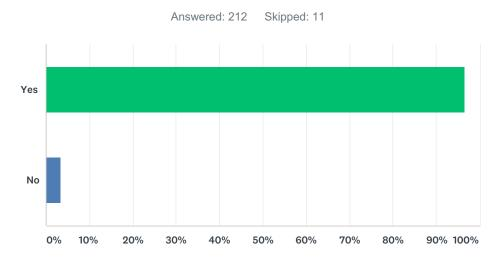
ANSWER CHOICES	RESPONSES	
Desktop/Laptop/Netbook computer	86.18%	187
Cell phone	95.39%	207
eReader	17.05%	37
MP3/player/iPod	17.97%	39
Game consol	63.13%	137
iPad/Tablet	55.76%	121
Other (please specify)	5.99%	13
Total Respondents: 217		

### Q20 From the list of devices you marked above, which ones can you bring to school?



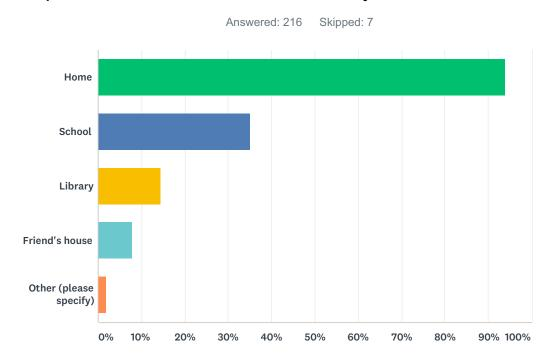
ANSWER CHOICES	RESPONSES	
Desktop/Laptop/Netbook computer	10.53%	22
Cell phone	96.17%	201
eReader	15.79%	33
MP3/player/iPod	5.26%	11
Game consol	3.35%	7
iPad/Tablet	5.26%	11
Other (please specify)	4.31%	9
Total Respondents: 209		

### Q21 If you have a cell phone does it include a data plan?



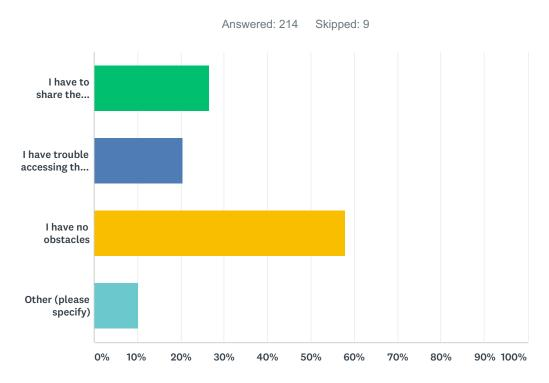
ANSWER CHOICES	RESPONSES	
Yes	96.70%	205
No	3.30%	7
TOTAL		212

### Q22 When a teacher assigns homework that requires the use of a computer and the internet, where do you do the homework?



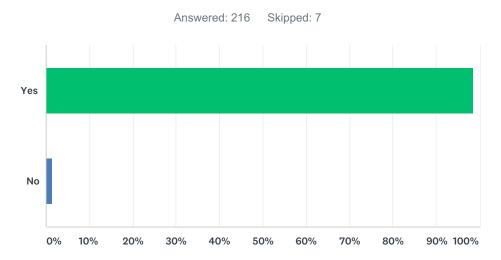
ANSWER CHOICES	RESPONSES	
Home	93.98%	203
School	35.19%	76
Library	14.35%	31
Friend's house	7.87%	17
Other (please specify)	1.85%	4
Total Respondents: 216		

### Q23 What obstacles prevent you from using a computer at home for school work?



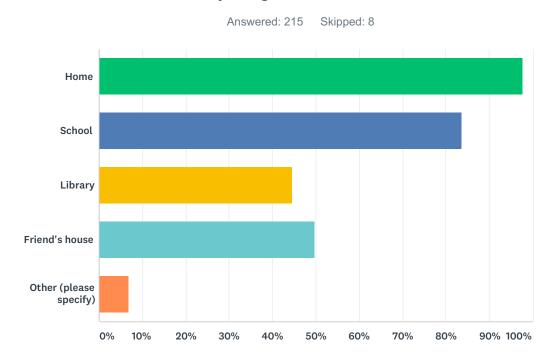
ANSWER CHOICES	RESPONSES	
I have to share the computer with other family members	26.64%	57
I have trouble accessing the teacher websites or online curriculum	20.56%	44
I have no obstacles	57.94%	124
Other (please specify)	10.28%	22
Total Respondents: 214		

### Q24 Do you have internet access at home?



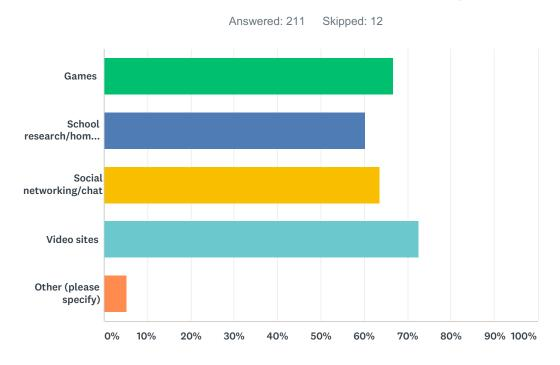
ANSWER CHOICES	RESPONSES	
Yes	98.61%	213
No	1.39%	3
TOTAL		216

#### Q25 At which locations do you go online? Please check all that apply.



ANSWER CHOICES	RESPONSES	
Home	97.67%	210
School	83.72%	180
Library	44.65%	96
Friend's house	49.77%	107
Other (please specify)	6.98%	15
Total Respondents: 215		

# Q26 What online activities do you choose when you are outside of school? Please check all that apply.



ANSWER CHOICES	RESPONSES	
Games	66.82%	141
School research/homework sites	60.19%	127
Social networking/chat	63.51%	134
Video sites	72.51%	153
Other (please specify)	5.21%	11
Total Respondents: 211		

### Q27 What is the one website you visit most?

Answered: 191 Skipped: 32