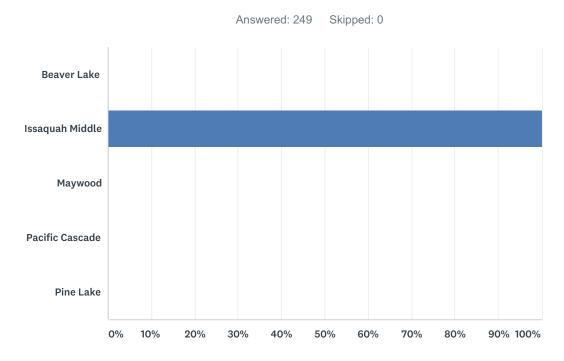
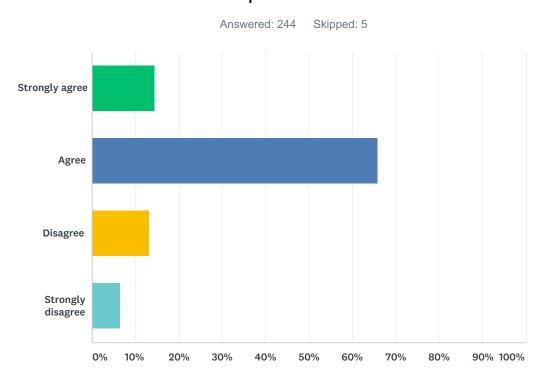
Q1 What middle school do you attend?



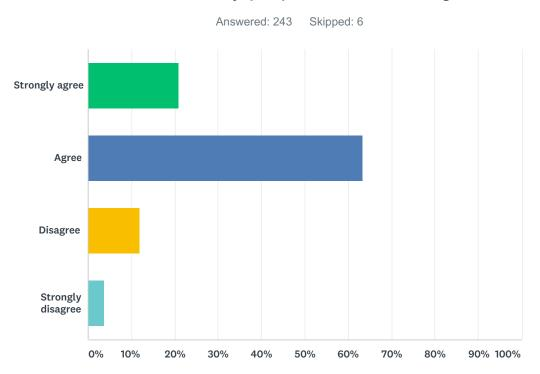
ANSWER CHOICES	RESPONSES	
Beaver Lake	0.00%	0
Issaquah Middle	100.00%	249
Maywood	0.00%	0
Pacific Cascade	0.00%	0
Pine Lake	0.00%	0
TOTAL		249

Q2 I feel my academic learning experience in middle school has been positive.



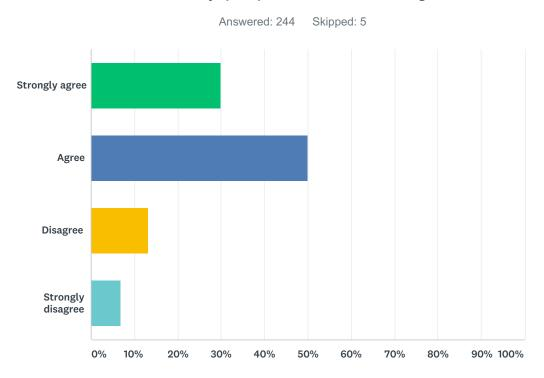
ANSWER CHOICES	RESPONSES	
Strongly agree	14.34%	35
Agree	65.98%	161
Disagree	13.11%	32
Strongly disagree	6.56%	16
TOTAL		244

Q3 I feel academically prepared to enter high school.



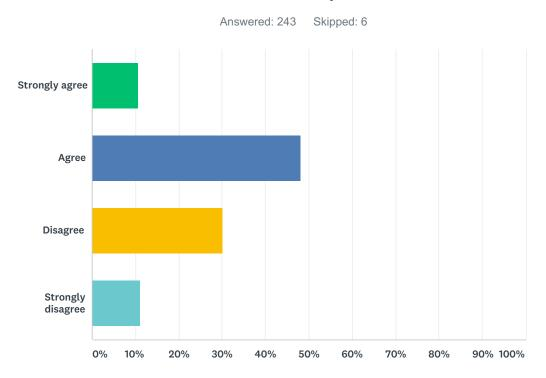
ANSWER CHOICES	RESPONSES	
Strongly agree	20.99%	51
Agree	63.37%	154
Disagree	11.93%	29
Strongly disagree	3.70%	9
TOTAL		243

Q4 I feel socially prepared to enter high school.



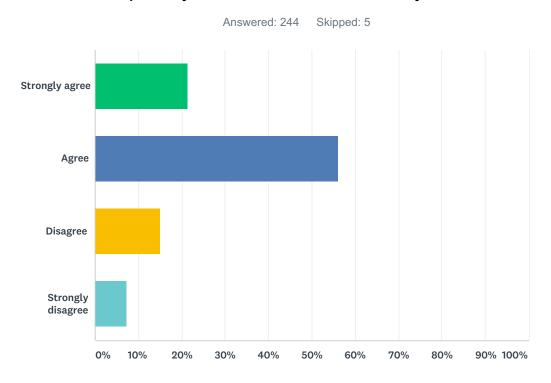
ANSWER CHOICES	RESPONSES	
Strongly agree	29.92%	73
Agree	50.00%	122
Disagree	13.11%	32
Strongly disagree	6.97%	17
TOTAL		244

Q5 I feel connected to my middle school.



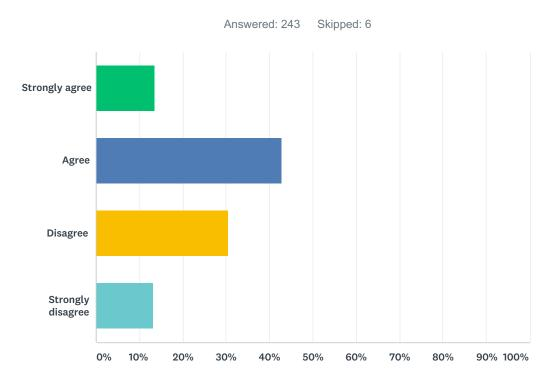
ANSWER CHOICES	RESPONSES	
Strongly agree	10.70%	26
Agree	48.15%	117
Disagree	30.04%	73
Strongly disagree	11.11%	27
TOTAL		243

Q6 When I struggle with something in middle school, I am able to learn from it, adequately recover, and eventually be successful.



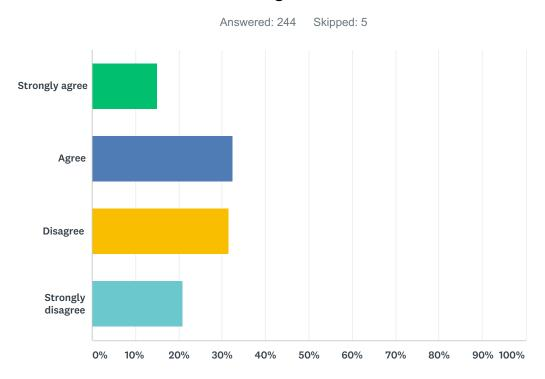
ANSWER CHOICES	RESPONSES	
Strongly agree	21.31%	52
Agree	56.15%	137
Disagree	15.16%	37
Strongly disagree	7.38%	18
TOTAL		244

Q7 I feel my creativity and individuality is valued and encouraged during middle school.



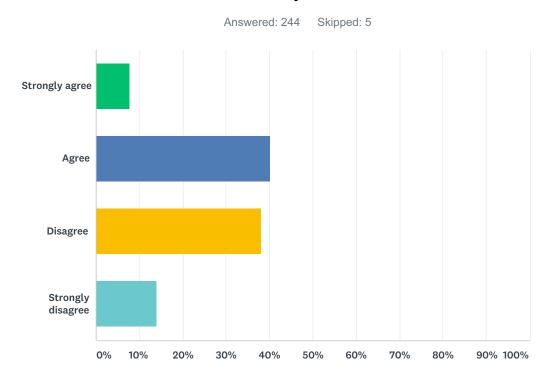
ANSWER CHOICES	RESPONSES	
Strongly agree	13.58%	33
Agree	42.80%	104
Disagree	30.45%	74
Strongly disagree	13.17%	32
TOTAL		243

Q8 I believe the amount of school work I have outside of the school day is reasonable for the grades I want to earn.



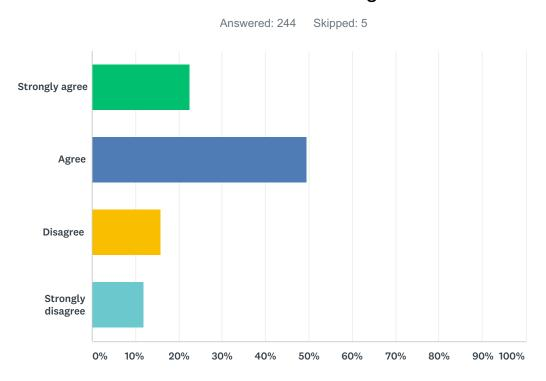
ANSWER CHOICES	RESPONSES	
Strongly agree	15.16%	37
Agree	32.38%	79
Disagree	31.56%	77
Strongly disagree	20.90%	51
TOTAL		244

Q9 My experience in middle school has taught me the value of community service.



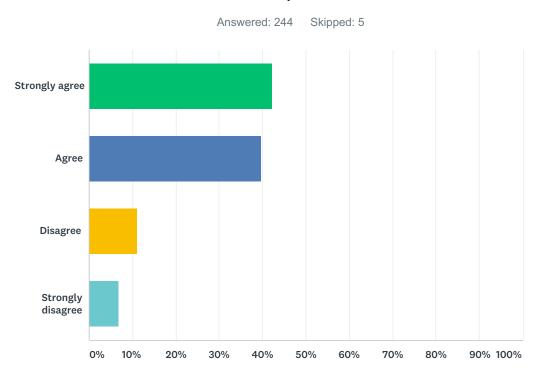
ANSWER CHOICES	RESPONSES	
Strongly agree	7.79%	19
Agree	40.16%	98
Disagree	38.11%	93
Strongly disagree	13.93%	34
TOTAL		244

Q10 I believe the adult staff at my middle school care about me and my success in learning.



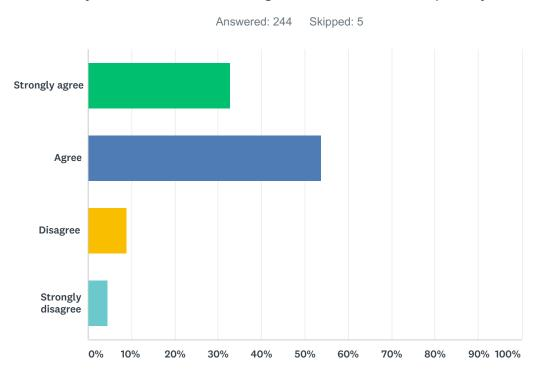
ANSWER CHOICES	RESPONSES	
Strongly agree	22.54%	55
Agree	49.59%	121
Disagree	15.98%	39
Strongly disagree	11.89%	29
TOTAL		244

Q11 I feel that at least one staff member takes a genuine interest in me personally and has helped me be successful throughout my middle school experience.



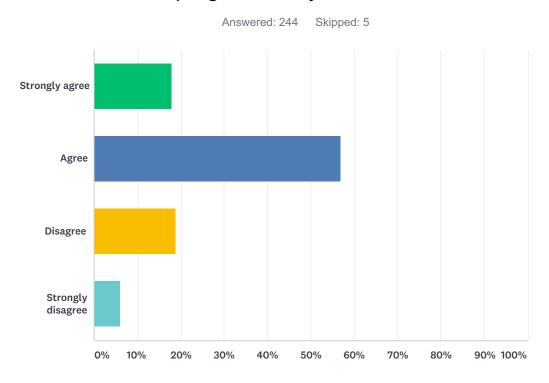
ANSWER CHOICES	RESPONSES	
Strongly agree	42.21%	103
Agree	39.75%	97
Disagree	11.07%	27
Strongly disagree	6.97%	17
TOTAL		244

Q12 My teachers have high standards for quality work.



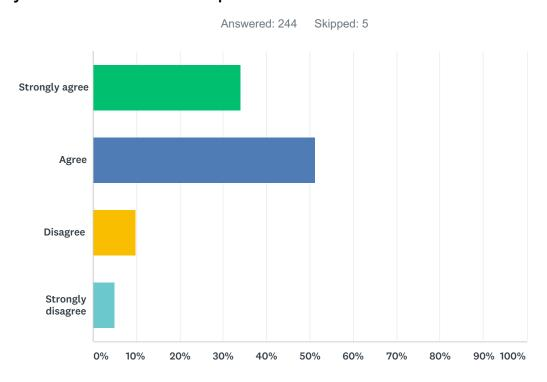
ANSWER CHOICES	RESPONSES	
Strongly agree	32.79%	80
Agree	53.69%	131
Disagree	9.02%	22
Strongly disagree	4.51%	11
TOTAL		244

Q13 My teachers provide information to me and my family regarding my progress in my classes.



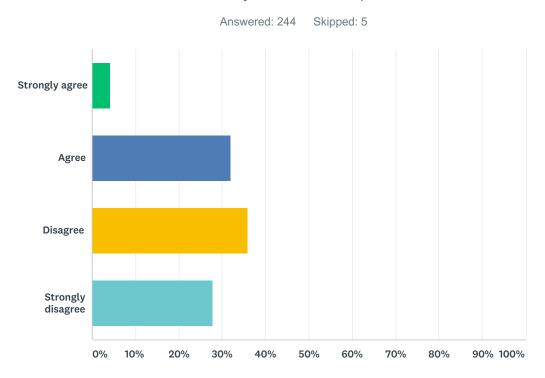
ANSWER CHOICES	RESPONSES	
Strongly agree	18.03%	44
Agree	56.97%	139
Disagree	18.85%	46
Strongly disagree	6.15%	15
TOTAL		244

Q14 My school has clear expectations for how students are to behave.



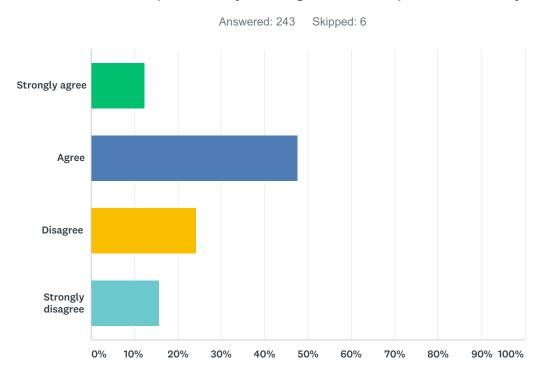
ANSWER CHOICES	RESPONSES	
Strongly agree	34.02%	83
Agree	51.23%	125
Disagree	9.84%	24
Strongly disagree	4.92%	12
TOTAL		244

Q15 Students at my school respect each other.



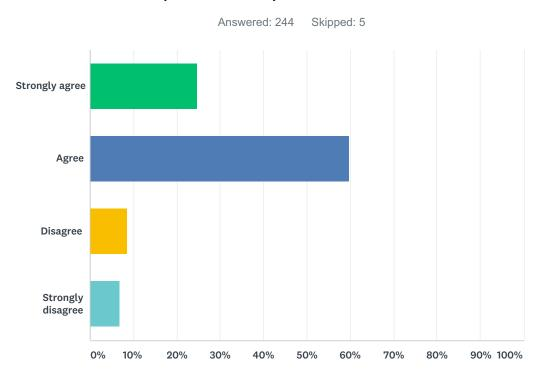
ANSWER CHOICES	RESPONSES	
Strongly agree	4.10%	10
Agree	31.97%	78
Disagree	36.07%	88
Strongly disagree	27.87%	68
TOTAL		244

Q16 I feel free to express my thoughts and opinions in my classes.



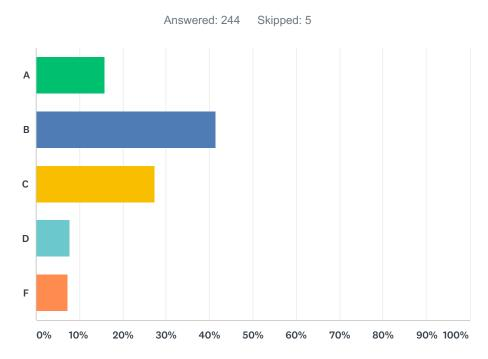
ANSWER CHOICES	RESPONSES	
Strongly agree	12.35%	30
Agree	47.74%	116
Disagree	24.28%	59
Strongly disagree	15.64%	38
TOTAL		243

Q17 I have enough opportunities to participate in school-sponsored and not-school-sponsored sports, clubs, and activities.



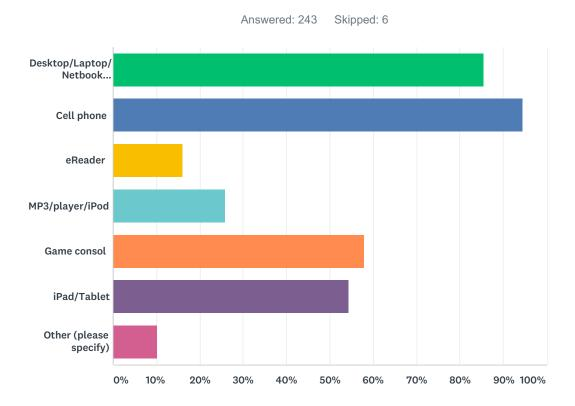
ANSWER CHOICES	RESPONSES	
Strongly agree	24.59%	60
Agree	59.84%	146
Disagree	8.61%	21
Strongly disagree	6.97%	17
TOTAL		244

Q18 Overall, what grade would you give to your middle school experience?



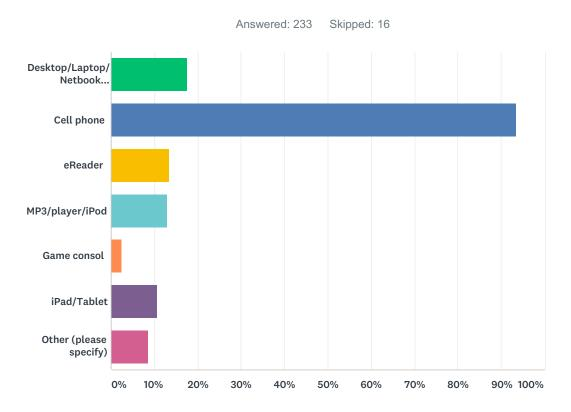
ANSWER CHOICES	RESPONSES	
A	15.98%	39
В	41.39%)1
С	27.46%	67
D	7.79%	19
F	7.38%	18
TOTAL	24	14

Q19 What technology devices do you own? Please check all that apply.



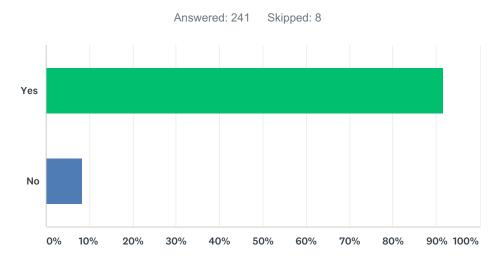
ANSWER CHOICES	RESPONSES	
Desktop/Laptop/Netbook computer	85.60%	208
Cell phone	94.65%	230
eReader	16.05%	39
MP3/player/iPod	25.93%	63
Game consol	58.02%	141
iPad/Tablet	54.32%	132
Other (please specify)	10.29%	25
Total Respondents: 243		

Q20 From the list of devices you marked above, which ones can you bring to school?



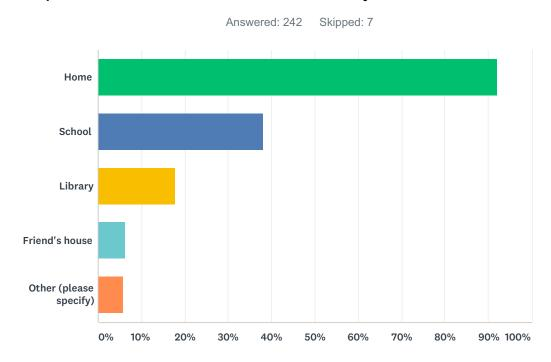
ANSWER CHOICES	RESPONSES	
Desktop/Laptop/Netbook computer	17.60%	41
Cell phone	93.56%	218
eReader	13.30%	31
MP3/player/iPod	12.88%	30
Game consol	2.58%	6
iPad/Tablet	10.73%	25
Other (please specify)	8.58%	20
Total Respondents: 233		

Q21 If you have a cell phone does it include a data plan?



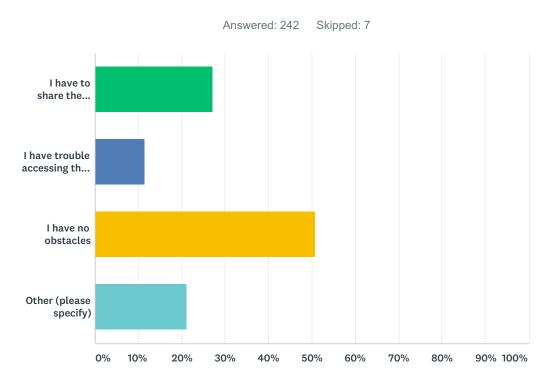
ANSWER CHOICES	RESPONSES	
Yes	91.70%	221
No	8.30%	20
TOTAL		241

Q22 When a teacher assigns homework that requires the use of a computer and the internet, where do you do the homework?



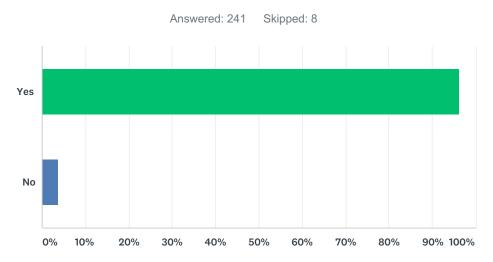
ANSWER CHOICES	RESPONSES	
Home	92.15%	223
School	38.02%	92
Library	17.77%	43
Friend's house	6.20%	15
Other (please specify)	5.79%	14
Total Respondents: 242		

Q23 What obstacles prevent you from using a computer at home for school work?



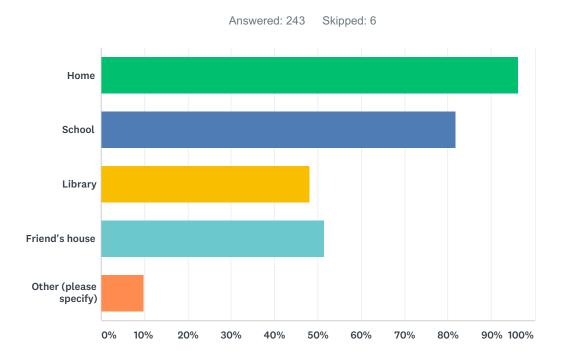
ANSWER CHOICES	RESPONSES	
I have to share the computer with other family members	27.27%	66
I have trouble accessing the teacher websites or online curriculum	11.57%	28
I have no obstacles	50.83%	123
Other (please specify)	21.07%	51
Total Respondents: 242		

Q24 Do you have internet access at home?



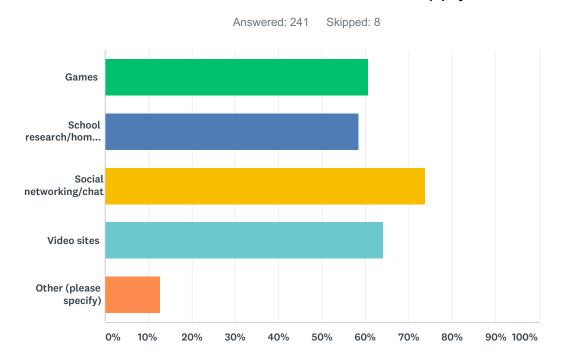
ANSWER CHOICES	RESPONSES	
Yes	96.27%	232
No	3.73%	9
TOTAL		241

Q25 At which locations do you go online? Please check all that apply.



ANSWER CHOICES	RESPONSES	
Home	96.30%	234
School	81.89%	199
Library	48.15%	117
Friend's house	51.44%	125
Other (please specify)	9.88%	24
Total Respondents: 243		

Q26 What online activities do you choose when you are outside of school? Please check all that apply.



ANSWER CHOICES	RESPONSES	
Games	60.58%	146
School research/homework sites	58.51%	141
Social networking/chat	73.86%	178
Video sites	64.32%	155
Other (please specify)	12.86%	31
Total Respondents: 241		

Q27 What is the one website you visit most?

Answered: 232 Skipped: 17