## Greenwich Board of Education Proposed 2022-2023 Operating and Capital Budgets

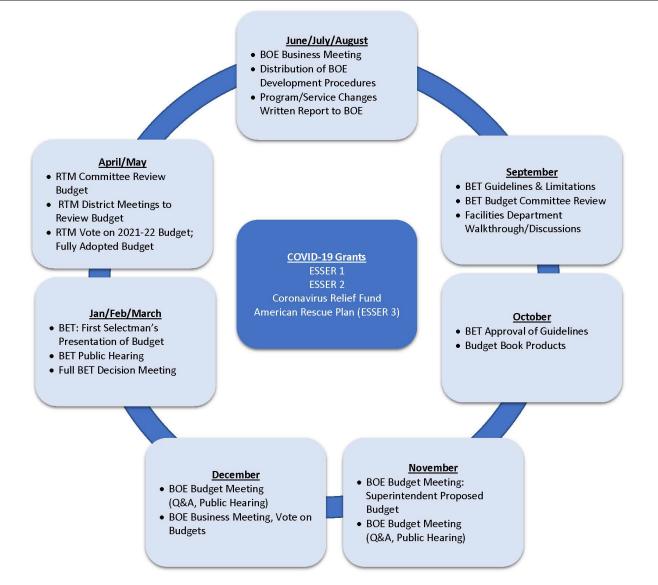






## **Greenwich Public Schools** January 25, 2022

#### **12-Month Budget Process**



#### **Preparation Work**

- □ Examined previous and current budgets
- Examined the need for staffing adjustments
- Gathered new enrollment projection data
- Reviewed estimated fixed costs
- Gathered local, state, and federal funding information
- □ Examined academic needs



#### 2022-2023 Operating Budget: Overview

# Proposed 2022-2023 Operating Budget: **\$176,693,242**

#### Increase over the 2021-2022 Operating Budget:

### 2.82% or \$4,850,645

## FY23 Budget Drivers Increase at a Glance

Fixed Cost	Increase	% of Total
Salaries and Other Contractual Payments	\$3,051,281	62.9%
Transportation	\$1,067,952	22.0%
Special Education Tuition	\$500,000	10.3%
Summer School	\$300,000	6.2%
Utilities/Services	\$86,490	1.8%
All Other (net)	-\$155,078	-3.2%
Total YTY Increase	\$4,850,645	100%

## Board of Education's Proposed Budget & BET Guidance

#### BOE Proposed 2.82%

- PCG recommendations for special education
- Incremental transportation
  expense (+10.51%)

#### **Net Add: 5.0 FTE Included**

#### BET Guidance 2.65%

Assumes transportation
 expense grows 2%





#### **Reflection and Refinement**

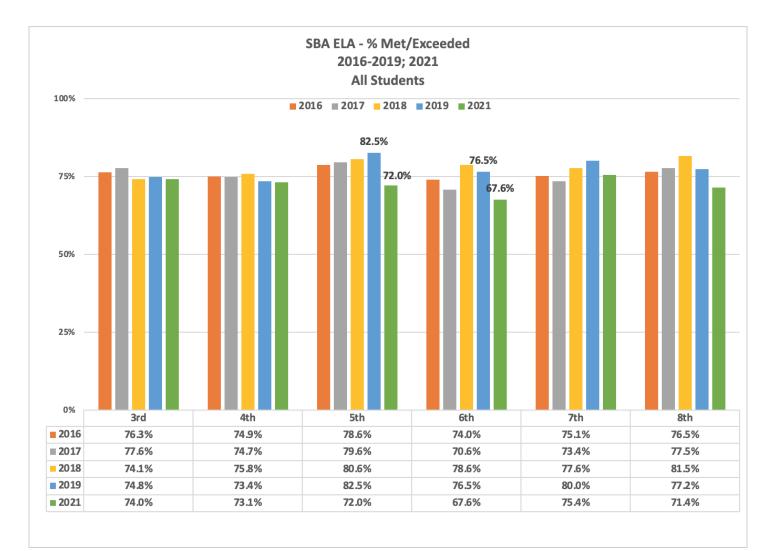




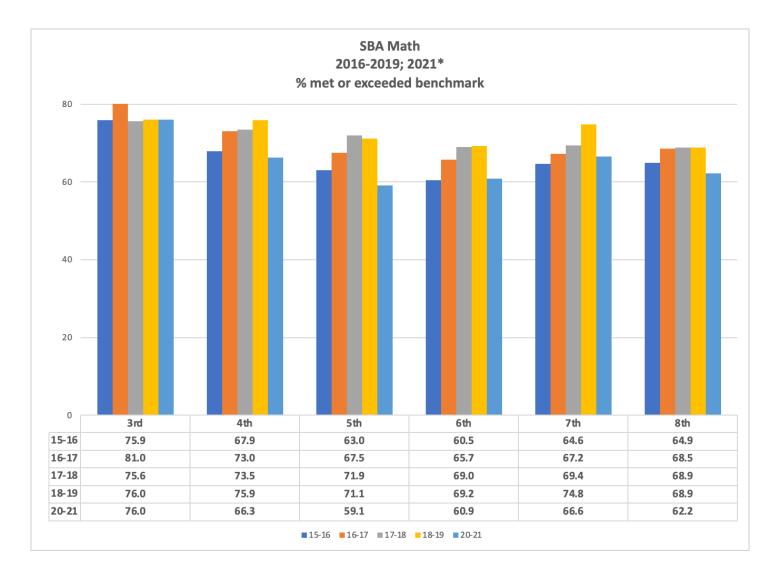
#### Mission

ACADEMIC	PERSONAL	INTERPERSONAL
Educating all students to the highest levels of academic achievement	Enabling our students to reach and expand their potential	Preparing our students to become productive, responsible, ethical, creative and compassionate members of society

#### **SBA ELA Results**



#### **SBA Math Results**



#### **Student Outcomes: College Readiness**

## % AP Exams Scored 3 or Higher



There were 828 unique students taking AP tests, with 827 passed at least one test (99.9%)

33 2020 31 2021 Advanced Placement Courses Offered 900 2020 966 2021 Advanced Placement Students **2,239 2020 2,160 2021** Advanced Placement Tests Taken

## **Beyond Standardized Tests**

#### Academic

- 11 semifinalists and 33 commended students recognized in 2022 Nat'l Merit Scholarship Program; three National African American Recognition Program Scholars; one National Indigenous Recognition Program Scholar; 15 National Hispanic Recognition Program Scholars
- Three GHS students recognized as scholars in the Regeneron Science Talent Search
- Eight 2021 Scholastic Art and Writing Award Winners

#### Interpersonal

- GHS AVID Program for perspective first generation college attendees and the underserved
- Additional social workers and psychologists at elementary schools
- Building stronger Family and Community Engagement (FACE) through home and school connections

#### **Extracurricular & Elective Opportunities**

- ▶ 42 Sports, 99 teams, 120 coaches, and 1,400 different players
- Electronic Music Program
- 'We The People' Club
- Model United Nations
- Middle School Intramurals
- Robust K-12 art and music programs









### **Student Demographic and Enrollment**

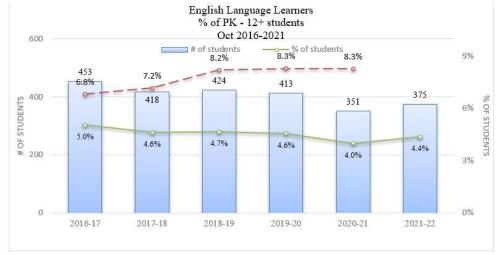


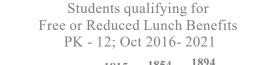


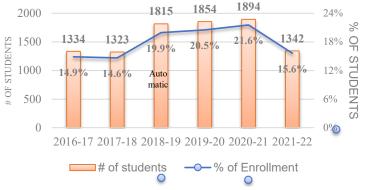
#### **Greenwich Public Schools Student Demographics**

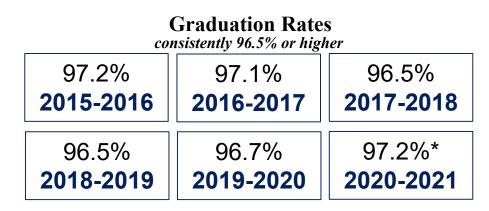
#### Enrolled in Greenwich Public Schools (2021-2022)

Grade	Amount
Pre-K	220*
Grades K-5	3,707
Grades 6-8	1,991
Grades 9-12+	2,715
Outplaced/Settlements	47/46
Total	8,726



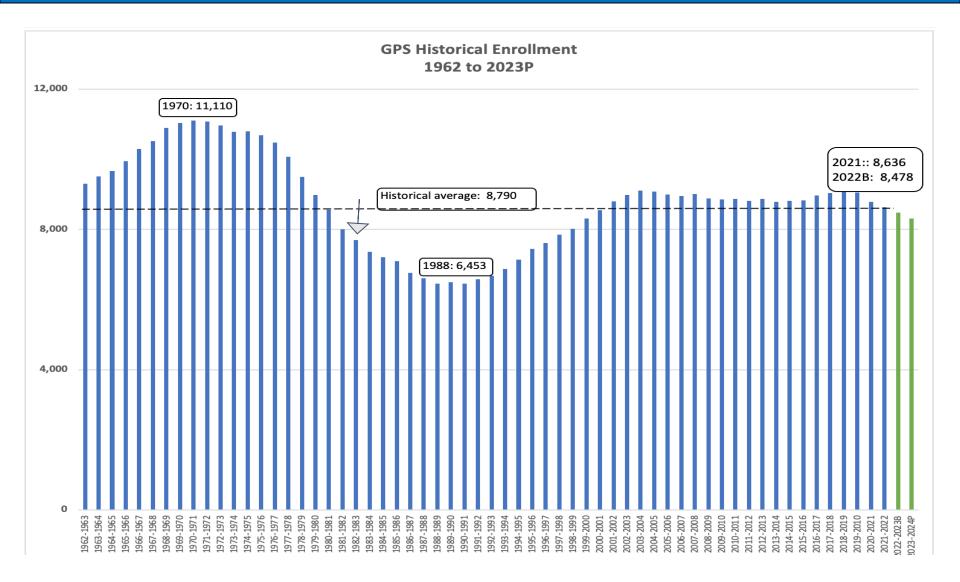






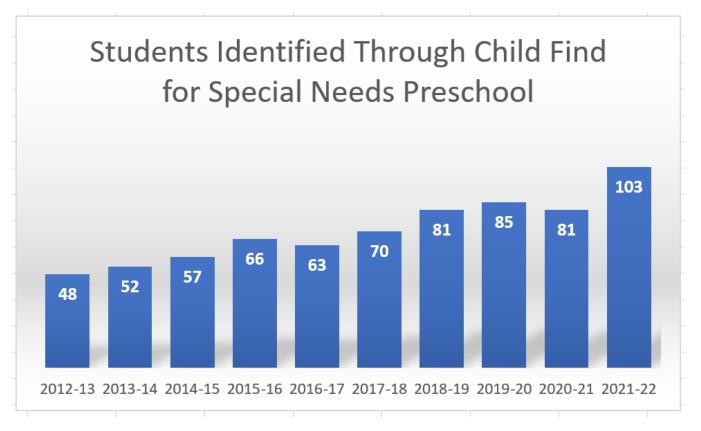
\* predicted % pending State report

#### **Student Enrollment: History & Forecasts**



#### **Preschool Growth**

Preschool for special needs is mandated by federal law



Currently, Greenwich has a special needs population of 12%, while the state-wide population is 16%.

#### **Kindergarten Enrollment Projection Detail**

- □ Kindergarten enrollment is driven by birth rates
- As town & state demographics report fewer births, Kindergarten Replacement is turning negative, resulting a steady overall decline

Kindergarten Replacement (GPS only)					
School Year	June Graduating Seniors	October Incoming Kindergarteners	Net change		
2009-2010	-696	696	0		
2010-2011	-695	695	0		
2011-2012	-649	661	12		
2012-2013	-640	696	56		
2013-2014	-690	690	0		
2014-2015	-681	663	-18		
2015-2016	-646	679	33		
2016-2017	7 -629 664		35		
2017-2018	-653	633	-20		
2018-2019	-637	660	23		
2019-2020	-725	595	-130		
2020-2021	-699	583	-116		
2021-2022	-705	590	-115		
2022-2023P	-741	600	-141		
2023-2024P	-726	566	-160		

## Student Enrollment: Understanding Enrollment Projections

#### 2021-22 School Year

## 32 fifth-grade classrooms of 21 students 672

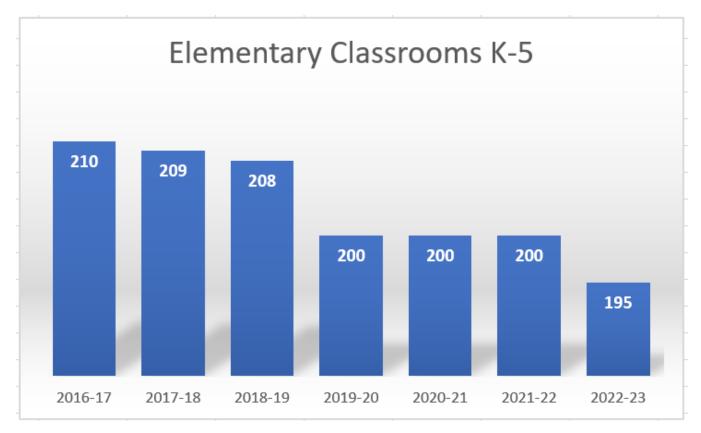
#### 2022-23 School Year

# 32 fifth-grade classrooms of 19 students **608**

In fifth grade, we have 32 classrooms in 11 elementary schools across the District.

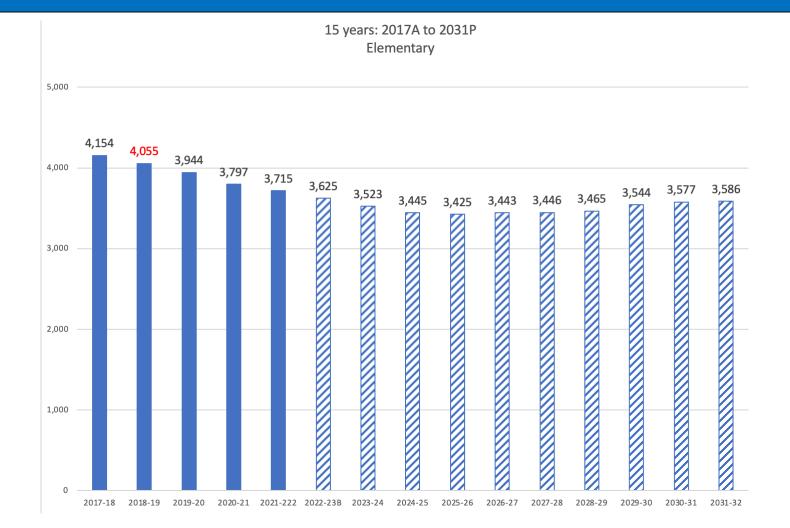
We can not lose classrooms for -64 students.

#### **K-5 Classrooms Over Time**

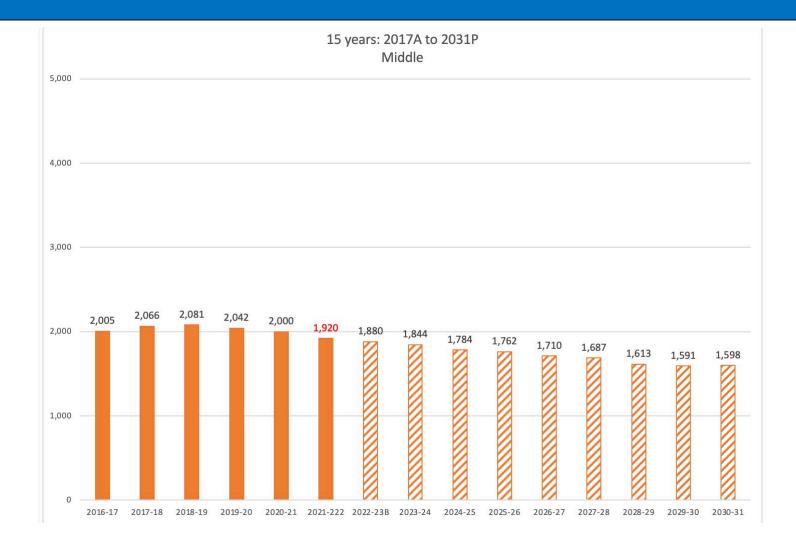


Over the last 6 years, GPS had a reduction of 10 classrooms.

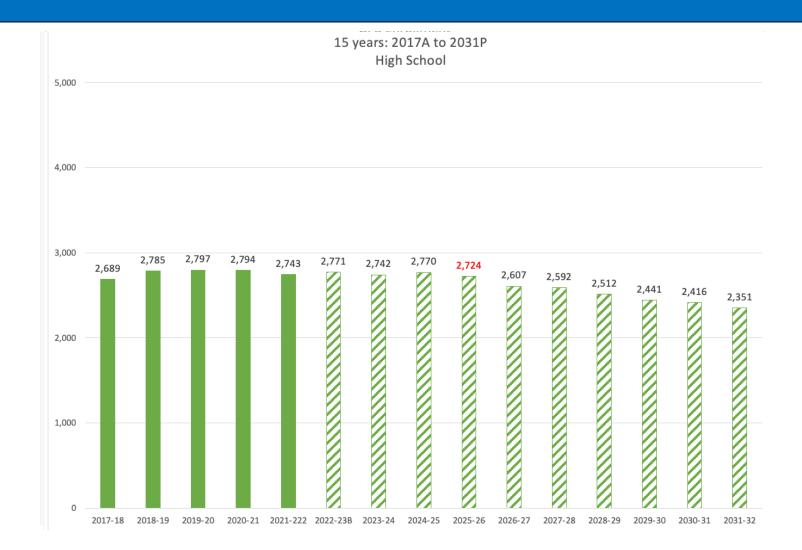
#### **Enrollment: K-5**



#### **Enrollment: 6-8**



#### Enrollment: 9-12





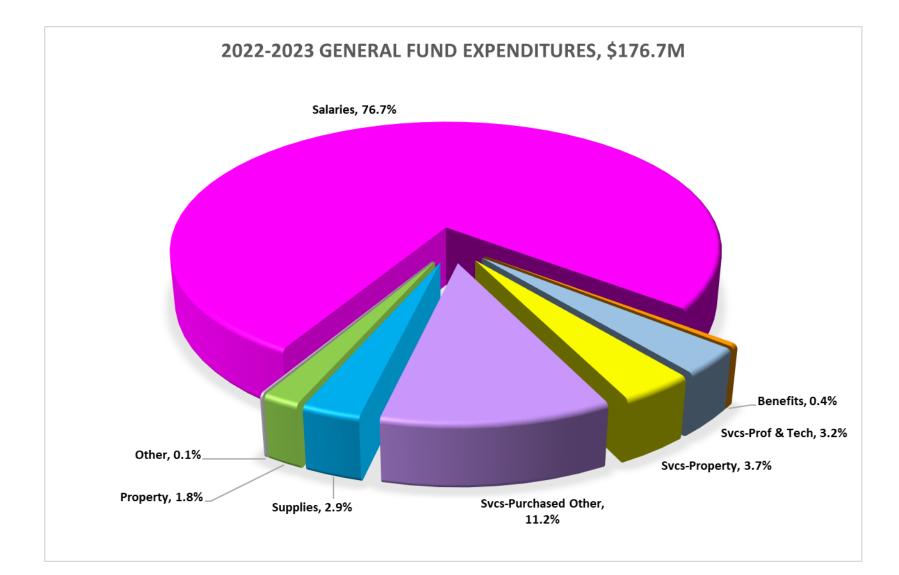


## **Budget Expense**

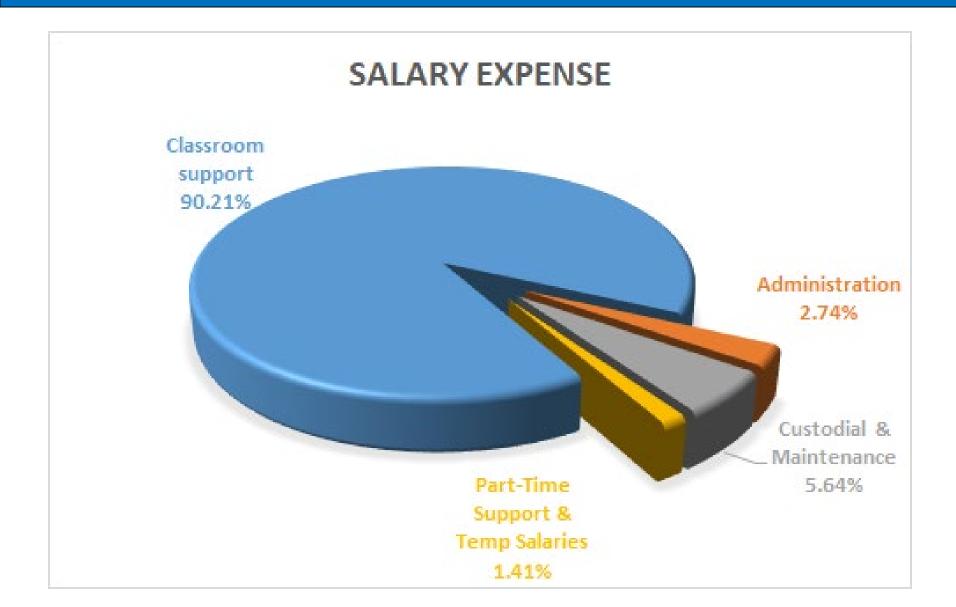




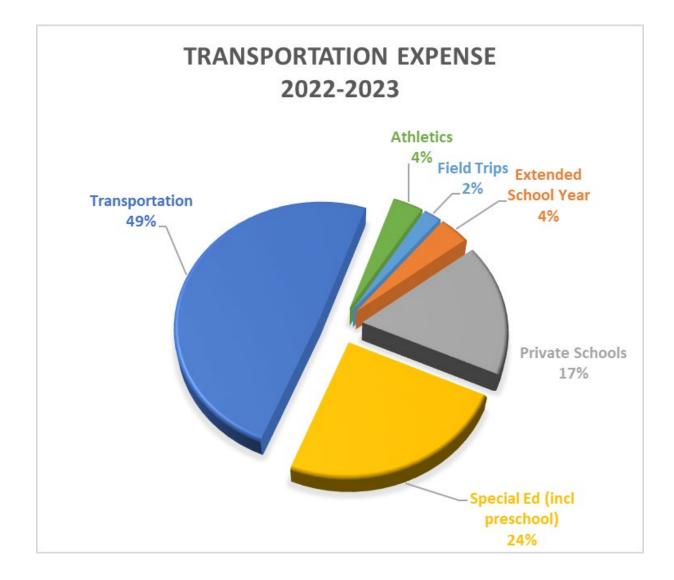
#### 2022-2023 Operating Budget



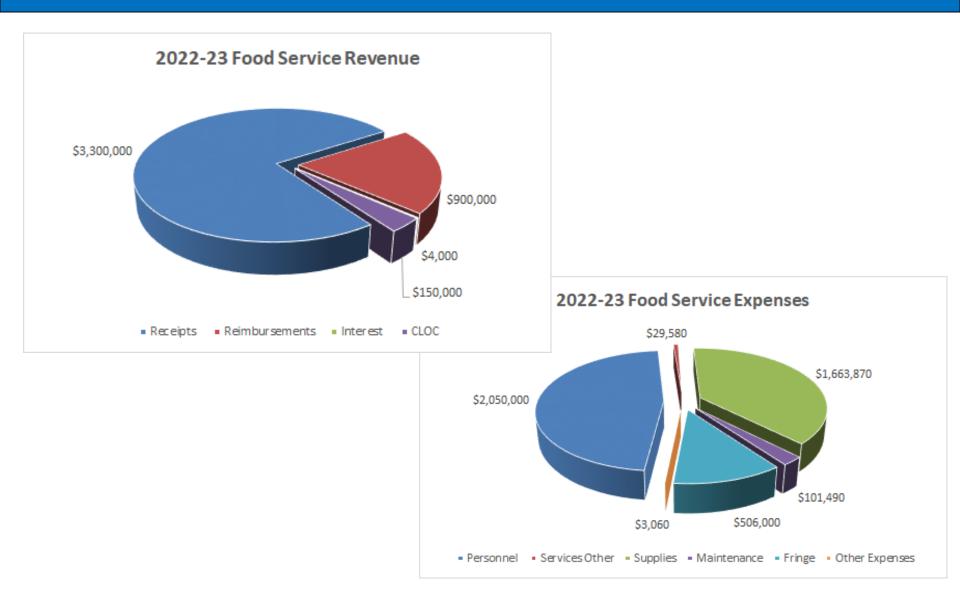
#### 2022-2023 Salary Expense



#### **Transportation**



#### School Lunch Fund: Revenue & Expense





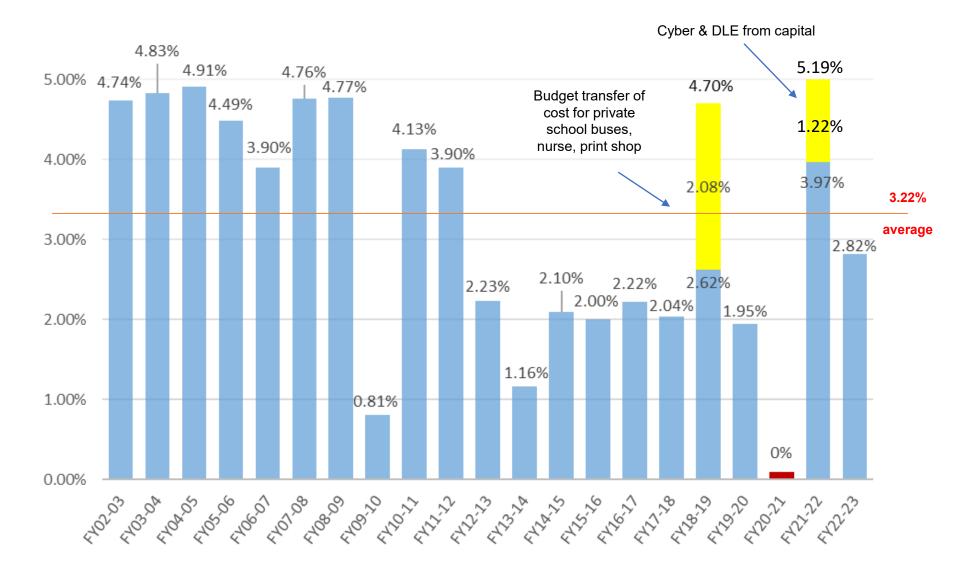


#### **Budget Drivers & Priorities for FY23**

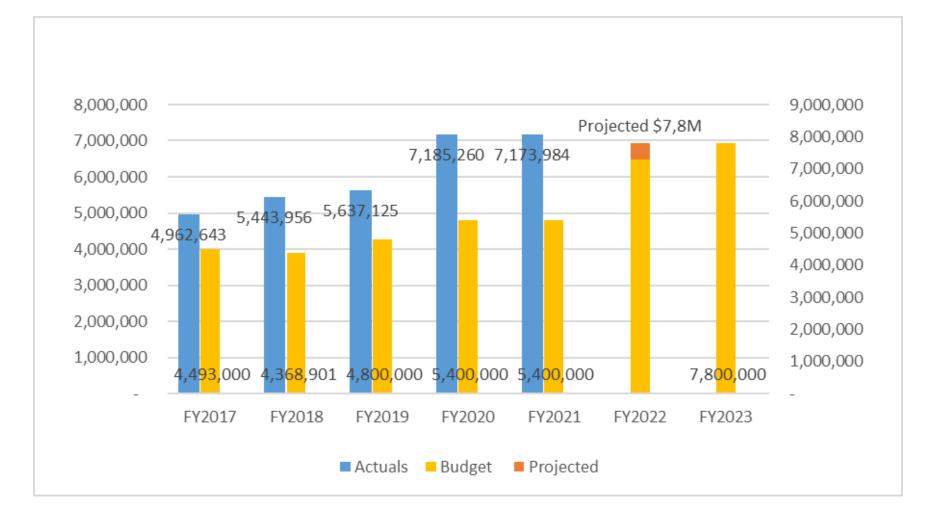




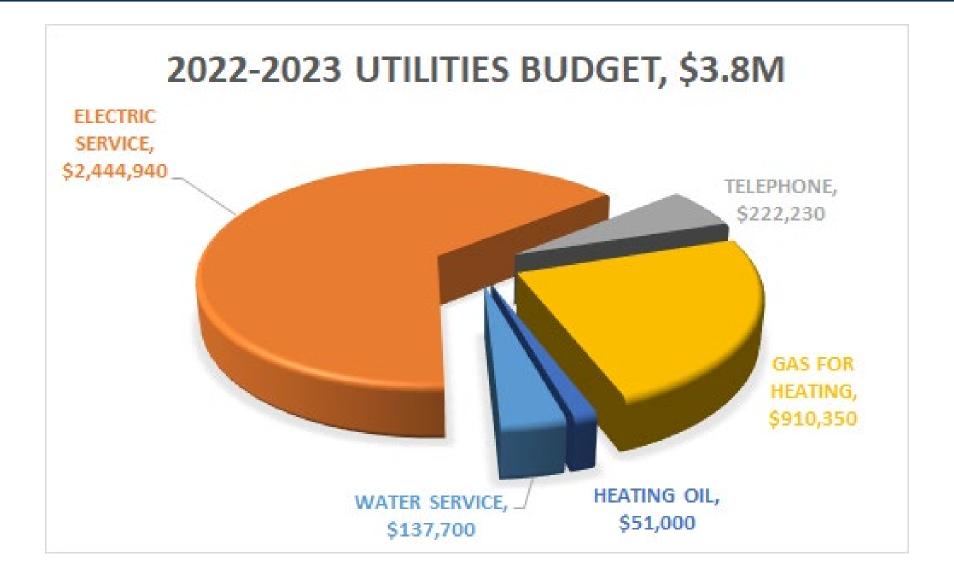
#### **Historical Budget Trends**



## **Special Education Tuition Trend**



#### **Operations & Management of Buildings**



Environmental and Sustainability Focus Eversource Lighting Projects

## Long-term Savings in the Master Plan for Lighting \$3,000,000-\$4,000,000

#### Once 48-month installments are complete: Annual Savings of \$678,317

## **EVERSURCE**

## Consolidated Services with the Town of Greenwich

- Benefits
- Building Committees
- □ Crossing Guards
- □ Soil Remediation at GHS and WMS
- DPW Coordination Work & Demolition Services (Sidewalks, Parking Lots, etc.)
- Field Maintenance
- □ Grant (Energy Efficiency, etc.)
- Inspections
- Insurance
- □ Legal Services
- □ Landscaping
- Munis (Software sharing)
- Non-certified and non-instructional positions managed by the town
- Parks (Trees/Brush removal, irrigation systems)

- Purchasing bids for similar projects
- Print Shop
- Risk Management
- □ Safety and Security (SROs)
- Snow Removal
- □ Town Emergency Shelters
- □ Vehicle Maintenance (Fueling)

### **Community Partners**

Partnerships with numerous community agencies to fund instructional programming and/or provide services







## 2022-2023 Proposed Capital Budget





#### 2022-2023 Capital Budget: Overview

#### 2022-2023 Proposed Capital Budget: \$30,265,621

- □ Major Projects: \$3,250,000
- Annual Infrastructure/Improvements: \$24,896,621
- **Technology:** \$1,728,000
- □ Food Service: \$51,000
- Security: \$340,000

#### **Facilities Master Plan Historical Context**

2017-2018 Facilities Master Plan Study and Development

May/June 2018: Master Plan Prioritization Process based on capacity, security, ADA-compliance, air quality/HVAC, and Next Generation Learning

BOE Adopted Prioritization: June 14, 2018

#### **Facilities Master Plan Historical Context**

#### JULIAN CURTISS ELEMENTARY SCHOOL



This building was constructed in 1946 and has not undergone any significant changes since this date. A four classroom addition was planned in 1952 but was newer constructed. This is a classic American neighborhood school building that was quite well constructed with Colonial and Georgian style datalling including a marble door surround at the front entrance.

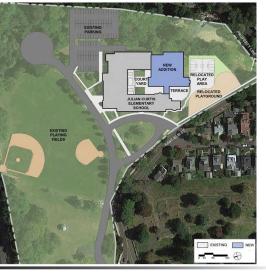
Some of the key issues with this building include, lack of accessibility throughout, poor overal building organization, understand advanta, lack of adequate classroom and small group instruction spears. The lack of an accessible anticana and interfor accessible routs are major instruction public facility with this use profile. A single secure, accessible point on emport handhalls for School.

Key infrastructure work needed at this school includes; repaiving, playground updates including an accessible play structure, classroom casework replacement, additional root replacement work, installation of an elevator and ramps, installation of an emergency generator. Ilighting upgrades and most significantly a major upgrade to the heating, ventilation and air conditioning system.

Program improvements we needed to both improve the opsilization of the subling and to provide addressi capacity in accession with the model program. The concept proposed in this plan includes a loss boty address that connects the two wings of the building and provides a full scale strategies and the subling and provides a full scale of the subling and provides and the subling and provides a full scale strategies and the subling and provides and the subling and provide the subling and provides the subling and provides and instructional types. Other spaces in moved to the fort of the building and grade level classocenes are project beginder in a result of the provide revokation.

<b>Building Information</b>		Project Costs	
	1946	Sitework	\$6.095.730
Building area:		Sitework	\$6,095,730
Site acres:		Infrastructure	\$13,751,776
Functional capacity:		Programmatic Improvements	\$21,006,162
Projected enrollment:		Total	\$41.853.66

KG+D



#### Greenwich Public Schools Master Plan Infrastructure Work Items

	Location	System	System Name	Description		GPS Budget		Funding	Type	Energy	Category	Project	Year
	All Floors	32	Elevators, Lifts & ADA Access	Install New Elevator	\$225,000		\$366,605	GPS	Accessibility		1	8	2020
	All Floors	32	Elevators, Lifts & ADA Access	Elevator Vestibule Addition/Renovation	\$270,000		\$439,925	GPS	Accessibility		1	6	2020
JC	First Floor	32	Elevators, Lifts & ADA Access	ADA Toilet Room Renovations	\$105,000		\$171,082	GPS	Accessibility		1	6	2020
JC	Second Floor	32	Elevators, Lifts & ADA Access	ADA Toilet Room Renovations	\$80,000	\$ 84,748	\$97,761	GPS	Accessibility		1	6	2020
JC	Third Floor	32	Elevators, Lifts & ADA Access	ADA Toilet Room Renovations	\$90,000		\$97,761	GPS	Accessibility		1	6	2020
JC	Interior Electric Distribution	33	Int Electric Distribution	Cost includes replacement and upgrade to 1600A switchgear,includes (1)-800 dispanel for AC. Taken fram CostworksAssemity costs 2017- DS010 240 and DS010250 3000. Cost also includes (4) - 225Amp panelboards for a building up to 5 stories, 50 ft horizontal run of conduit and conductors.	\$151,875		\$247,459		Infrastructure		2	5	2020
JC	Lighting Fadures	34	Lighting Fixtures	Replace existing fixtures with LED. Cost based on Westlake CM 2017 cost to remove and replace w/LED is \$7,2/sqft including removals.	\$354,672	\$ 500,963	\$577,887	GPS	Infrastructure	Energy	2	5	2020
ЪС	Lighting Controls	34	Lighting Fixtures	New lighting controls. Cost based on RS Means Costworks Assembly Costs 2017 - DS020 285 1000. S1 43/kgf for Lighting On/Off Control System including occupancy and time switching, and conduit and write. (All references to Costworks are based on Stamford, CT zip code and union pring)	\$88,052	\$ 124,371	\$143,489	GPS	Infrastructure	Energy	2	5	2020
JC	PA/Comm Systems	35	PA/Comm/Security Systems	Cost based on a 50 speaker PA system w/2 amplifiers and master clock system for 50 room elementary school from Costworks 2017 Elementary School square foot models.	\$111,619	\$ 157,658	\$181,867	GPS	Infrastructure		3	7	2020
ЪС	Fire Alarm & Smcke Detection	36	Fire Alarm & Smoke Detection	Cost includes replacement of existing fire atarm devices and addition of strobes in all classrooms, based on recent SaxeMS Bids at approx. \$1.96/sqlt, including conduit and wire.	\$141,443	\$ 199,784	\$230,462	GPS	Infrastructure		1	5	2020
JC	Emergency/Exit Lighting	38	Emergency/Exit Lighting	Cost taken from RS Means Costworks 2017 Square Footage Model for Elementary School in CT at \$605 each.	\$48,621	\$ 68,676	\$79,221	GPS	Infrastructure		1	5	2020
	Emergency/Standby Power	39	Emergency/Standby Power	Cost includes new 500KW clesel generator, transfer switch, batterias, charger, muffler, and fuel tank. Cost is based on RS Means Costworks Assembly Costs 2017 - 05060 210 Generators (by KM). Assumes replacement in kind with existing buried conduit and wire, and pad to remain.	\$117,250		\$191,042	GPS	Infrastructure		2	5	2020
JC	Lead Free Valves (Bldg)	40	Water Distribution	New Lead Free Valves at Building Locations	\$5,250		\$8,554		Infrastructure		2	5	2020
JC	Sump Pumps		Plumbing Drainage	Sump Pumps		S .	\$0		Infrastructure		3	7	2020
JC	Hot Water Heaters	42	Hot Water Heaters	New Hot Water Heaters	\$18,000	\$ 24,437	\$26,857	GPS	Infrastructure		2	2	2018
JC	Circulating Pump	42	Hot Water Heaters	New Circulating Pump	\$3,000	\$ 4.073	\$4.476	GPS	Infrastructure		2	2	2018
JC	Hot Water Heaters	42	Hot Water Heaters	Demo Hot Water Heaters	\$300	\$ 407	\$448	GPS	Infrastructure		2	2	2018
JC	Circulating Pump	42	Hot Water Heaters	Demo Circulating Pump	\$500	\$ 679	\$745	GPS	Infrastructure		2	2	2018
JC	Plumbing Fixtures	43	Plumbing Fixtures	Demo Plumbing Fixtures	\$35,700	\$ 50.425	\$58,168	GPS	Infrastructure		2	5	2020
JC	Lead Free Valves (Eistures)	43	Plumbing Fighures	New Lead Free Valves at Plumbing Fixtures	\$22,500	\$ 31,781	\$38,661	GPS	Infrastructure		2	5	2020
JC	Toilets	43	Plumbing Fixtures	New Tollets	\$154,000	\$ 217.520	\$250.921	GPS	Infrastructure		2	5	2020
JC	Urinals	43	Plumbing Fixtures	New Licipals	\$28,000	\$ 39,549	\$45 622	GPS	Infrastructure		2	5	2020
JC	Lavatories	43	Plumbing Fixtures	New Lavatories	\$56,000	\$ 93.223	\$107.538	GPS	Infrastructure		2	5	2020
JC	Showers	43	Plumbing Fixtures	Replace Showers	\$34,000		\$55,399	GPS	Infrastructure	-	2	5	2020
JC	Unit Ventilators/ Fan Coil Units	46	Ventilation Systems	Unit Ventilators/ Fan Coil Units	\$35,000	\$ 49,436	\$57.027	GPS	Infrastructure		2		2020
Ĵč	Rooftoo Exhaust Fans	46	Ventilation Systems	Costworks	\$70.000	\$ 96.873	\$114.055	GPS	Infrastructure		4	6	2020
JC	Classrooms	40	Air Conditioning Systems	VRF @ \$12k / Ton	\$828,000	\$ 1,169,523	\$1.349.108	GPS	Infrastructure	-	2	0	2020
Ĵč	Corridors	47	Air Conditioning Systems	Replacement HVAC system @ \$25 / SF: no existing ductwork	\$354.000		\$625.673	GPS	Infrastructure		2		2020
JC	Gymnasium & Stage	47	Air Conditioning Systems	Replacement HVAC system @ \$257 SF; no existing ductwork	\$184,000		\$299.802	GPS	Infrastructure		2	0	2020
JC	Kitchen	4/	Air Conditioning Systems	Replacement HVAC system @ \$25 / SF; no existing ductwork	\$104,000		\$299,002	GPS	Infrastructure	<u> </u>	2	8	2020
JC	Variable Air Volume Units	47	Air Conditioning Systems Air Conditioning Systems	Variable Air Volume Units	\$30,000	\$ 81,923 \$ 42.374	\$94,503	GPS	Infrastructure	<b>—</b>	2	8	2020
JC	Vanable Air Volume Units HVAC Controls	4/	HVAC Controls	Vanable Air Volume Units HVAC Controls	\$285,744	\$ 42,374 \$ 403.604	\$46,661	GPS	Infrastructure	Energy	2	5	2020
		48			\$285,744	\$ 403,604		GPS		Energy	2	2	
JC	Learning Commons	49	Program Enhancements	Learning Commons Renovation		\$ 960,478 \$ 540,289	\$1,107,963		Program	L	4	2	2020
JC	Classrooms		Program Enhancements	Pilot Project: 2-3 Classrooms	\$382,500		\$823,229	GPS	Program			9	2020
JC	Addition/Alteration Project	49	Program Enhancements	Addition/Attention Project	\$11,500,000	\$ 16,243,380	\$18,737,605		Infrastructure	<u> </u>	4	7	2020
NL.	general field	12	Fields & Field Structures	regrade and resod playing field (IN CURRENT PROJECT)	\$0	5 -	\$0	Parks	Site		3	4	2020
	front of school	1	Site Water	Water Service and Distribution (Facilities)	\$100,000		\$162,938		Site		3	2	2020
NM	front of school	5	Site Electrical	add bollards for walkway	\$30,000	\$ 42,374	\$48,881	Parks	Site		3	4	2020
NM	courtyard	6	Site Stormwater	add drainage to courtyard patio and tie to roof drain system	\$20,000	\$ 28,249	\$32,587	Parks	Site		3	3	2020

KG+D Architects

Page 17 of 28

#### **Summary of Facilities Master Plan**

#### The Facilities Master Plan is a:

- Planning tool
- Communication tool for community for better understanding of school facility needs and long-term budgetary needs

#### The Facilities Master Plan is:

- NOT an engineering study of all of our buildings
- NOT a static document
- □ NOT a precise estimate of cost
- □ NOT actual designs (only renderings)
- NOT a predictor of unknown variables (behind walls, wiring, ceilings, etc.)

#### **Five-Year Prioritization Proposed**

Building	Original Master Plan	Current Proposed
Julian Curtiss	\$41,853,667	\$29,703,000
Old Greenwich	\$38,634,754	\$24,000,000
Riverside	\$52,740,030	\$31,654,000
Central Middle	\$125,146,785	\$67,500,000
Totals:	\$258,375,236	\$152,897,000

*Reduction of \$105,478,236 or 41%* 

#### **Prioritization**

#### HVAC - Air Quality ADA Capacity Security – Life Safety Next Generation Learning

School	Year Constructed
Julian Curtiss	1946
Old Greenwich	1902
Riverside	1932

□ 1965: Title 1 Legislation

□ 1974: Special Education Public Law 94-142

□ 2015: Reauthorization English Language Learners

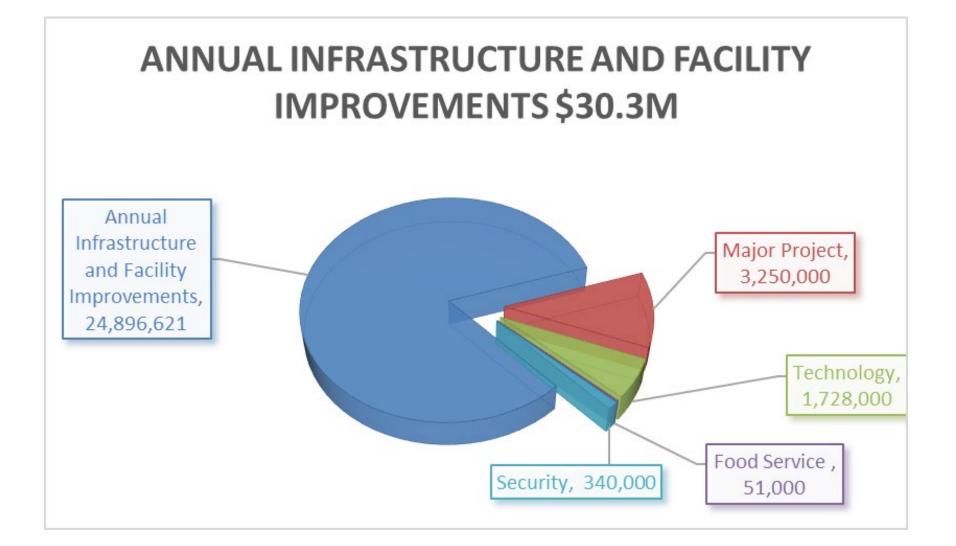
□ Music: General Music, Strings

#### FY2023 Major Projects Proposed

School	Project	Totals
Julian Curtiss	Architectural, Engineering, and Design	\$1,500,000
Old Greenwich	Architectural, Engineering, and Design	\$1,500,000
Central Middle School	Feasibility	\$250,000
Total		\$3,250,000

- Western Middle School fields will be requested separately once DEEP and EPA have accepted the remediation plan (current estimate: \$15-\$20M)
- Cardinal Stadium Phase II will be requested through an interim appropriation

### 2022-2023 Capital Budget: Annual Infrastructure







#### 2022-2023 Budget Summary





#### Proposed 2022-2023 Budget

#### 2022-2023 Operating Budget: \$176,693,242 2.82% increase

2022-2023 Capital Budget: \$30,265,621





#### Thank you!



