

# District Report Card 2020 - 2021

For more detailed information, please visit <a href="https://msrc.mdek12.org">https://msrc.mdek12.org</a>.



# Rankin County School District Brandon, MS



1220 Apple Park Place Brandon, MS 39042



Sue Townsend, Ph.D. stownsend@rcsd.ms

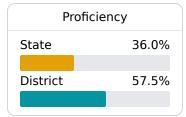
### **School Accountability Grade Components**

Mississippi's accountability system assigns "A" through "F" letter grades for schools and districts. Grades are based on student achievement, student growth, student participation in testing, and other academic measures.

The COVID-19 pandemic disrupted many facets of education including instruction and assessment during the 2020-2021 school year. These disruptions may have influenced a student's opportunity to learn, motivation and/or assessment administration conditions. Results presented should not be considered comparable to prior years. There are no new A-F letter grades for districts and schools because assessments were not administered in 2019-2020 and growth could not be calculated.

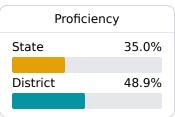
### Math

Measurements of student performance on the statewide math assessment.



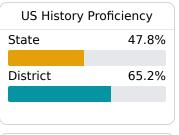
### **English**

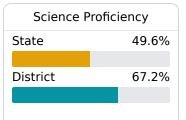
Measurements of student performance on the statewide English language arts (ELA) assessment.

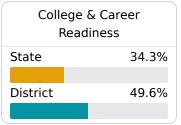


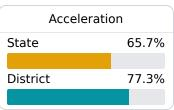
### Other Measures

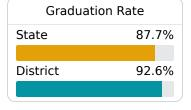
Other measurements of student performance that factor into the accountability grade.





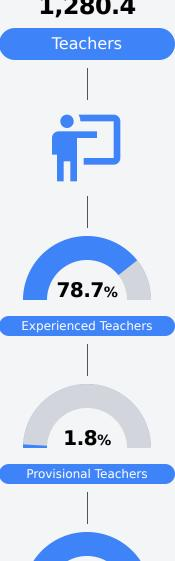






### **Teacher Data**

1,280.4



In-Field Teachers



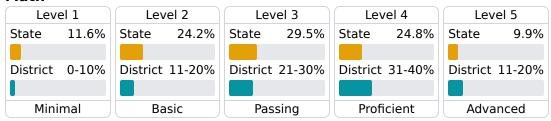
# **Rankin County School District**

### **Detailed Assessment and Other Data**

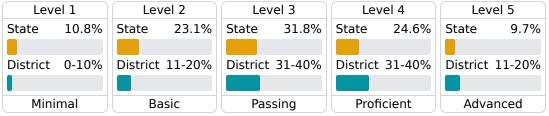
#### **Student Performance**

The following information shows each level of student performance on statewide assessments.

#### Math



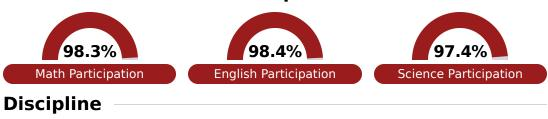
### **English**

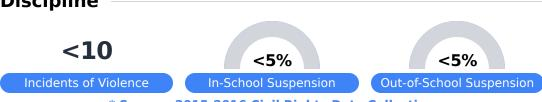


#### **Science**

Level 1		Level 2		Level 3		Level 4		Level 5	
State	13.8%	State	14.5%	State	23.4%	State	32.7%	State	15.7%
District	5.8%	District	8.5%	District	19.8%	District	40.5%	District	25.5%
Minimal		Basic		Passing		Proficient		Advanced	

### **Student Assessment Participation**





\* Source: 2015-2016 Civil Rights Data Collection

### **Other Data**



Chronic Absenteeism



**73.4**%

Post-Secondary Enrollment



57.0%

Advanced Course Participation