

# ROSENBERG ELEMENTARY 2020-2021 Edition

Galveston ISD believes every student should have a quality educational experience. In order to achieve this belief, the district has created a Strategic Planning Initiative that focuses on the WHOLE CHILD. Just as the student report card communicates the student's achievement in school, the district will provide information on how well a school supports student growth and achievement through a School Performance Framework (SPF). This framework will encompass student academic achievement and growth, climate and culture, educator effectiveness, and student involvement in programs that lead to college, career and military success. The SPF communicates to parents and community members how well our schools are doing and identifies schools that need additional support from district level leadership.

The SPF focuses the district's decision-making processes around school support and intervention. Parents can also use the SPF to assist them in their decisions around school choice. We believe this information will help is succeed in meeting our mission of educating, engaging, and empowering EACH student for a life of excellence.

# School Performance Framework Report

Due to Covid-19, there is no assessment data to report for the 2019-2020 school year.

MEASURE INDICATORS: How well is our school meeting expectations?



#### STUDENT ACHIEVEMENT

This measure looks at how students performed on Iowa nationally-normed achievement tests in grades 1-3 and STAAR state assessments in grades 4-10 focusing on whether they are on grade level.

STUDENT ACHIEVEMENT RATING SCALE				
Exceeds Expectations	At least 50 % of students scored at "Meets or Masters" on STAAR or at the 50th NPR on Iowa			
Meets Expectations	At least 40 % of students scored at "Meets or Masters" on STAAR or at the 50th NPR on Iowa			
Approaches Expectations	At least 30 % of students scored at "Meets or Masters" on STAAR or at the 50th NPR on lowa			
Does Not Meet Expectations	Less than 30 % of students scored at "Meets or Masters" on STAAR or at the 50th NPR on Iowa			

l	SVA	STU
ı	17	This r

#### STUDENT GROWTH

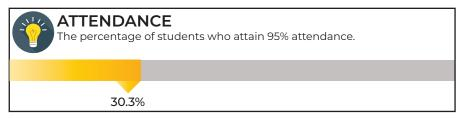
This measure looks at how much progress students are making from one year to the next on lowanationally-normed achievement tests in grades 1-3 and STAAR state assessments in grades 4-10.

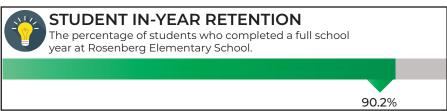
STUDENT GROWTH RATING SCALE				
Exceeds Expectations	At least 60% of students scored "Meets or Exceeds" on STAAR progress or had more than one year's growth on lowa			
Meets Expectations	At least 45% of students scored "Meets or Exceeds" on STAAR progress or had more than one year's growth on Iowa			
Does Not Meet Expectations	Less than 45% of students scored "Meets or Exceeds" on STAAR progress or had more than one year's growth on lowa			

# SCHO INDEPENDENT

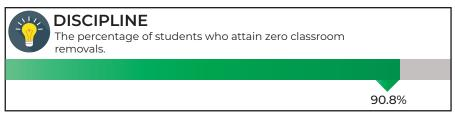
## **ROSENBERG ELEMENTARY 2020-2021 Edition**

#### **CLIMATE & CULTURE**

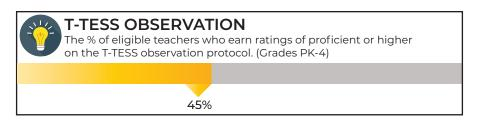


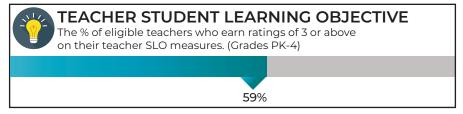




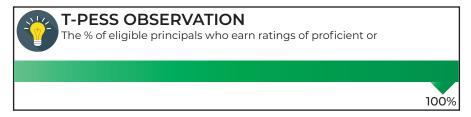


## EDUCATOR EFFECTIVENESS TEACHERS





#### **PRINCIPALS**



RATING SCALE						
Exceeds Expectations	75-100%	Approaches Expectations	25-50%			
Meets Expectations	50-75%	Does Not Meet Expectations	0-25%			

#### **ENRICHED CURRICULUM/COMMUNITY ENGAGEMENT**



**UIL GROUPS: ZERO GROUPS** 



**FAMILY NIGHTS:** PK4-MONTHLY PARENT MEETINGS; CAMPUS: 1 MEETINGS





NUMBER OF SCHOOL SPONSORED GROUPS: 1 GROUPS

# SCHOOL DISTRIC

## **ROSENBERG ELEMENTARY 2020-2021 Edition**

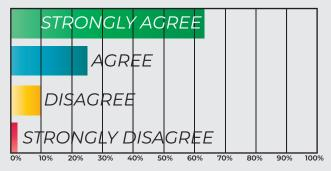
#### **SURVEY RESULTS**

#### **STUDENTS**

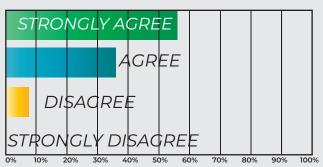
Student perception of climate

# of Respondents: 111

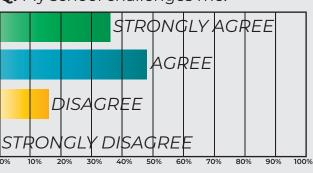
Q: My school is safe.



**Q:** My school values and respects me.



Q: My school challenges me.

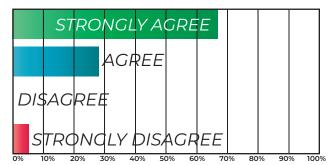


#### STAFF

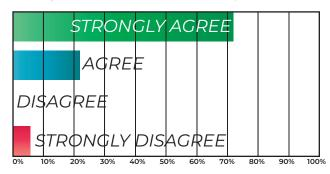
Teacher perception of climate.

# of Respondents: 18

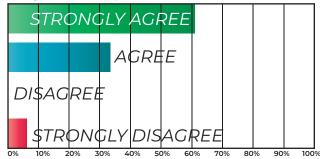
Q: My school is safe.



Q: My school values and respects me.



**Q:** My school supports my professional growth opportunities.

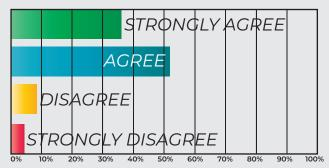


#### **PARENTS**

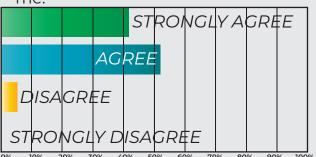
Parent perception of climate.

# of Respondents: 64

Q: My child's school is safe



**Q:** My child's school values and respects me.



**Q:** My child's school provides sufficient opportunities for me to feel connected.

