## Read Aloud



#### Why Read Aloud?

Reading aloud to your children is one of the most important habits to foster at home because just as we speak to them, for the same reason, we read to them:

- \* to calm them down
- \* to form a bond
- \* to awaken curiosity
- \* for inspiration
- \* to instill in the them the love for reading

#### When reading aloud to them we also:

- Prepare them to associate reading and pleasure
- Create the knowledge bases
- Build their vocabulary
- Offer them a model of the reader

#### **HOW AUDIO PROMOTES LITERACY**

The single most important activity for building the knowledge required for eventual success in reading is reading aloud to children

**INCREASES READING** ACCURACY BY

#### **TEACHES**



**IMPROVES** 

PRUH • NUHN • SEE • YE • SHUN



Children who are better listeners are also better learners. -North University of Texas professor emeritus Sara Lundsteen







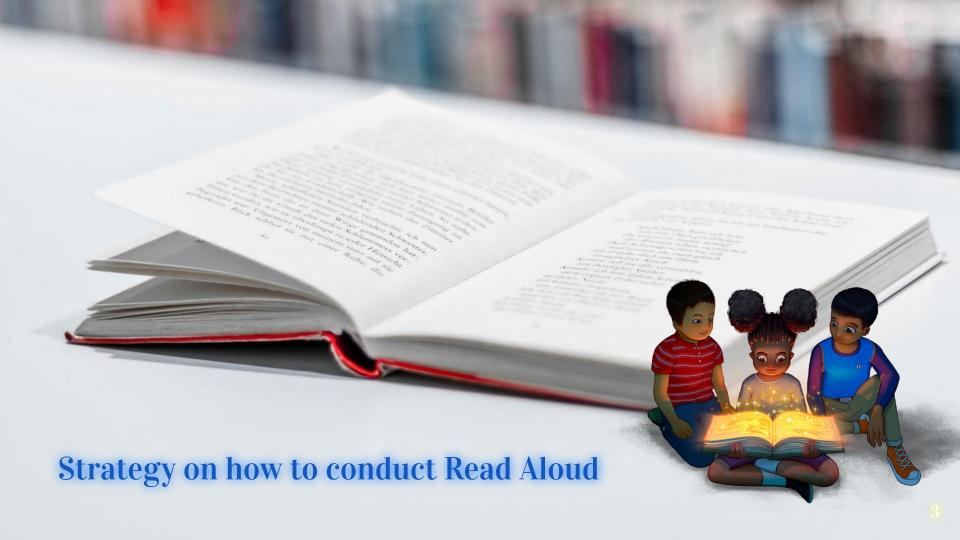
over print alone



Students can listen and comprehend 2 grade levels above their reading level



@ 00



#### STEPS to Read Aloud

I. Engage your child by making real life connections and Identifying parts of text and parts of the book.

II. Create a dialog by asking questions before, during and after reading. III. Review and discuss parts of the story.

Don't Forget to have fun while reading!



### I. ENGAGE YOUR CHILD




#### Parts of a Book & Text

Pointing at parts of a book and text, helps build better understanding of the story as a whole. After you identify the parts of the book or text, ask your child if they can show you where to find it.

#### CAN YOU FIND...

- ♦ The front of the book
- ♦ The back of the book
- **♦** The title
- ♦ The author's name
- ♦ The illustrator's name
- **♦** The spine
- ♦ A page in the book
- ♦ A word on a page
- ♦ Where to start reading
- ♦ A period or question mark
- ♦ A capital letter
- ♦ A lower case letter



### II. GET THE CONVERSATION STARTED BY ASKING QUESTIONS






#### **Asking the Right Questions**

When reading with your child, see if they understand by asking questions. Don't just ask questions at the end, it's important to create a conversation and check their understanding before, during and after reading.







## 1. Before Reading Choose 1-3 questions



#### Questions to ask Before Reading

- What do you think will happen in this story?
- ♦ What do you think could be the problem?
- ♦ Where is the setting of the story?
- What do you know about this topic?
- What does this story make you think of?
- ♦ What are you wondering?
- What does the title tell you?



# 2. During Reading Choose 1-3 questions



#### Questions to ask During Reading

- What do you think will happen next?
- What can you tell me about the story so far?
- ♦ How do you feel about the story so far?
- What questions do you have?
- Why do you think the character did that?
- What would you have done?



# 3. After Reading Choose 1-3 questions



#### Questions to ask After Reading

- What was the title?
- What was the problem/solution in the story?
- Why do you think the author wrote this book?
- ♦ What was your favorite/least favorite part?
- What would you change about the story?
- What will happen next?

## III. REVIEW, DISCUSS AND HAVE FUN



#### Video





### **SUGGESTIONS**

- Make it part of their bedtime routine
- Make it fun and relaxing
- ♦ Let the child choose the book



When children see adults read they are more likely to become readers.



## Thanks!



### **QUESTIONS?**

Paige Beyancoub, Reading Academies Cohort Leaders pbeyancoub@ILTexas.org

Esmeralda Orozco Bilingual Early Literacy Coordinator eorozco@ILTexas.org

