

Community Forum Results
May 26, 2021

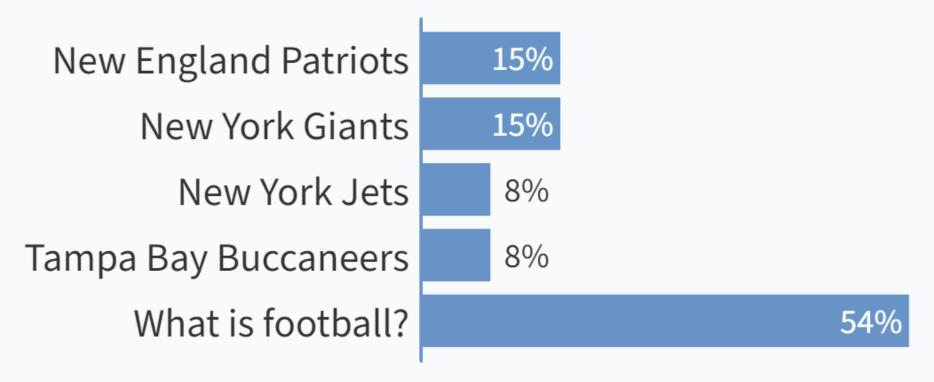


with assistance from



Practice Question

Which football team is best?







What do you see as the top three planning or land use issues in the TOD Station Areas?







You are visiting the Flatbush Avenue station area ten years from now. What do you see?







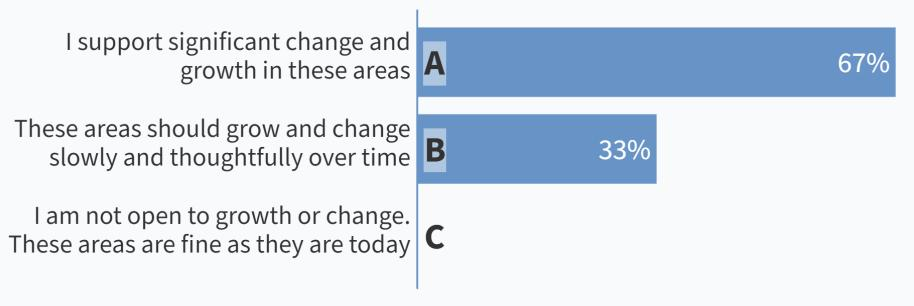
You are visiting the <u>Elmwood station area</u> ten years from now. What do you see?







How open are you to growth and change in the TOD station areas?

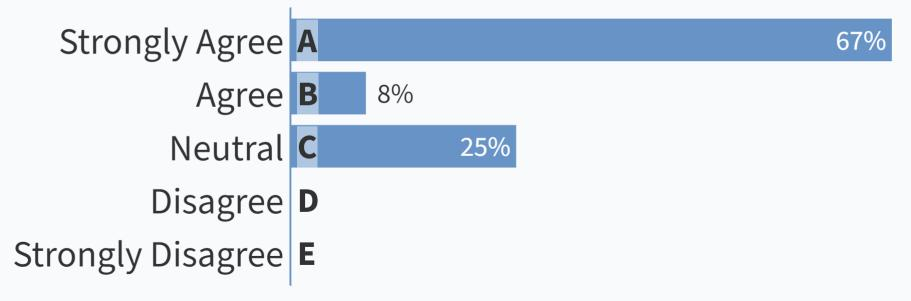








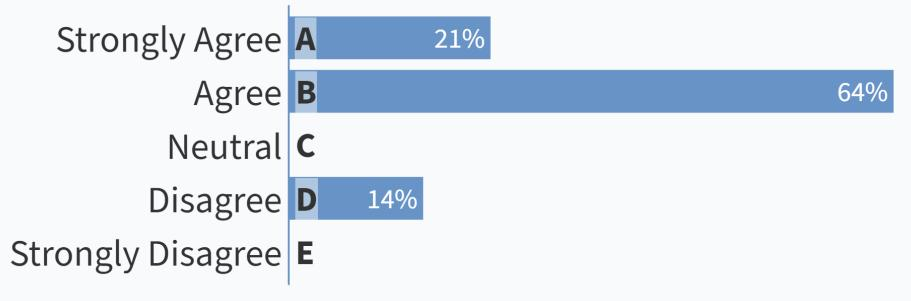
West Hartford should support higher density development in the TOD station areas







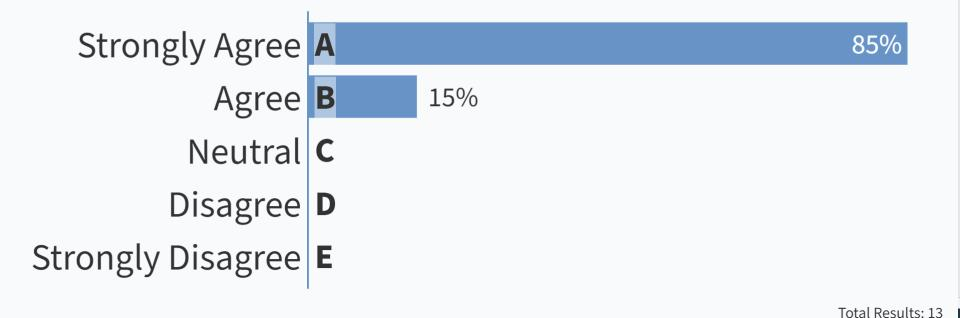
West Hartford should discourage land uses in the TOD station areas that are not supportive of TOD








West Hartford should more strongly regulate building and site design in the TOD station areas





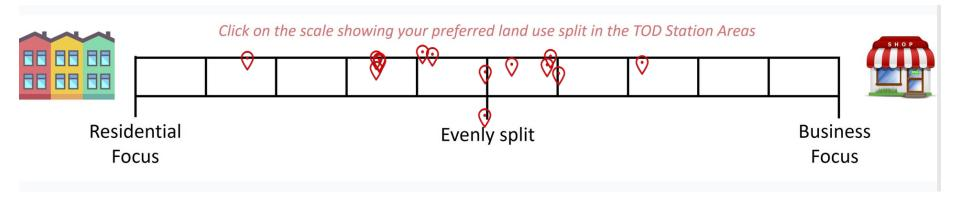


West Hartford should reduce parking requirements in the TOD station areas





What is your desired land use mix in the TOD station areas?







Where would you prioritize TOD? (Flatbush Avenue)

Flatbush Avenue Station Area



Quarter mile buffer

_

Primary mixed-use streets within Station Area







Where would you prioritize TOD? (Elmwood)

Elmwood Station Area



Quarter mile buffer



Primary mixed-use streets within Station Area

