SPRING 2021 FIRST LOOK

a quick reference for enrollment at the beginning of the semester

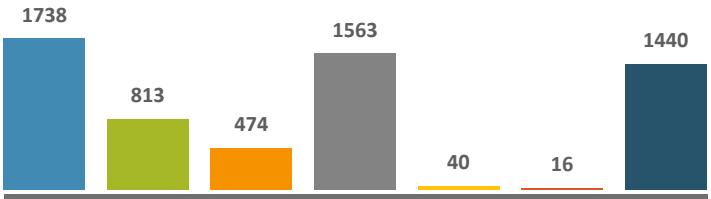

LOCATION	%	N-21	N-20	+/-	+/- %
Senatobia	28.6%	**1738**	2112	-374	-17.7%
DeSoto Center	13.4%	**813**	1428	-615	-43.1%
Lafayette/Yalobusha	7.8%	**474**	664	-190	-28.6%
eLearning	25.7%	**1563**	946	617	65.2%
Olive Branch	0.7%	**40**	44	-4	-9.1%
Ashland	0.3%	**16**	17	-1	-5.9%
High Schools	23.7%	**1440**	1751	-311	-17.8%
System-Wide		***6084***	***6962***	***-878***	***-12.6%***

DEGREE TYPE	%	N-21	N-20	+/-	+/- %
Associate of Arts	56.5%	**3438**	4025	-587	-14.6%
Assoc. of Applied Sciences	11.6%	**703**	703	0	0.0%
Certificate	6.3%	**383**	334	49	14.7%
Dual Enrollment	23.9%	**1456**	1742	-286	-16.4%
Non-degree seeking	1.7%	**104**	158	-54	-34.2%

CLASSIFICATION	%	N-21	N-20	+/-	+/- %
Freshman	30.8%	**1873**	2210	-337	-15.2%
Sophomore	43.2%	**2627**	2839	-212	-7.5%
Dual Enrollment	24.3%	**1480**	1755	-275	-15.7%
Non-degree seeking	1.7%	**104**	158	-54	-34.2%

ENROLL INTENT	FULL-TIME	PART-TIME
Degree Seeking	2945	1555
Non Degree Seeking	0	104
Dual Enrollment	17	1463

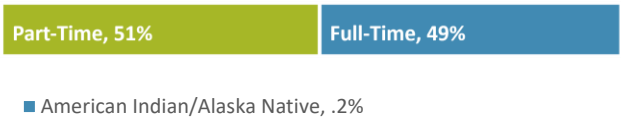

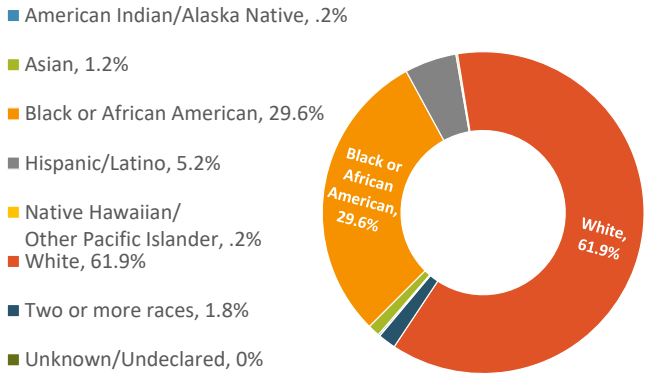

CREDIT HOURS	%	N-21	N-20	+/-	+/- %
Senatobia	35.4%	**24680**	28689	-4009	-14.0%
DeSoto Center	13.8%	**9627**	17458	-7831	-44.9%
Lafayette/Yalobusha	8.7%	**6093**	8310	-2217	-26.7%
eLearning	31.0%	**21612**	15057	6555	43.5%
Olive Branch	1.0%	**670**	742	-72	-9.7%
Ashland	0.4%	**262**	275	-13	-4.7%
DE - High School	9.7%	**6787**	7519	-732	-9.7%
System-Wide		***69731***	***78050***	***-8319***	***-10.7%***
ESTIMATED FTE		**4632**	**5165**	**-533**	**-10.3%**

TERM CREDIT HOURS	%	N-21	N-20	+/-	+/- %
FULL-TERM	86.4%	**60245**	68825	-8580	-12.5%
MINI-TERM 1	6.8%	**4718**	5125	-407	-7.9%
MINI-TERM 2	6.8%	**4768**	4100	668	16.3%

RETURNING	%	N-21	N-20	+/-	+/- %
Previous NWCC student	11.8%	**717**	594	123	20.7%
Returning fall student	74.7%	**4545**	5299	-754	-14.2%
First Time at NWCC	13.5%	**822**	1069	-247	-23.1%

RESIDENCE	%	N-21	N-20	+/-	+/- %
District Counties	89.4%	**5438**	6310	-872	-13.8%
Other MS county	7.3%	**445**	420	25	6.0%
Out of State	3.3%	**201**	232	-31	-13.4%

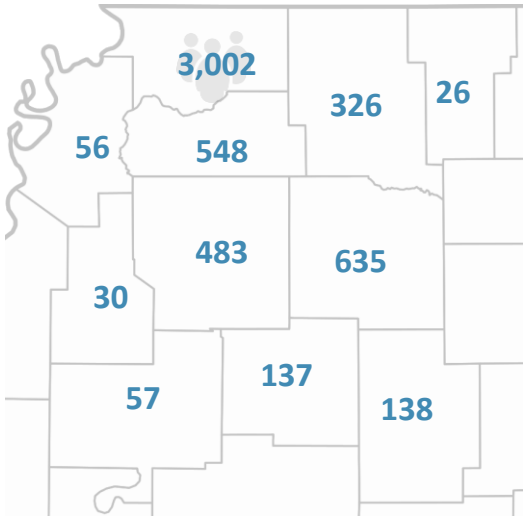

AVERAGE CLASS SIZE	SP21	SP20
Academic	**16**	18
Career-Technical	**11**	11
Health Sciences	**16**	19
DE - High School	**15**	17

AVERAGE AGE	SP21	SP20
Degree Seeking	**22**	22
Non Degree Seeking	**52**	43
DE - High School	**17**	17

5-Feb-2021

NORTHWEST
MISSISSIPPI COMMUNITY COLLEGE