COVID19 Pandemic Plan and Learning Update

February Board Meeting

Duncanville ISD



Enrollment and Attendance



96% of Projected Enrollment

94.05% Attendance Average

92.08% High School

96.68% Middle School

93.83% Intermediate School

95.22% Elementary School

Method of Instruction



	Beginning of the Year	2nd 9 Weeks	3rd 9 Weeks
In-Person Learners	0%	43.02%	49.89%
Virtual Learners	100%	56.98%	50.11%

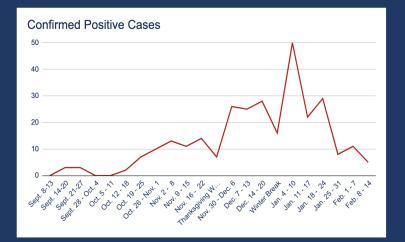
4th 9 Weeks Window: March-2020nd

STUDENTS COVID UPDATE

Active LabConfirmed COVID9								
Campus	On Campus	Not on Campus	Campus Total	% Enrolled				
Bilhartz	1		1	0.19%				
DHS		1	1	0.02%				
Fairmeadows	1		1	0.27%				
Kennemer	1		1	0.11%				
District Total	3	1	4	0.22%				

Active Close Contact		Active ExposedNot Close Contact				Active One or More Symptoms								
Campus	On Campus	Not on Campus		s % Enrolled	Campus	On Campus		Campus Total	s % Enrolled	Campus	On Campus			s % Enrolled
Acton	1		1	0.22%	Acton	1	<u> </u>		0.22%	Alexander	4		4	0.87%
Alexander		1	1	0.28%	Fairmeadows	<u> </u>	<u> 1</u>		0.27%	Brandenbur	1		1	0.23%
DHS			1	0.02%	Hyman	1	L'		0.24%	Kennemer I	5		5	0.55%
Fairmeadow		1	1	0.27%	District Total	2		3	0.16%	Merrifield	2		2	0.60%
Hyman	2		2	0.48%						Reed		1	1	0.18%
Reed	1		1	0.18%						Smith	2		2	0.78%
Smith		1	1	0.39%						District Total	14	1	15	0.82%
District Total	i 5	3	8	0.44%										

Lab-Confirmed Student COVID Cases						
	On Campus Not on Campus		Total			
District Total	147	149	296			



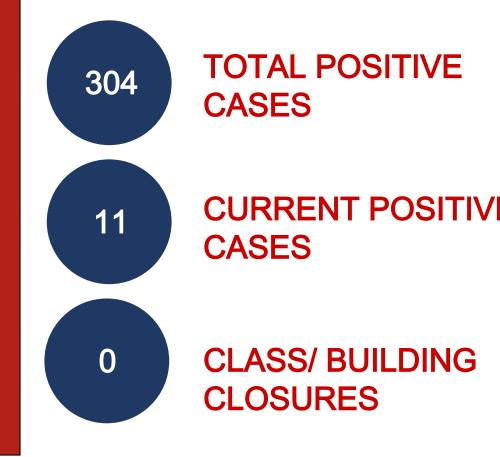
STAFF COV409 UPDATE

Total Positive Staff Cases by Month 100 75 50 25 March - July August December Februar November **COVID19 Staff Exposures** Percentages Outside of At Work Work

17.5%


Exposures

82.5%



COVID Testing and Vaccines

218 TOTAL EMPLOYEES TESTED 88% of Employees Surveyed 7% of Employees Have Received Vac 35% of Employees Do Not Want Vac 65% of Employees Want the Vaccine 20% of Employees Meet 1B Eligibility



QUESTIONS COMMENTS