## Technology Tools Usage Data

In Hybrid and Remote Instruction

## General students online activities from September through November 2020



**№** 55% 1147% ¬

related

of requested content is education

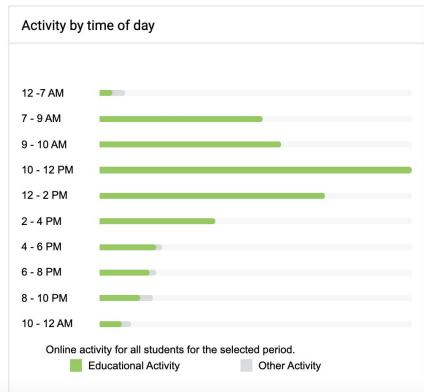
**◎** 80% 99% **¬** 

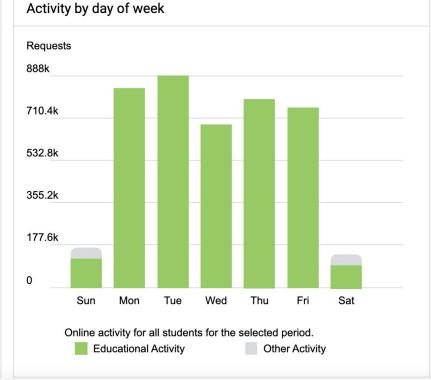
of requests made 7 AM - 4 PM

**☑** 63% 49% **¬** 

? 1.1k 36% \_

of students have been active online students have not been online





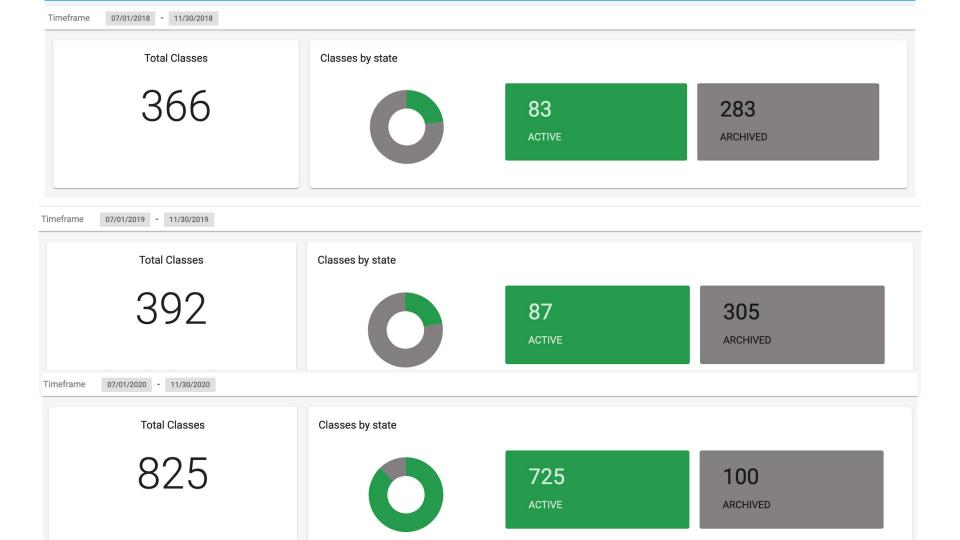
# Google Classrooms Created by staff

Compare data from July to November

2018

2019

2020



#### District-wide Students Engagement with Google Tools

Google Classroom

Google Meet

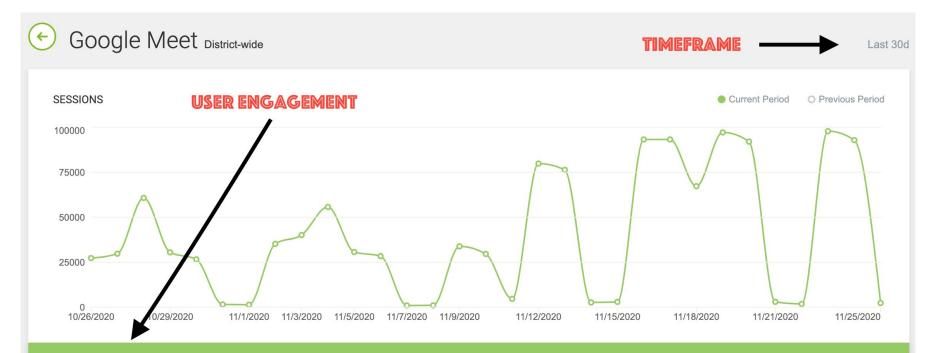
Google Drive

Google Doc



Timeframe: last 30 days





1556 USERS

0% of 0 LICENSES USED \$0 COST OF LICENSES USED 29.6 > 67.0%

ATA PRIVACY GRADE





### Seesaw Activities Analytics

#### District all time usage:

Posts Added	Comments Made on Student Work	Likes of Student Work	Visits by Family Members
28,473	14,541	12,577	9,103

### Other Tools With High Usage Data

Apps	Users	Sessions
Flipgrid	563	17201
Prodigy Math Game	362	13992
Freckle Education	522	10581
Zearn	458	10407
Cool Math Games	482	10071
<u>Pear Deck</u>	852	8432
<u>ck-12</u>	277	6659
<u>Scratch</u>	157	6236
<u>Edpuzzle</u>	627	5115