
08/10/20

PARENT ORIENTATION



WELCOME to a new school year!

2020-2021



Outcomes:

This session will review the following:

- Get to know your support team
- Restorative Discipline
- Distribution Dates
- Student Schedule Overview
- Advisory Virtual Meet & Greets



- Distance Learning Expectations
- Attendance
- Contacting teachers
- Grading Policy
- Parent Engagement
- Meal Service



Middle School Director



Curriculum Coordinator





Ms. Carmen Velasquez 6th GRADE

Titles: Counselor

Locations: MIT



Ms. Diana Velasquez

Titles: Counselor 7th GRADE

Locations: MIT

Departments: Student Support



Mr. Alberto Cabrera

Departments: Student Support

Titles: Counselor

Locations: MIT

8th GRADE

Departments: Student Support

Restorative Discipline



Ms. Annette Montanaro

Titles: Dean

Locations: MIT

Departments: Administration

MIT uses restorative discipline to teach students about appropriate behavior, address harm and resolve conflict.

This type of discipline involves working WITH students, staff, parents, and teachers.

Consequences are issued based on impact of the harm caused by student.

(In some situations, suspension and expulsion laws will still apply)

Student Sample Schedule

Class Time	Monday	Tuesday	Wednesday	Thursday	Friday	
8:00-8:25	Advisory: LIVE Social emotional Check-In and Announcements	Advisory: LIVE Social emotional Check-In and Announcements	Advisory: LIVE Social emotional Check-In and Announcements	Advisory: LIVE Social emotional Check-In and Announcements	Advisory: LIVE Social emotiona Check-In and Announcements	
8:30-9:15 PER 1 (Online Live Session + Classwork)		PER 1 PER 1 (Online Live (Online Live Session + Session + Classwork) Classwork)		PER 1 (Online Live Session + Classwork)	PER 1 (Online Session + Classwork)	
9:25-10:15	PER 2 (Online Live Session + Classwork)	PER 2 (Online Live Session + Classwork)	PER 2 (Online Live Session + Classwork)	PER 2 (Online Live Session + Classwork)	PER 2 (Online Session + Classwork)	
10:15-10:30			BREAK			
10:35-11:20	PER 3 (Online Live Session + Classwork)	PER 3 (Online Live Session + Classwork)	PER 3 (Online Live Session + Classwork)	PER 3 (Online Live Session + Classwork)	PER 3 (Online Session + Classwork)	
11:30-12:15 PER 4 (Online Live Session + Classwork)		PER 4 PER 4 (Online Live (Online Live Session + Session + Classwork) Classwork)		PER 4 (Online Live Session + Classwork)	PER 4 (Online Session + Classwork)	
12:15-12:45			LUNCH	10		
12:45-1:45		dent Independent V acher Office Hours-r	Vork time each out to CORE &	ELECTIVE teacher	s for support	
Session 1: 1:45-2:15pm	ELECTIVE PER 5 Online Live Session + Classwork	ELECTIVE PER 5 Online Live Session + Classwork	ELECTIVE PER 5 Online Live Session + Classwork	ELECTIVE PER 5 Online Live Session + Classwork	ELECTIVE PER 5 Online Session + Classwork	
Session 2: 2:30-3:00 PER 6 Online Li Session Classwo		ELECTIVE PER 6 Online Live Session + Classwork	ELECTIVE PER 6 Online Live Session + Classwork	ELECTIVE PER 6 Online Live Session + Classwork	ELECTIVE PER 6 Online Live Session + Classwork	

STUDENT SCHEDUILE

JA(GUA	٩R	DA	ΔY

Daily Schedule

8:00-8:25	Advisory
8:30-9:15	Period 1
9:25-10:15	Period 2
10:15-10:30	Break
10:35-11:20	Period 3
11:30-12:15	Period 4
12:15-12:45	Lunch
12: <mark>45-1</mark> :45	Independent Work/Office Hours
1:45-2:15	Period 5 Session 1
2:30-3:00	Period 6 Session 2

Monday Tuesday		Wednesday	Thursday	Friday	
Synchronous Instruction Online	Synchronous Instruction Online	Synchronous Instruction Online	Synchronous Instruction Online	Asynchronus Instruction	
(Live Session + Classwork)	(Online Session + Classwork)				

		-	ANNER for STUDENTS ☆ ⊡ Is Add-ons Help Last edit was			+7 🔊 📃 🏣 Share				
k	つ 目 〒 100% ▼ \$ % .0, .00, 123▼ Arial ▼ 11 ▼ B I S A 🍝 田 班 ▼ 王 ナ ド・ド・ド・ マ・ G 国 正 マ × Σ・									
fx										
	A	В	C	D	E	F				
1		Refer to teacher's Google Classroom Page for assignment links								
2	WEEK 2	MONDAY	TUESDAY	WEDNESDAY	THURSDAY	FRIDAY				
3		8/10	8/11	8/12	8/13	8/14				
4	Class:	Advisory:	Advisory:	Advisory:	Advisory:	Advisory:				
5	Lesson/Topic:	Class Sign Ups	Class Procedures	Email Etiquette	Bitmoji Activity	Fun Friday				
6	Class	English:	English:	English:	English:	English:				
7	Lesson/Topic:	About our Class	About Our Class	Mental Health Unit	Mental Health Unit					
8	Assignment:	Class Procedure	About Us Activity	Opener	Notes					
9	Class:	History:	History:	History:	History:	History:				
10	Lesson/Topic:	Intro to the class	Rules and Procedures	How to use Google Classroom and Email	Perspectives	Complete assignements				
11	Assignment:	Procedures, Syllabus, Teacher Intro Complete Parent/Student Syllabus Google Form	Comeplete Warmups and Classroom I	Complete Google Classroom Practice Assignments and Email Lesson on Skies	Complete Map Activity					
12	Class	Math:	Math:	Math:	Math:	Math:				
13	Lesson/Topic:	Teachers Introduction	IceBreaker Activity	Zoom Expectations	Syllabus	Syllabus				
14	Assignment:	Teachers Introduction	NA	NA	NA	Forum				
15	Class:	Science:	Science:	Science:	Science:	Science:				
16	Lesson/Topic:	Teacher introductions Google Classroom sign ups Zoom Norms & Expectations	Teachers (All about me Slides) Classroom norms and routines Syllabus / Grading Expectations	Student Ice Breakers and introductions (Day 1) Goal Setting Assignment - Explain	Student Ice Breakers and introductions (Day 2)	Work on assignments due on Monday 8/17				

Meet and Greets

- Advisory teachers communicated to introduce themselves
- Let's get to know you and your family!
- Took place Wednesday, August 5th through Friday, August 7th



Distance Learning Expectations







GoGuardian









- Review your schedule the night before
- Prepare your learning space at home (avoid distractions)
- Gather your materials (ie. chromebooks, charger, notebook and pencil, etc)
- When online:
 - UNIFORM on polo top
 - Turn your camera ON
 - Display your FIRST name <u>only</u>
 - Participate
 - Stay on for full sessions
 - Be SAFE, RESPECTFUL and RESPONSIBLE of your learning time

MIT ~ Zoom Like a Champ

A Jaguar Scholar is ready to learn when:

Action 1: Zoom Norms

Zoom Norms — U Your camera is on; for attendance credit Only your first name is displayed You remain muted until your turn to speak Use Chat to post academic questions and comments ONLY

Action 2: Expectations

Your learning space is free of distractions
You are dressed appropriately
You are only accessing academic sites on your computer (teacher can see all apps/sites open)

You have access to email and password



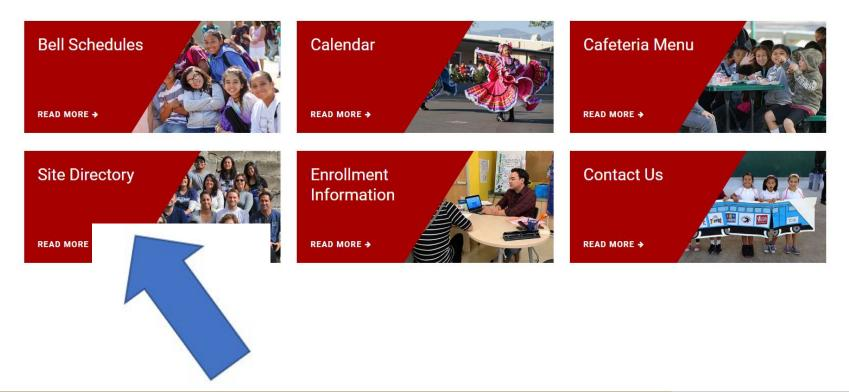


- School starts at 8am daily
- Attendance will be taken everyday, every period
- Student schedules vary in the afternoon
- Show up to be counted PRESENT!

Your education matters- don't be absent

Contacting Teachers

https://mit.myvaughncharter.com/



Contacting Teachers

mit.myvaughncharter.com



Ms. Sara Santa Cruz

Titles: Teacher

Locations: MIT

Departments: English, History

Distance Learning Grading Policy

- A letter grade will be issued to students at the end of each term.
 - Each term will be approximately 6 weeks, and each semester will be made up of 3 terms
 - "Trimesters"





Parent/Family Engagement

• Each family is encouraged to participate in <u>30</u> <u>hours</u> of participation in their student's education

During Distance Learning, we are encouraging families to attend Zoom Parent Forums and communicate with teachers via phone or email on a regular basis.

Vaughn's Meal Service

ALL STUDENT ARE EXPECTED TO GET A MEAL BUNDLE WEEKLY

Service Locations:

- Vaughn will have two distribution centers located at Mainland and G3
- Service Dates and Times:

Monday's 11 am - 1 pm & 3 pm- 5 pm. *Student doesn't have to be present for pick-up

Eligible Students:

All students enrolled in Vaughn Next Century Learning Center and participating in distance learning models are eligible to receive meals at no cost to the families.

• <u>Walk-up & drive-thru meal service</u>:

Five days worth of meals will be distributed at one time.

** only Vaughn students are eligible for meals**

Vaughn Back to School Meals

Free Meals for all Vaughn Students





Mainland

5-Day Meal Distribution Monday's ONLY 11 a.m. - 1 p.m. or 3-5 p.m.

KEEP FOOD SAFE

Cold Foods: Refrigerate as soon as possible, or within 2 HOURS.

Frozen Foods: Store in freezer immediately.

Cooking Instructions: Remove packaging. Microwave or heat in oven until piping hot (165°F). Use caution when handling hot food. Wash fresh produce before consuming.

Please discard any leftovers within 5 days or use by expiration date.

UPDATE: Meals are only for students enrolled at Vaughn Next Century Learning Center. All Vaughn students eat for free.





- You will see TT tutors supporting your teachers in your elective classes
- TT will provide a **FUN FRIDAY** online ZOOM session
 - Show your JAGUAR school spirit
 - Connect with your friends!
 - Time: 3:00pm-4:30pm
 - FUN enrichment activity



				0	FFICE USE ON	ILY		
thio		SSID #:		DATE R	CV'D:	STA	RT DATE:	
		WAIT LIST		_ GROUP:	INF	о сомрі	ETE DAT	A ENTERED
2020-	21 PROGRA	MENF	ROL	LME	NT APP	LIC	ATION	١
Student's LEGAL Name: Last Name		First Name			*	Middle N	ame	
Grade (2020-21 School Year) * Age	Gender	pinary Prefer	Not to Speci	fy Date	h *	Student I (Require		
School	* District/Charter		* Has	student atte o Yes If	nded a Think Together yes, where?	Program be	fore?	
Teacher's Name: Elementary or Middle School English		Middle School Math			School Counselor (If applicable)			
Student's Primary Residence Address			*	City		*	State *	zip (USA) i
Parent/Legal Guardian's Mailing Addre	55			City			State	Zip (USA)
Parent/Legal Guardian #1: Last Name	*	First Name			*	Relations	hip	×
You can also contact me via text	Home Phone (USA) Pho	one numb	Work Phon Check if Prin	e nary (USA) Phone nur	Cell Phon Check if P	e Primary (USA)	Phone nu*
* No Yes								



Contact Info For Support

Jessica Avina Site Coordinator

Site Cell Phone 213-628-6538

vaughnmitms@thinktogether.org

Think Together Enrollment Slides



English Enrollment Form

How to Guide; English

Spanish Enrollment Form

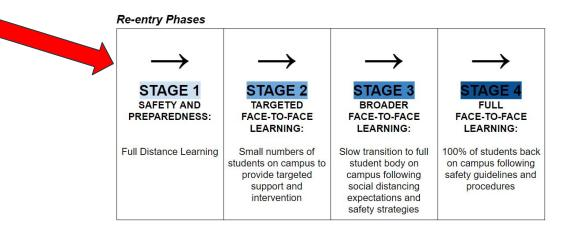
How to Guide; Spanish

VAUGHN'S RETURN PHASES

MIT's Re-entry Phases/ Instructional Models: Vaughn's re-entry committee has selected a

combination of the models below based on our school-community needs.

Distance Learning: <u>August</u>	Distance learning occurs when the learner and instructor, or source of information, are separated by time and distance and therefore cannot meet in a traditional physical classroom setting.	
Hybrid Learning:	Learning occurs both in the advisory classroom (or other physical space) and/or via distance learning.	
Face to Face:	The content teacher and the student meet physically in a set place for a set time for either one-on-one learning or, most commonly, in group classroom lessons with social distancing and health and safety measures in place.	



We wish you all a great academic year!



NOTE: This presentation will be sent to your student email Monday