About Our District

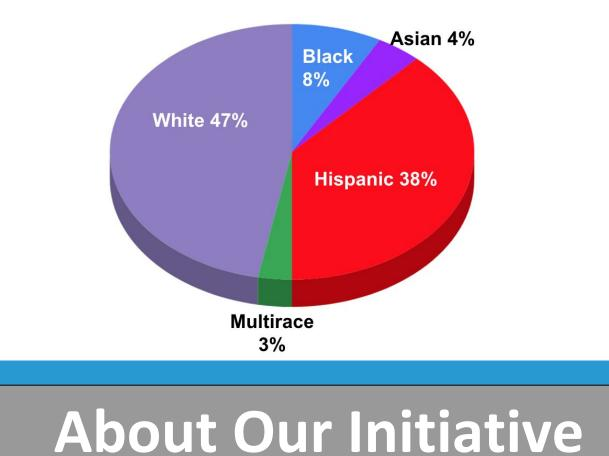


Morris School District, Morristown NJ Each Student Will Ascend

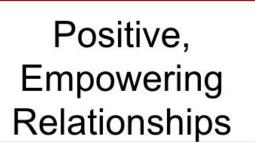
The Morris School District is the only school district in NJ to have been created by a court order, which mandated the merging of Morristown and township schools to promote racial integration (Jenkins Decision, 1971).

MSD by the Numbers

- □ 5200 students in 10 schools, PreK-12
- □ 18.6% Limited English Proficiency (LEP)
- □ 34% Economically Disadvantaged



EQUAL ACCESS to:





A Responsive System

Impactful Student Growth

Demographic Served: What the Data Revealed About Equity & Inclusion

In 2014-15, disaggregated data showed wide disparities in middle school student performance on the NJ English Language Arts standardized assessment for particular subgroups (BOTTOM LEFT CHART). African-American, Hispanic, and economically disadvantaged students as well as students with IEPs performed significantly lower than their white or non-economically disadvantaged peers.

Furthermore, student conduct management data also showed disproportionate behavioral referrals, detentions and suspensions for these same subgroups—a reflection of a punitive climate instead of a healthy learning climate anchored in positive, empowering relationships.

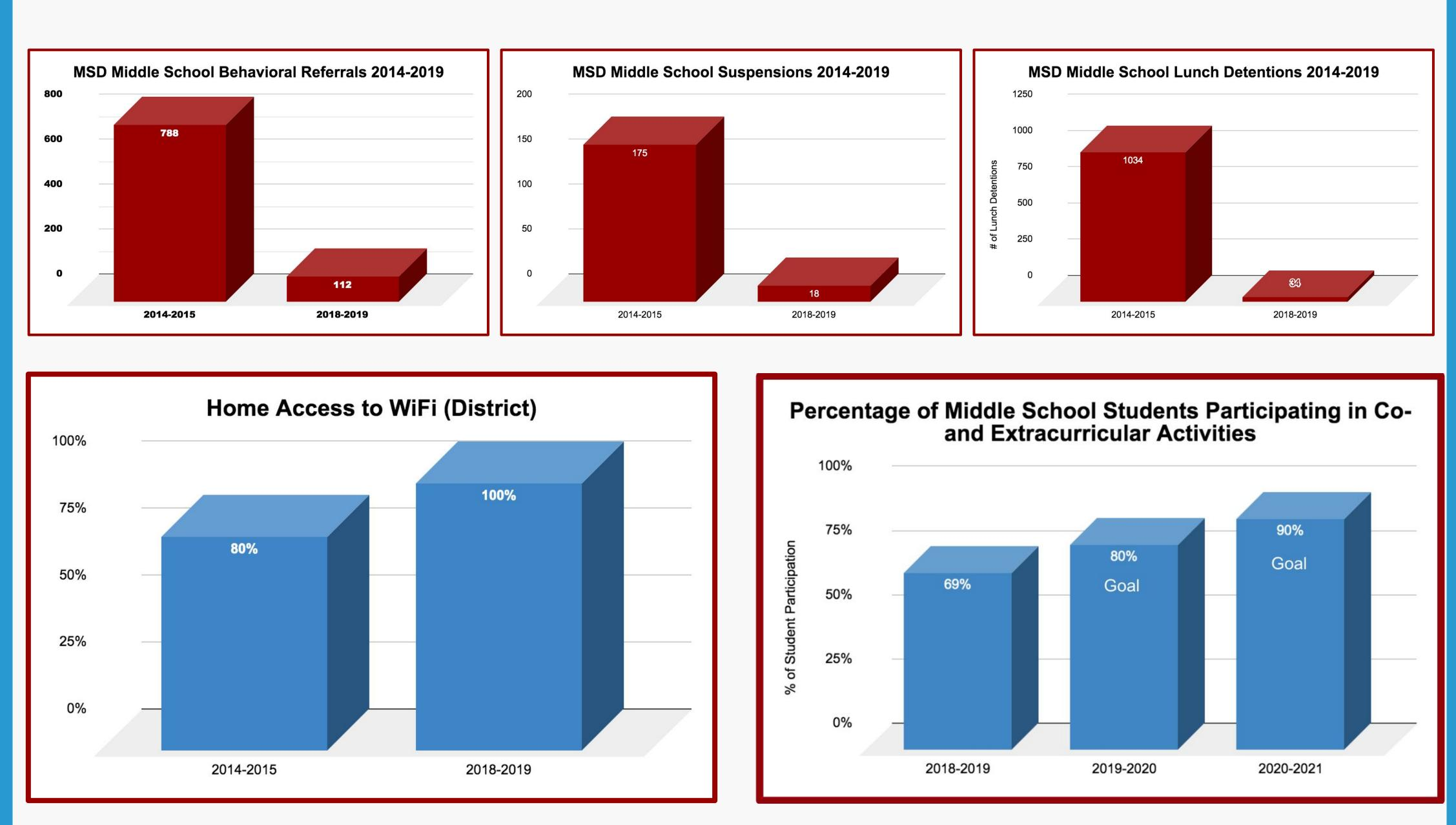


The Architecture of a Coherent Vision for Learning: Equity & Inclusion as a Cornerstone of **Impactful Student Growth in Grades 6-8**

The Need: **Conducting a Root-Cause Analysis of Our Achievement Gaps**

What do we see when we look at both our challenges and our solutions through an equity and inclusion lens?

Outcomes



Percentage o Experi	8th Grade English Language Arts Honors Enrollment										
Student Subgroups	2015-16	2016-17	2017-18	2018-19	4-Year Increase	Student Subgroups	2015-16	2016-17	2017-18	2018-19	4-Year Increase
All Students	49%	62%	76%	80%	+31	•					
Econ Disadvantaged	18%	27%	51%	62%	+44	Asian	63%	89%	79%	88%	+25
Non-Econ Disadvantaged	59%	77%	83%	87%	+28	Black/African					
Black/African-American	30%	49%	65%	65%	+35	American	23%	35%	41%	50%	+27
Hispanic	17%	36%	55%	68%	+51	Hienenie	100/	200/	220/	200/	142
White	66%	78%	87%	91%	+25	Hispanic	19%	20%	22%	32%	+13
IEP	16%	17%	39%	45%	+29	White	57%	63%	62%	76%	+19

* NJ All-Student Average for 2018-19 = 62.8%







The Design Process: Our Multi-Strategy Approach

The Climate Gap

- Reimagined and redesigned Code of Conduct Implemented new PBIS program Sustained PD on Culturally Responsive Practices, Trauma Impact on Students, S.E.L. and **Restorative Relationships**
 - "Operationalized Relationships" by investing in mentoring, social capital, and student
 - participation in co- and extracurriculars
- Surveyed all 6th-12th grade students on
- diversity, equity, and inclusion issues
- Partnered with all stakeholders to re-envision
- the middle school's mission, vision, and values

Elevated ELA Instruction

- Doubled the number of instructional minutes for English Language Arts (ELA)
- Established a school-wide homework policy
 - focused on specific reading and writing
- standards across disciplines
- New ELA standards-based curriculum coupled
 - with sustained, targeted PD
- Redesigned K-12 bilingual program
- Implemented new ELA standards-aligned
 - benchmark assessments

Choosing the Right "Blend"

- Crafted district blended learning instructional model and provided PD
- Expanded 1:1 Laptop Initiative to grades 6-8
- Implemented a digital Learning Management System
- Provided universal WiFi for all students
- Implemented adaptive diagnostic and provided "data in service of learning" PD
- Created interoperability of digital platforms to leverage the power of our systems and teams

Contact Information

Mr. Mackey Pendergrast **Superintendent of Schools**

Mr. Joseph Uglialoro Principal, Frelinghuysen Middle School

> 31 Hazel Street Morristown, NJ 07960 973-292-2300 ext. 2010 morrisschooldistrict.org @MSDK12

> > digitalpromise.org