BRIDGEWATER-RARITAN REGIONAL SCHOOL DISTRICT

2019-2020 School Budget Public Hearing

Dr. Russell Lazovick, Superintendent Mr. Peter F. Starrs, Business Administrator

> Presented: April 30, 2019 Board of Education Meeting




District At-A-Glance (October 15)

| | | | | | | | | | | | | | momut |
|----------------|------|-----|------|-------|-----|------|-----|-----|------|------|------|-------|----------|
| | Adam | BG | Crim | Hamil | JFK | Mill | VH | IKE | Hill | MS | HS | Other | TOTAL |
| | | | | | | | | | | | | | |
| Enrollment | 517 | 289 | 409 | 516 | 436 | 426 | 375 | 759 | 588 | 1362 | 2826 | | 8503 |
| | | | | | | | | | | | | | |
| # of | | | | | | | | | | | | | |
| Employees | 93 | 60 | 78 | 59 | 68 | 91 | 61 | 102 | 89 | 176 | 333 | 113 | 1210 |
| | | | | | | | | | | | | | |
| Square footage | | | | | | | | | | | | | |
| (thousands) | 61 | 47 | 52 | 52 | 50 | 63 | 50 | 112 | 101 | 240 | 346 | 59 | 1233 |
| # of Students | | | | | | | | | | | | | |
| Transported | | | | | | | | | | | | | 8645 |
| District | | | | | | | | | | | | | |
| Budget | | | | | | | | | | | | | \$157.3M |

District Enrollment

| <u>School</u> | <u>Actual Enrollment</u> (10/15/2017) | Actual Enrollment (10/15/2018) | <u>Difference</u> |
|-----------------|--|-----------------------------------|-------------------|
| Adamsville | 569 | 517 | -52 |
| Bradley Gardens | 294 | 289 | -5 |
| Crim | 384 | 409 | +25 |
| Hamilton | 505 | 516 | +11 |
| John F. Kennedy | 396 | 436 | +40 |
| Milltown | 429 | 426 | -3 |
| Van Holten | 419 | 375 | -44 |
| K-4 Subtotal | 2996 | 2968 T | reats Tas +14 |
| Hillside | 574 | 588 S | Tas +14 |
| Eisenhower | 771 | 759 | FT -12 |
| 5-6 Subtotal | 1345 | 1347 | +2 |
| Middle School | 1345 | 1362 | +17 |
| High School | 2854 | 2826 | -28 |
| 7-12 Subtotal | 4199 | 4188 | -11 |
| TOTALS | 8540 | 8503 | -37 |

Budget Development





Transportation

April 30, 2019

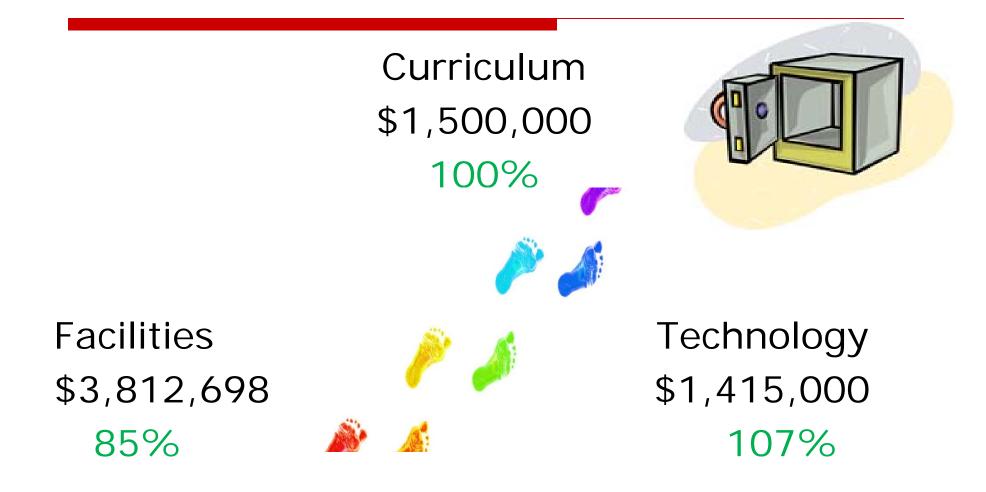
Exceeding Tax Levy Cap

ADJUSTMENT WAIVERS

- Enrollment
- Responsibility Shifted From/To Another entity
- Deferred Pension Contributions
- Increase in Health Care Cost (\$646K)

BANKED CAP - None

Permanent Allocations




Permanent Allocations

- □ Curriculum (increased \$493K)
 - Mathematics K-12
 - Career Technical 7-12
 - World Language K-12
- Technology
 - Add'l \$100K for one-to-one
- □ Facilities (increased \$13K)
 - Eisenhower roof replacement
 - BRMS track replacement
 - Security improvements

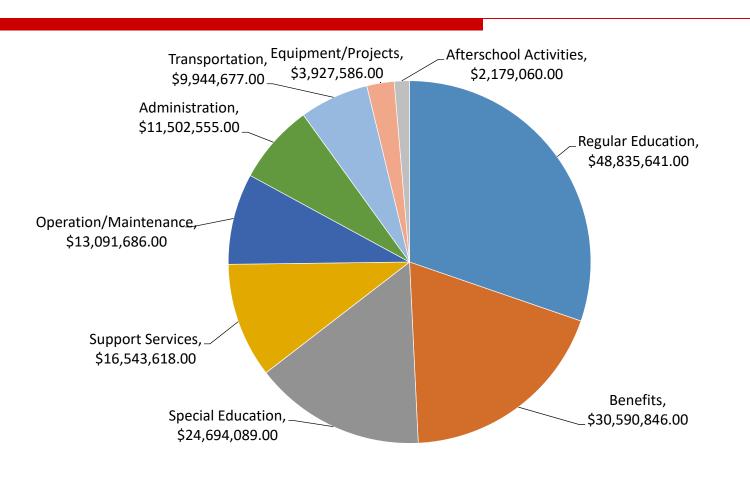
Budget Drivers







Expenditures



Revenues

| | <u>18-19 Budget</u> | <u> 19-20 Budget</u> | <u>%</u> Difference |
|--|---------------------|----------------------|------------------------|
| Tax Levy | \$140,482,449 | \$143,938,489 | 2.46% |
| State Aid | \$10,125,983 | \$10,566,269 | 4.35% |
| Other (fund balance, investment income, facility rentals, etc.) | \$6,741,000 | \$6,805,000 | 0.95% |
| Total | \$157,349,432 | \$161,309,758 | 2.51% |
| | | | |

Tax Rate Calculation - 2019

Bridgewater

| Average Assessment | \$444,187 |
|---|------------------------|
| School Tax Rate (increase of 1.61%) | 1.397220 |
| School Taxes | \$6,206.27 |
| Increase per \$100K of assessment | \$ 24.48 |
| Raritan | |
| Average Assessment | \$320,651 |
| School Tax Rate (increase of 2.94%) | 1.382136 |
| School Taxes Increase per \$100K of assessment | \$4,431.83 \$ 41.83 |

