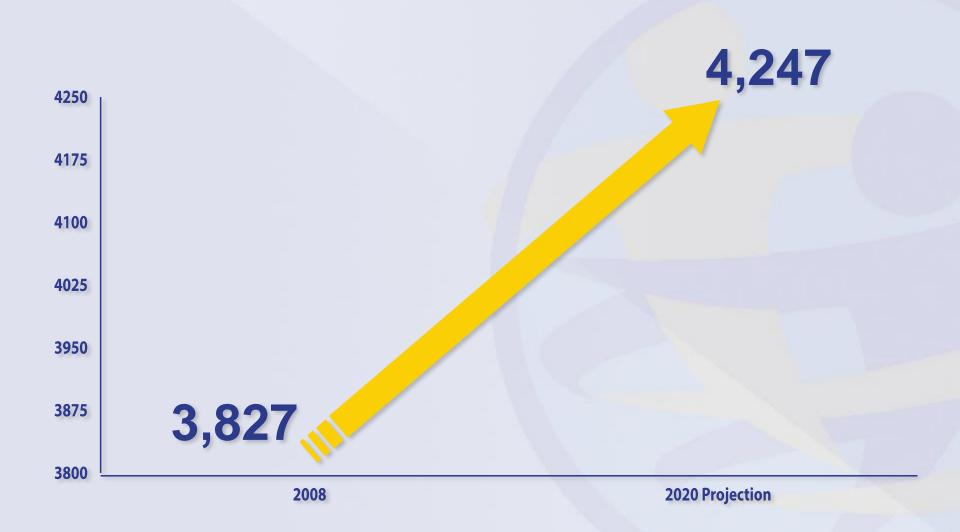
2019-2020 District Budget

Victor Central School K-12 Enrollment



Victor Central Schools Budget History Overview



Total 2019-2020 Proposed Budget is \$73,509,724

Where are the Increases?

Administrative 273,099

Program 1,845,361

Capital 2,391,264

\$4,509,724

6.51%

Staff Increases

Instructional

- ~ 1.5 FTE Special Education Teacher (VPS)
- ~ .5 FTE Academic Intervention Services Teacher (VIS)
- ~ .4 FTE Teacher (VSHS)
- ~ .4 FTE APE Teacher
- ~ 1.0 FTE Assistant Director of Special Education
- ~ 1.0 FTE Assistant Principal (VIS)

Non-Instructional

- ~ .2 FTE Aide (Library) (VECS)
- ~ .2 FTE Aide (Nurse's Office) (VECS)
- ~ 1.0 FTE Special Education Teacher Aide (VPS)
- ~ 1.0 FTE Special Education Teacher Aide (VSHS)
- ~ 1.0 FTE Special Education Teacher Aide (VECS)

New York's 2% Property Tax Cap Isn't Really 2%

- It's a complex formula enacted in 2011
- Each District is different as it accounts for:
 - A District's PILOT agreements
 - A District's growth factor
 - A District's capital expenditures
- VCS 2019-20 Tax Levy Cap is 4.88%

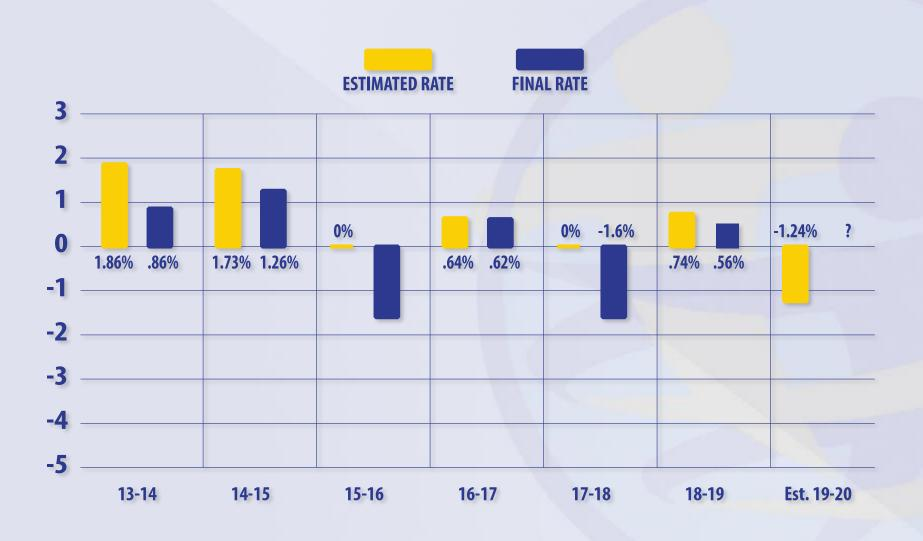
2019-2020 True Value Tax Rate Comparisons

(Source: Four County and Monroe County SBA)



Bloomfield, Brighton, Canandaigua, East Irondequoit, Fairport, Honeoye Falls-Lima, Manchester-Shortsville, Palmyra-Macedon, Penfield, Pittsford, Victor, Webster, and West Irondequoit

Victor Central School True Tax Rate History



Victor Central School True Tax Rate History



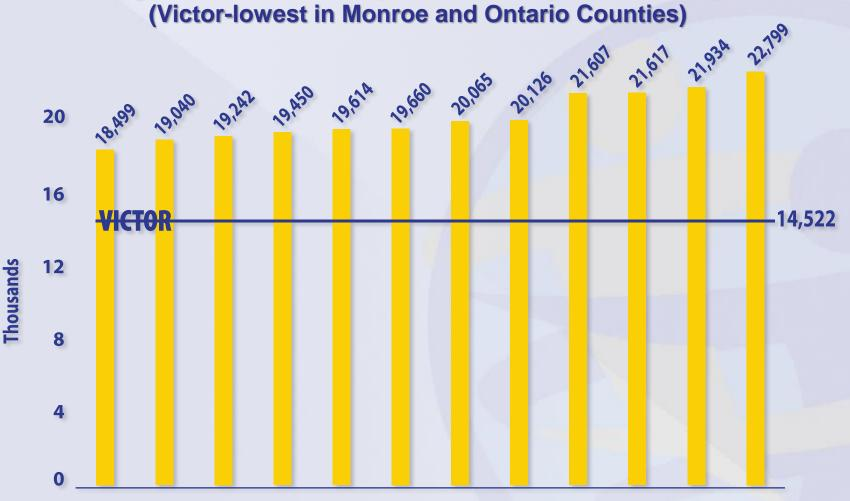
Per Pupil Expenditures

According to New York State Education Department.

- Victor CSD has one of the lowest per pupil expense in NYS.
- The NYS average per pupil expense is \$25,664.

Victor CSD per pupil expense is \$14,522

NYS Actual in 2016-2017 Adjusted Expense per Pupil



Bloomfield, Brighton, Canandaigua, East Irondequoit, Fairport, Honeoye Falls-Lima, Manchester-Shortsville, Palmyra-Macedon, Penfield, Pittsford, Victor, Webster, and West Irondequoit

hank You

