

School Report Card 2017 - 2018

For more detailed information, please visit http://msrc.mdek12.org.

Richland Upper Elementary Rankin County School District

Grade

175 Wilson Drive Richland, MS 39218 **Toby Price** toby.price@rcsd.ms

GROWTH LOWEST 25%

SCHOOL ACCOUNTABILITY GRADE COMPONENTS

Mississippi's accountability system assigns "A" through "F" letter grades for schools and districts. Grades are based on student achievement, student growth, student participation in testing, and other academic measures.

Math

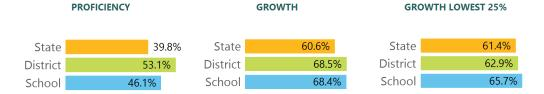
Measurements of student performance on the statewide math assessment.

PROFICIENCY 62.9% State 55.6% State 43.29 State 59.7% District 58.2% District District School 62.8% School 50.8% School 76.7%

GROWTH

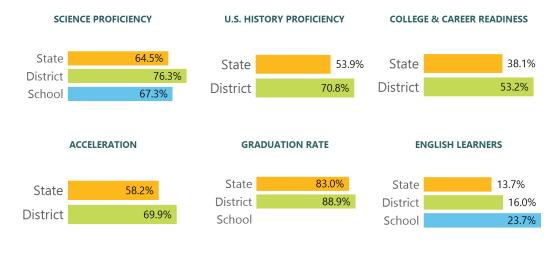
English

Measurements of student performance on the statewide English language arts (ELA) assessment.



Other Measures

Other measurements of student performance that factor into the accountability grade.



TEACHER DATA

36.7

Teachers





Experienced Teachers



Provisional Teachers



2017-2018

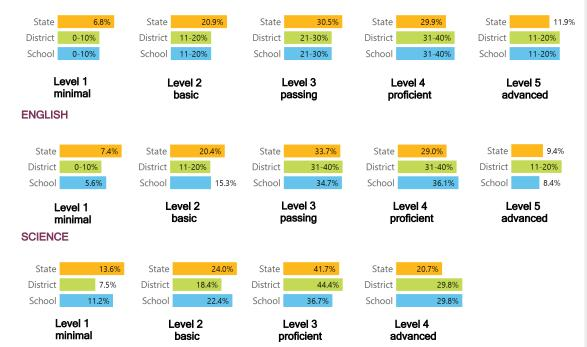
Richland Upper Elementary Rankin County School District

DETAILED ASSESSMENT AND OTHER DATA

Student Performance

The following information shows each level of student performance on statewide assessments.

MATH



Assessment Participation







Discipline







<10

INCIDENTS OF VIOLENCE

To access User Guide and see more detailed information, please visit http://msrc.mdek12.org. Last Updated: 09/20/2018.



OTHER DATA



17.9%

Chronic Absenteeism



Per-pupil expenditure data will be available in early 2019.

Per-Pupil Expenditure