

School Report Card 2017 - 2018

For more detailed information, please visit http://msrc.mdek12.org.



Grade

B

123 Beverly Drive Florence, MS 39073 Jessica Hodges jhodges@rcsd.ms

Identified for

Additional Targeted Support & Improvement

GROWTH LOWEST 25%

SCHOOL ACCOUNTABILITY GRADE COMPONENTS

PROFICIENCY

Mississippi's accountability system assigns "A" through "F" letter grades for schools and districts. Grades are based on student achievement, student growth, student participation in testing, and other academic measures.

Math

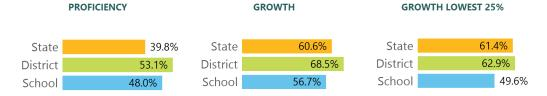
Measurements of student performance on the statewide math assessment.

State	43.2%	State	62.9%	State	55.6%
District	58.2%	District	75.0	% District	59.7%
School	67.6%	School	79	.8% School	54.3%

GROWTH

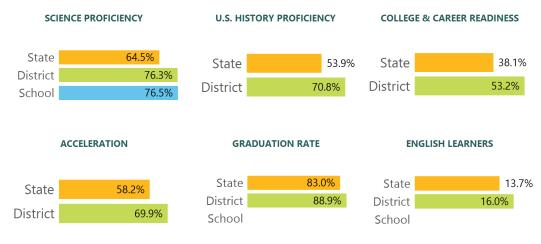
English

Measurements of student performance on the statewide English language arts (ELA) assessment.



Other Measures

Other measurements of student performance that factor into the accountability grade.



TEACHER DATA

45.9

Teachers





Experienced Teachers



Provisional Teachers



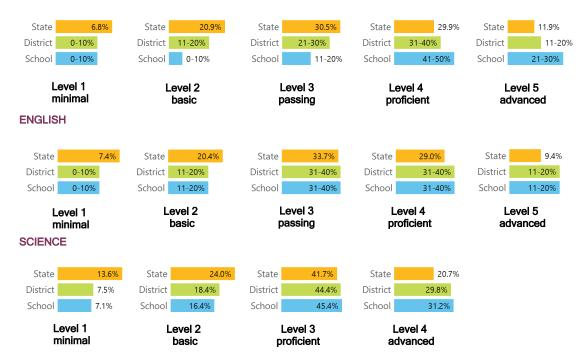
Florence Middle School Rankin County School District

DETAILED ASSESSMENT AND OTHER DATA

Student Performance

The following information shows each level of student performance on statewide assessments.

MATH



Assessment Participation







Discipline







<10

INCIDENTS OF VIOLENCE

To access User Guide and see more detailed information, please visit http://msrc.mdek12.org. Last Updated: 09/20/2018.



OTHER DATA



17.8%

Chronic Absenteeism



Per-pupil expenditure data will be available in early 2019.

Per-Pupil Expenditure