

Bond Quarterly Status Report

Bond Accountability Committee

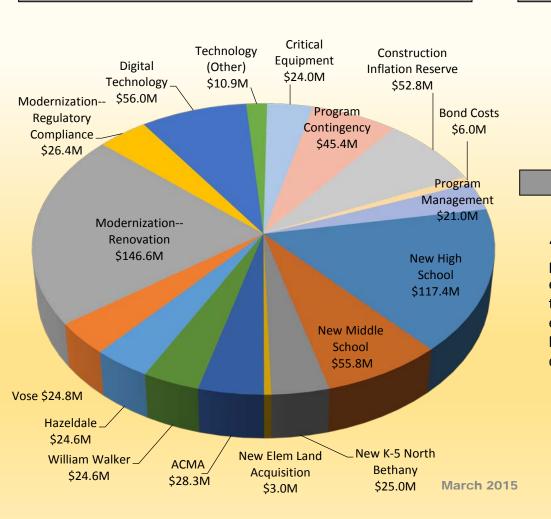
Through March 2015



2014 Bond Program

March 2015 Report

Program Budget Breakdown



Balanced Scorecard Program Status

Perspective	Last Meeting	Current
Overall	Green	Green
Budget	Green	Green
Schedule	Green	Green
Equity		Red

Facilities Development Vision

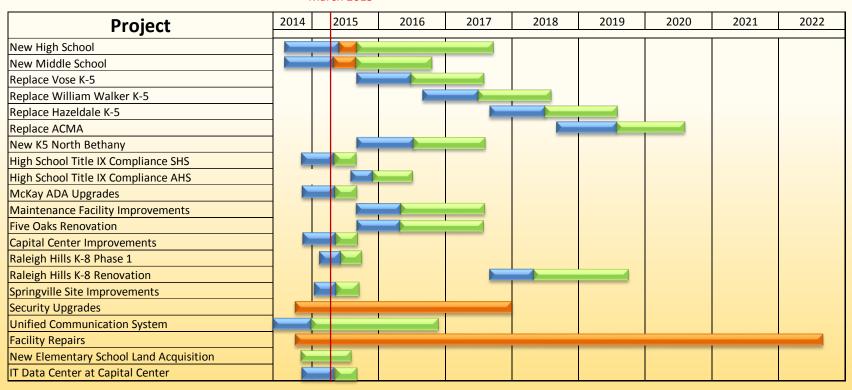
"We will implement BSD's largest ever capital construction program and deliver educational environments that enhance student achievement. With program management tools and processes, our teams will collaborate with educators and the community, to complete facilities within budget and on time, achieving transparency in program delivery, using public resources wisely."

-- Facilities Development Staff



2014 Bond Construction Program Schedule

March 2015



Legend Design Construction Design and Construction Overlapping

March 2015



SCHOOL DISTRICT



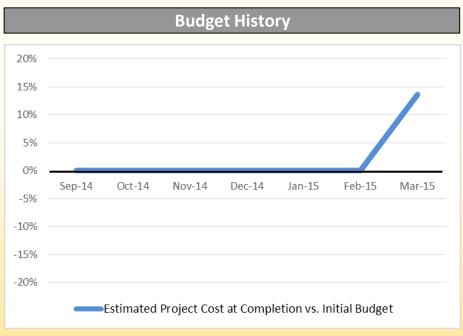
Project Description

The new comprehensive high school will serve 2,200 students providing complete academic curriculum while supporting a full complement of OSAA sanctioned high school athletic programs.

CM/GC: Hoffman Construction Design Lead: Boora Architects

New High School

at South Cooper Mountain




The initial budget of \$129.8 M includes 1) inflation, 2) the project's share of Bond program contingency, and 3) the state-required solar PV system which was a separate line-item in the Bond. Based on the February Schematic Design (SD) cost estimate, there is a pending budget adjustment to \$146 M which includes a \$10 M project contingency.



New High School

at South Cooper Mountain



Status Comments

- Design Development continuing.
- Land Use Application deemed complete by the City of Beaverton. Supplemental information requested.
- Planning Commission Hearing scheduled for 05/27, 6:30pm
- Completeness review letter received from Army Corps of Engineers, Dept. of State Lands Archaeological study required.
- Abatement completed on existing structures in preparation for demolition.
- Life Cycle Cost Analysis & Solar discussion scheduled for 04/01.
- Tour of Sherwood HS 04/03 to tour robotics lab & wood shop.
- Project information: at https://www.beaverton.k12.or.us/district/bond-measure-information



Current Project Phase: Design Development

Construction Start: July 2015 Construction Duration: 22 Months

Completion: August 2017



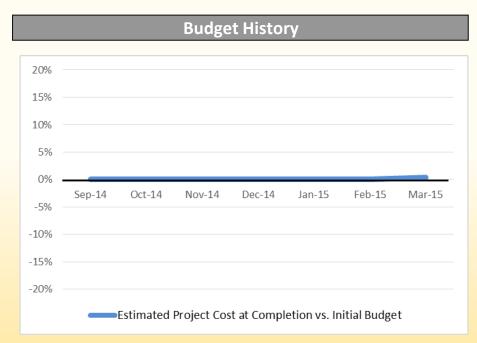


Project Description

The new middle school will serve 1,100 students and will be designed as a swing school, housing Vose, William Walker, and Hazeldale elementary students (grades K-5) successively for three years and the Arts & Communication Magnet Academy (grades 6-12) for one year before becoming BSD's 9th middle school in the fall of 2020.

New Middle School

at Timberland



The initial budget of \$58.9 M includes 1) inflation, 2) a portion of the project's share of Bond program contingency, and 3) a future adjustment for state-required solar which was a separate lineitem in the Bond.

Design Lead: Mahlum Architects CM/GC: Skanska




New Middle School

at Timberland


Schedule

March 2015



Status Comments

- City Planning Commission approved land use application 04/01.
- 100% Design Development Review to be held 04/03.
- Site Development package, including 1200 C, submitted to the City and Clean Water Services on 03/18 for permitting.
- 50% DD Core and Shell and 100% Foundation & Steel Review held 03/17.
- Three building envelope consultant proposals being evaluated.
- Project information: https://www.beaverton.k12.or.us/district/bond-measure-information
- Groundbreaking ceremony scheduled for 05/19.



Current Project Phase: Design Development

Construction Start: May 2015
Construction Duration: 15 months

Completion: August 2016



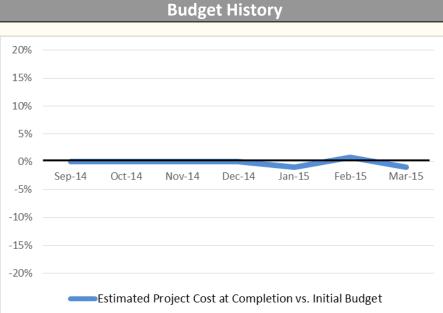
Capital Center

Improvements



Project Description

The project includes new and upgraded HVAC systems, seismic upgrades, and roofing on the east portion of the building. Interior renovations include a new central IT Data Center for the District, new space for the School of Science and Technology program to be relocated from Merlo HS, expanded space for the Community Transition Program, and various repairs throughout the building.



The initial budget of \$11.3 M includes 1) inflation, 2) the IT Data Center Bond line item, 3) Capital Center items from Facility Repairs Bond line-item, and 4) SB1149 energy reimbursements.

Design Lead: Soderstrom Architects



Capital Center

Improvements

Schedule


Current Project Phase: Construction Documents

Construction Start: June 2015 Construction Duration: 3 months

Completion: August 2015

Current

Initial



Status Comments

- Stakeholder design meetings continue.
- Expecting the DD cost estimate week of 3/30.
- Asbestos survey complete 03/27.
- Commissioning Agent proposals under review.
- Submit for building permits the first week of May.
- City of Hillsboro review is expected to take 3-4 weeks.
- Planning to go out to bid for construction work mid-May.





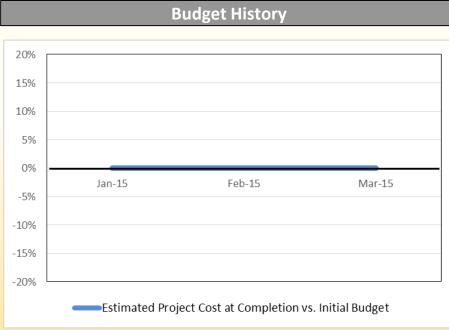
Westview High School

Roof Replacement Facility Repairs



Project Description

This project involves the replacement of the Westview High School roof including fall protection and roof ladders as required by code.



The initial budget is \$2.0 M.

Design Lead: BBL Architects



Westview High School

Roof Replacement Facility Repairs

Schedule

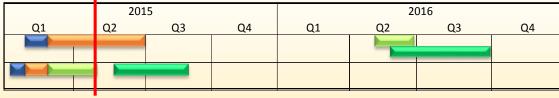
March 2015

Current Project Phase I: Design Development

Construction Start: June 2016 Construction Duration: 3 months

Completion: August 2016

Current



Status Comments

- Roof moisture study in process with completion by 5/01/2015.
- Architectural Services and Roofing Consultant contracts in solicitation.
- Design complete 09/2015.
- Construction scheduled for summer 2016.
- Schedule modified to avoid closing both Westview High School's and Health and Science School's summer programs. (Health and Science is housed at the Capital Center which is undergoing renovation this summer. Their programs are being held at WHS.)





Conestoga Middle School

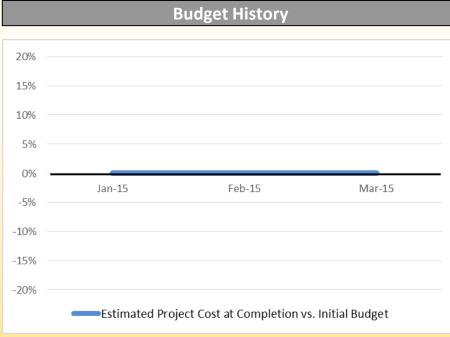
Roof Replacement Facility Repairs



Project Description

This project includes roof replacement, heating and air-conditioning (HVAC) controls upgrade, and one rooftop HVAC replacement.

Design Lead: BBL Architects



The initial budget of \$2.3 M includes Facility Repairs Bond line-items for roof and HVAC controls plus SB1149 energy reimbursements.



Conestoga Middle School

Roof Replacement Facility Repairs

Schedule


Current Project Phase: Design Development

Construction Start: June 2015 Construction Duration: 3 months

Completion: August 2015


Current

Initial



Status Comments

- Roof Replacement 100% DD Review 04/02.
- Moisture study field work completed with the exception of a core for density.
- HVAC controls engineering firm selected.





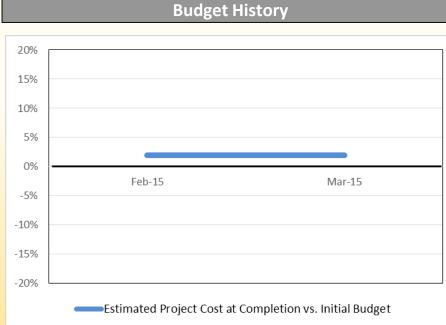
Stadium Turf Replacement Facility Repairs



Project Description

This project includes replacement of synthetic stadium turf field which has reached the end of its useful life, and will also address significant drainage issues.

Design Lead: Atlas Landscape Architects



The initial budget of \$1 M consists of Facility Repairs Bond line-items for the stadium turf plus estimated contribution from THPRD.



Stadium Turf Replacement Facility Repairs

Schedule

Current Project Phase: Construction Documents


Construction Start: June 2015 Construction Duration: 3 months

Completion: August 2015

Current



Initial



Status Comments

- Two contracts for this work will be issued: earthwork and turf supply/installation.
- RFP for earthwork contractor issued 03/20, proposals due 04/14.
- Negotiating cooperative contract agreement with Field Turf.
- Completed investigation of existing perimeter drainage to determine needed modifications.



March 2015 15



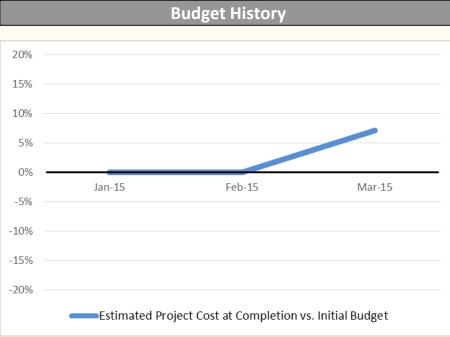
Title IX Compliance & Facility Repairs



Project Description

This project modifies and expands existing team/equipment rooms, trainer rooms, and locker areas to achieve Title IX compliance for sports programs and physical education programs. This includes construction of concessions stand/press box for the softball field—also a Title IX issue. Additionally the project provides repairs and safety improvements in the school auditorium.

Design Lead: BLRB Architects Constructor: TBD



The initial budget of \$3.98 M consists of 1) Title IX and Facility Repairs Bond line-items for SHS, and 2) additional Bond program contingency to address additional identified Title IX issues. Based on February SD cost estimate, \$285,000 was added from program contingency and inflation.




Title IX Compliance & Facility Repairs

Schedule

Current Project Phase: Construction Documents

Construction Start: June 2015 Construction Duration: 3 months

Completion: August 2015



Status Comments

- DD complete and cost estimate under review.
- Asbestos survey completed on 03/27.
- Commissioning Agent proposals under review.





McKay Elementary

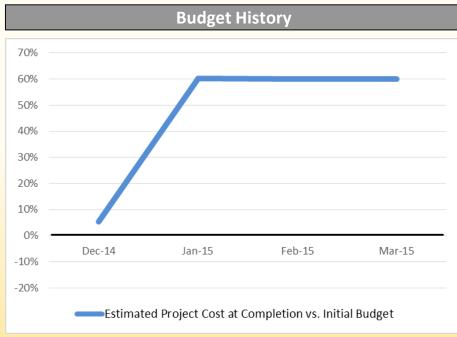
ADA Upgrades



Project Description

This project will bring McKay into ADA compliance and includes the addition of an elevator, ramps, hallways, and classroom adjustments in the lower level of the building.

Design Lead: BBL Architects



The initial budget is \$400,000.



McKay Elementary

ADA Upgrades

Schedule

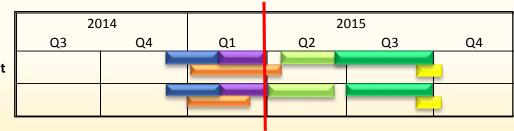
Current Project Phase: Design Development

Construction Start: June 2015 Construction Duration: 3 months

Completion: August 2015

Current

Initial



March 2015

Status Comments

- Pre-Bid walk held during Spring Break.
- Construction, special inspection, and geotechnical services are all under solicitation.
- Meeting on 4/01 with school staff to provide details on the final design.





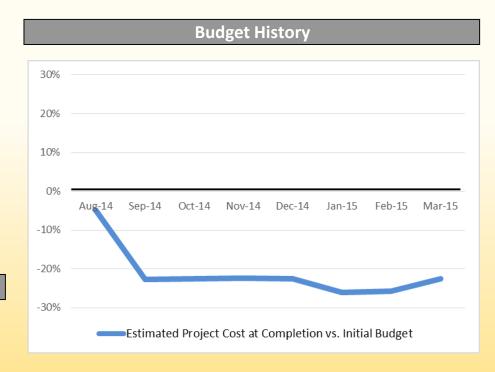
Unified Communication System

Voice over Internet Protocol Phone System



Project Description

This project will provide all individual building communication system hardware, desk sets, licenses, unified communication system software, 911 system, and advance notification system (push text, Facebook & Twitter). Additionally, central servers housing and managing the telecommunications system will be replaced.



The initial budget is \$7.2 M.

Designer/Contractor: InFlow Communications



Unified Communication System

Voice over Internet Protocol Phone System

Schedule

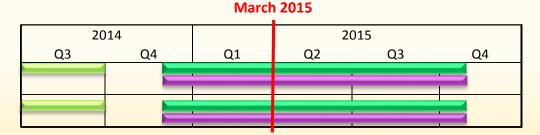
Current Project Phase: Construction/Activation

Installation Start: December 2014 Installation Duration: 11 months

Completion: October 2015

Current

Initial



Status Comments

- Contractor rolled-out new phones at Administration building during Spring Break.
- Greenway Elementary, Conestoga Middle School, and Aloha High School installation will occur in early to mid April.
- Project information: https://bsd.beaverton.k12.or.us/IT/Pages/Unified-Communications.aspx





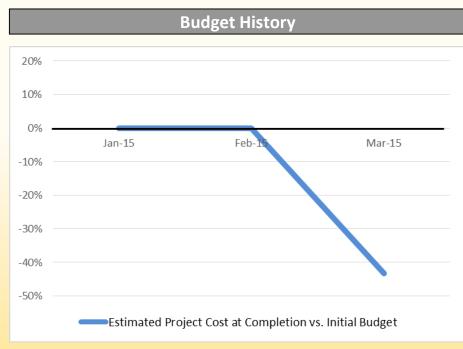
Springville K-8

Upgrades



Project Description

This project includes building a new covered play area, enhancing the courtyard, adding fencing, improving rainwater drainage, adding canopies, and a new asphalt or wood chip track.



The initial budget is \$2M.

Design Lead: Soderstrom Architects



Springville K-8

Upgrades

Schedule


Current Project Phase: Construction Documents

Construction Start: June 2015 Construction Duration: 3 months

Completion: August 2015

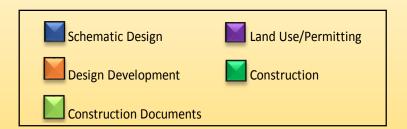
Current

Initial



Status Comments

- Revisions to the 90% CD drawings to be submitted 4/14.
- Specifications are 90% complete.
- Project to be submitted for bid 4/17.
- Project estimate will be provided by 4/17.





Jacob Wismer/Sexton Mountain

Fire Alarm Systems



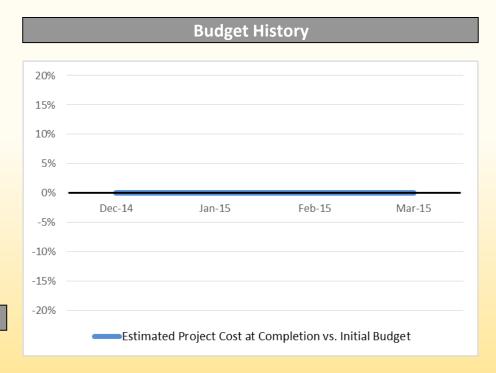




Project Description

Jacob Wismer's project includes repair to the system and replacement of the panel and detection devices.

Sexton Mountain's project includes a complete replacement of the system, bringing it up to current code requirements.



The initial budget is \$231,000.

Design Lead: Glumac



Jacob Wismer/Sexton Mountain

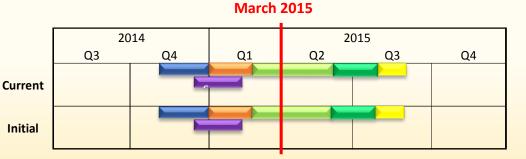
Fire Alarm Systems

Schedule

Current Project Phase: Construction Documents

Construction Start: June 2015 Construction Duration: 2 months

Completion: July 2015



Status Comments

• Construction contract under solicitation.





School Improvement Bond

Digital Conversion & Technology Upgrades

Project Description


Brief Project Description: Digital Conversion includes the purchase of replacement student computers and laptops for new teachers, funding of the 17 Innovation Grants for the 2014-15 school year, and Technology Infrastructure upgrades, including replacement of the wireless network. For the 2014-15 school year, it also includes the hiring of two Curriculum content creators and curriculum purchases.

Status Comments

- •Innovation Grant teachers received technology devices in November.
- •Students started receiving devices in grant classrooms in January.
- •1,664 Chromebooks deployed for Innovation Grant classrooms.
- •1,430 iPads deployed for Innovation Grant classrooms.
- •New wireless access point replacement was completed in March. Expansion to occur once replacement complete.
- •Installation of new VOIP phone system has begun.
- •Central Office was completed in March.
- •One elementary, middle and high school will be installed by May 18th.
- •30 schools will be installed over the summer.
- •New District Firewall installation was completed in January.
- •In the process of identifying up to 10 Future Ready schools for the beginning of full school implementation in the Fall.

Budget Breakdown Digital Curriculum Systems 11% Student Computer Technology Replacement Upgrades 31% **Technology** 7% Upgrades -\$7M Wireless Replacement 26% Laptops for New **Teachers** 4% Innovation Grants 21%





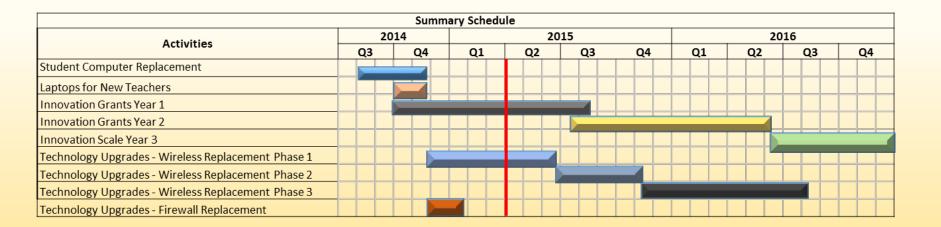
Beaver Acres students using iPads and Sunset students with Chromebooks



Learning Technology

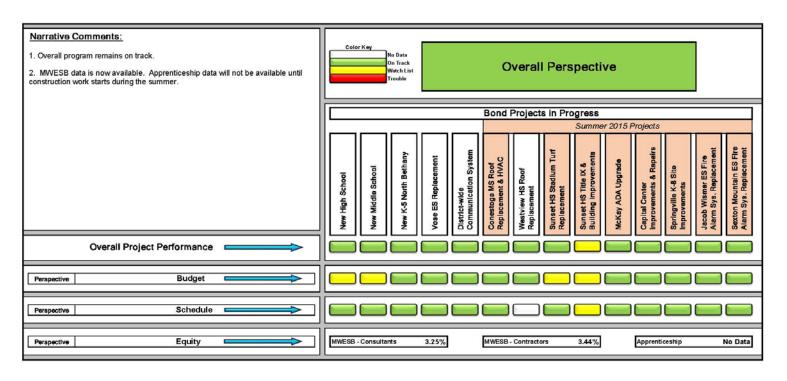
Classroom Systems

Schedule



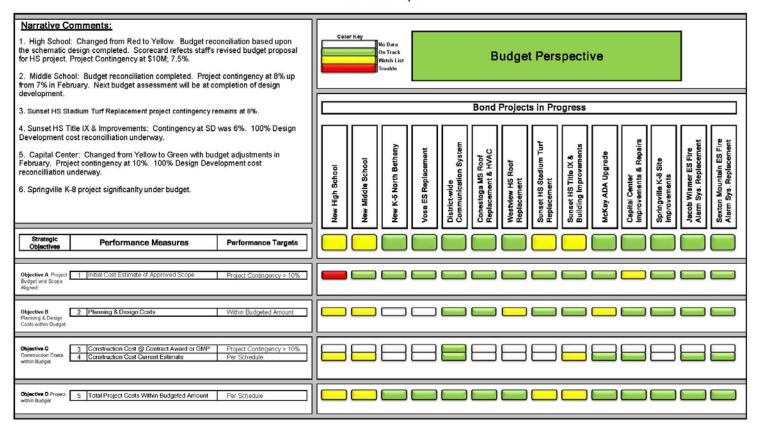
2014 Bond Construction Program

Overall Performance March 2015 Report



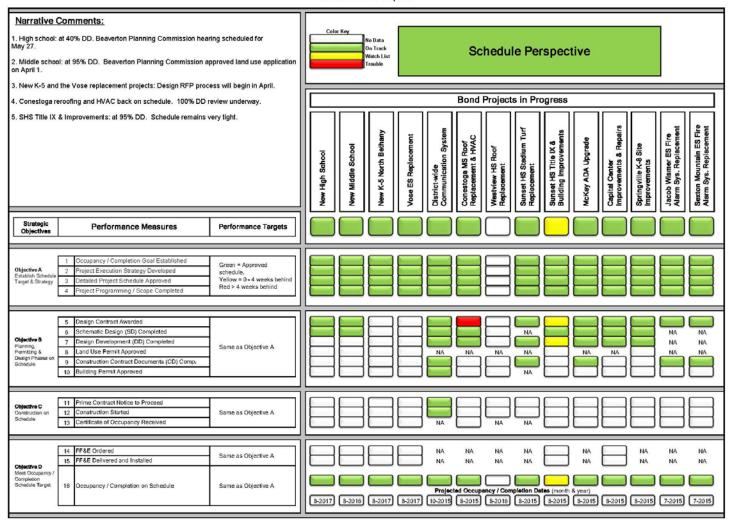
2014 Bond Construction Program

Budget Perspective March 2015 Report



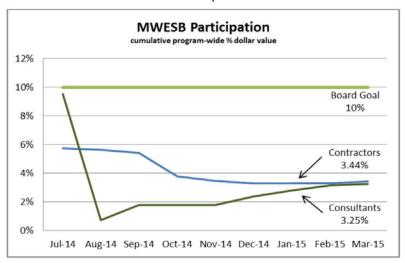
2014 Bond Construction Program

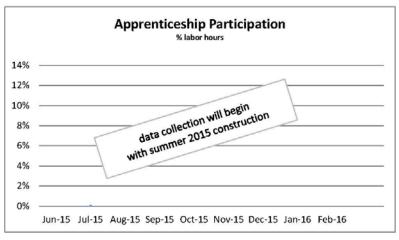
Schedule Perspective March 2015 Report



2014 Construction Bond Program

Equity Performance March 2015 Report







2014 Bond Financial Summary

Project List	Project		iginal Budget		vised Approved			Feb-15		Mar-15	N	et Contingen	y Balance
1 Toject Elat	Lead	,	Allocations	Current Budget			Est @ Comp.		Est @ Comp.		Š	\$	%
ACMA Replacement		\$	28,300,000	\$	28,300,000		\$	28,300,000	\$	28,300,000			
AHS Title IX Compliance	Faust	\$	2,000,000	\$	2,000,000		\$	2,000,000	\$	2,000,000			
Capital Center Improvements & Data Center	Faust	\$	5,000,000	\$	11,319,130		\$	11,410,799	\$	11,214,000	\$	1,000,000	9.7%
District-Wide ADA Compliance	160	\$	2,000,000	\$	2,000,000		\$	2,000,000	\$	2,000,000			
District-Wide Communication System	Boyle	\$	7,200,000	\$	5,600,000		\$	5,349,246	\$	5,577,287	\$	503,035	9.9%
District-Wide Facility Repairs	Potter	\$	98,000,000	\$	94,027,180		\$	94,027,180	\$	93,838,584			
District-Wide HVAC Controls	Etc hart	\$	800,000	\$	800,000		\$	800,000	\$	800,000			
Domestic / Fire Line Separation		\$	800,000	\$	800,000		\$	800,000	\$	800,000			
Five Oaks MS Renovation & Expansion	T T	\$	21,100,000	\$	21,100,000	1	\$	21,100,000	\$	21,100,000			
Green Energy Technology		\$	5,000,000	\$	3,010,000	3	\$	5,000,000	\$	3,010,000			
Hazeldale K-5 Replacement		\$	24,600,000	\$	24,600,000		\$	24,600,000	\$	24,600,000			
IT Data Center @ Capital Center	Faust	\$	2,900,000	(Ви	dget Moved to CC Project)								
Kitchen Improvements	23	\$	800,000	\$	800,000		\$	800,000	\$	800,000			
Land for new K-5 @ So. Cooper Mountain	Sloan	\$	3,000,000	\$	3,000,000		\$	3,000,000	\$	3,000,000			
Maintenance Facility Improvements	Lamberty	\$	10,000,000	\$	10,000,000		\$	10,000,000	\$	10,000,000	\$	909,092	10.0%
McKay ADA Improvements	Finch	\$	400,000	\$	640,000		\$	640,000	\$	640,000	\$	65,000	11.3%
New HS @ South Cooper Mountain	Imes	\$	109,000,000	\$	146,409,656	*	\$	126,084,831	\$	146,306,633	\$	10,208,752	7.5%
New K-5 @ North Bethany	Faust	\$	25,000,000	\$	25,000,000	- 10	\$	25,000,000	\$	25,000,000	\$	2,500,000	11.1%
New MS @ Timberland	Johnson	\$	51,600,000	\$	58,920,751		\$	58,920,751	\$	59,141,527	\$	4,239,459	7.8%
Raleigh Hills K-8 Improvements	Hansen	\$	9,700,000	\$	9,700,000		\$	9,700,000	\$	9,700,000			
Security Upgrades	Lamberty	\$	10,000,000	\$	10,000,000		\$	10,000,000	\$	10,000,000			
Seismic Upgrades		\$	4,200,000	\$	4,200,000		\$	4,200,000	\$	4,200,000			

[★] High school project data reflects proposed budget adjustments



2014 Bond Financial Summary

Project List	Project	Original Budget		l Approved		Feb-15	Mar-15	N	et Contingend	y Balanc
1 Toject Elat	Lead	Allocations	Сигген	nt Budget	88	Est @ Comp.	Est @ Comp.		\$	%
SHS Title IX Compliance	Faust	\$ 2,000,000	\$	4,266,416	\$	4,346,032	\$ 4, 266, 416	\$	235,259	5.8%
Springville K-8 Improvements	Hansen	\$ 2,000,000	\$	2,000,000	\$	2,000,000	\$ 1,132,416	\$	1,067,584	114.5%
Vose K-5 Replacement	Boyle	\$ 24,800,000	\$	24,800,000	\$	24,800,000	\$ 24,800,000	\$	2,236,257	9.9%
William Walker K-5 Replacement	Lamberty	\$ 24,600,000	\$	24,600,000	\$	24,600,000	\$ 24,600,000	\$	2,681,400	12.2%
Added Projects		\$ -	\$	2,139,368	\$	697,339	\$ 2,031,734			
Program Contingency	RLS	\$ 45,400,000	\$	28,482,980	\$	41,594,027	\$ 28,664,979			
Program Inflation	RLS	\$ 52,800,000	\$	38,992,691	\$	39,949,539	\$ 38,992,691			
Pre-Bond Expenditure Reimbursements	cs	\$ 1,000,000	\$	998,828	\$	998,828	\$ 998,828			
Bond Management Costs	DE	\$ 20,000,000	\$	20,000,000	\$	20,000,000	\$ 20,000,000			
Bond Issuance Costs	cs	\$ 6,000,000	\$	6,000,000	\$	6,000,000	\$ 6,000,000			
Construction Bond Subtotal		\$ 600,000,000							3	
Additional Funding Allocation		\$ 14,507,000			Sas.					
Construction Grant Total		\$ 614,507,000	\$ 61	4,507,000	\$	608,718,571	\$ 613,515,095			6
Const Bond Uncommitted Funds			2					\$	25,645,838	
Learning Technology		\$ 56,000,000	\$	56,000,000	\$	56,000,000	\$ 56,000,000			
Critical Equipment		\$ 24,000,000	2000	24,000,000	\$	24,000,000	\$ 24,000,000			
Tech & Equip Subtotal		\$ 80,000,000	\$ 8	30,000,000	\$	80,000,000	\$ 80,000,000			
2014 Bond Grand Totals		\$ 680,000,000	\$ 8	80,000,000	\$	80,000,000	\$ 80,000,000			
Interest Earnings Balance	сн	\$ -			\$	5,091,320	\$ 3,541,320			
Bond Premium Balance	СН	\$ -	\$	63,295,961	\$	63,295,961	\$ 51,348,961			

2014 Bond Program Financial Status Report Additional Funding Allocations

Additional Fun	ding Allocations	to Construction Por	tion of Bond
Source	Transfers into Construction	Transfer into a Project Approved by:	Comments
2014 Bond Interest Earnings Remaining 2006 Bond Savings Capital Center Rent Revenue Balance Bond Premium - HS Project Share (19%)	\$ 1,550,000 \$ 567,000 \$ 443,000 \$ 11,947,000	Pending Pending Pending Pending	To New HS budget
TOTAL	\$14,507,000		

2014 Bond Program Financial Status Report Green Energy Technology Fund Transfers

F	unding Allocations fron	n Gree	en Energy Techn	ology
Project	Transfers into Projects	Во	nd Budget Balance	Comments
		\$	5,000,000	
New High School	\$ 1,990,000	\$	3,010,000	288 kW solar PV panels
TOTAL	\$1,990,000	\$	3,010,000	1

2014 Bond Program Financial Status Report Added Projects

Added Projects	Project	Approved by	Original Budget		sed Approved		Feb-15	Mar-15		Net Con Bala	tingency nce
,	Lead	& Date	,	Cur	rent Budget	Est	@ Comp.	Est @ Comp		\$	%
Seclusion Rooms Alterations	Johnson	Safety Comm 5/19/14		\$	99,368	\$	105,965	\$ 99,36	8		
Portable Relocations 2014	Hawkins	Sr LT 5/20/14		\$	700,000	\$	591,374	\$ 592,36	6 \$	121,941	21.1%
Portable Relocations 2015	Hawkins	Sr LT 3/2015		\$	350,000			\$ 350,00	0		
Title IX Projects - Group II	Crisp	Sr LT 3/2015		\$	990,000			\$ 990,00	0		
							,		\top		
									\top		
(Projects Financially Complete)							,				
								,		,	
Added Projects Total			\$ -	\$	2,139,368	\$	697,339	\$ 2,031,73	4 \$	121,941	
									+		

2014 Bond Program Financial Status Report District-Wide Repair Projects - Budget = \$98,000,000

Data as of 3/31/2015

Project	Project	Initial Budget	Revised Approved		Feb-15	Mar-15	N et	t Contingen	cy Balance
rioject	Lead	(from BCA List)	Current Budget	E	Est @ Comp.	Est @ Comp.		\$	%
									7.
AHS Turf Replacement	Johnson	\$ 653,017	\$ 814,543	\$	828,573	\$ 814,543			
SHS Roof Replacement	Imes	\$ 2,181,226	\$ 5,126,133	\$	5,139,170	\$ 5,126,133			
SHS Chiller	Imes	\$ 188,549	\$ 70,535	\$	68,247	\$ 69,291	\$	1,244	1.8%
SHS Stadium Turf Replacement	Boyle	\$ 1,000,000	\$ 1,000,000	\$	1,019,000	\$ 1,019,000	\$	71,900	7.7%
JW/SM Fire Alarm Systems	Finch	\$ 231,727	\$ 231,727	\$	231,727	\$ 231,727	\$	24,962	12.1%
WHS Roof Replacement	Lamberty	\$ 2,055,558	\$ 2,055,558	\$	2,055,558	\$ 2,055,558	\$	205,555	11.1%
Conestoga Roof Replacement	Hansen	\$ 2,345,946	\$ 2,345,946	\$	2,345,946	\$ 2,345,946	\$	208,378	9.7%
Capital Center - HVAC System, West side	-	\$ 2,280,000					Move	ed to CC pro	ject
SHS Repairs	-	\$ 1,881,416					Move	ed to SHS Ti	tle IX projed
(Projects Financially Complete)				ļ.					
Repair Projects Total		\$ 12,817,439	\$ 11,644,442	\$	11,688,221	\$ 11,662,198	\$	512,039	
Repair Program Balance Available		\$ 85,182,561	\$ 82,382,738	\$	82,338,959	\$ 82,364,982			
Repair Program Less Transfers		\$ 94,027,180							

March 2015 37

2014 Bond Program Financial Status Report Security Upgrades

Security Upgrades	Proj#	Project	Approved by	Initial Budget	Revised Approved	Т	Jan-15	Feb-15	Net Contingen	cy Balance
county opgitudes		Lead	& Date		Current Budget		Est @ Comp.	Est @ Comp.	\$	%
Greenway ES Interior Door Locks, etc.		Potter	Dep Sup; 10/14/14		\$ 1,693		\$ 1,693	\$ 1,693	\$ -	0.0%
Phase 1: Building Perimeter Secuity		Lamberty	7							
						+				
						+				
						+				
						\top				
					I I	Ì	ı. İ			
Security Projects Total				s -	\$ 1,693	+	\$ 1,693		s -	
Security Program Balance Available				\$ 10,000,000		-	\$ 9,998,307			

	PROGRAM	INFLATION	COSTS ALLOC	ATION = \$52,800,000
Project	Transfers into Projects	Net Reduction	Revised Approved Budget	Transfer into a Project Approved by:
			\$ 52,800,000	
New High School	\$ (8,366,760)		\$ 44,433,240	EAF 9/2/14; per formula
New Middle School	\$ (4,177,701)		\$ 40,255,539	EAF 10/2/14; per formula
SHS Title IX	\$ (75,000)		\$ 39,223,691	EAF 3/3/15
Capital Center Improvements	\$ (231,000)		\$ 38,992,691	EAF 3/9/15
New High School	\$ (956,848)		\$ 39,298,691	pending
PROGRAM INFLATION ALLOCATION BALANCE		\$ (13,807,309)	\$ 38,992,691	

	Transfers into Projects	Transfers into Contingency	Net Reduction	Uncomm Balan		Transfer into a Project Approved by:	Comments
Project				\$ 45,	400,000		
Seclusion Rooms Alterations	\$ (89,00	00)		\$ 45,	311,000	BSD Safety Committee; 5/19/14	
Portable Relocations	\$ (700,00	00)		\$ 44,	611,000	BSD Leadership Team; 5/20/14	
Pre-Bond Expend. Reimb. Balance		\$ 3,397		\$ 44,	614,397	Business Office	
Communication System Proj Svgs		\$ 1,600,000		\$ 46,	214,397	EAF & AFD 9/30/14	Cost Est. Below Budget
Pre-Bond Expend. Reimb. Adjustment	\$ (2,2)	?5)		\$ 46,	212,172	Business Office	
McKay ADA Improvements	\$ (21,00	00)		\$ 46,	191,172	Estimate Correction	
McKay ADA Improvements	\$ (219,00	10)		\$ 45,	972,172	EAF & AFD 1/28/15	Elevator foundation UFC
Seclusion Rooms Alterations	\$ (16,96	55)		\$ 45,	955,207	EAF 1/30/15	
Capital Center Energy Efficiencies	\$ (908,13	50)		\$ 45,	047,077	EAF 1/30/15 (Corrected 3/9/15)	To be reimbursed: SB1149
SHS Softball Consessions & Pressbox	\$ (100,00	00)		\$ 44.	947,077	EAF 1/30/15	Title IX compliance
New Middle School	\$ (3,143,05	50)		\$ 41,	804,027	Dep Supt O&SS	64% of MS Allocation
SHS Title IX	\$ (210,00	10)		\$ 41,	594,027	EAF 3/3/15	
Portables 2015	\$ (350,00	10)		\$ 41,	244,027	Sr LT 3/2015	
Title IX Projects - Group II	\$ (990,00	00)		\$ 40,	254,027	Sr LT 3/2015	2
New High School	\$ (11,589,04	-8)		\$ 28,	664,979	pending	Mult Sources: See Add'l Funding Tat
Seclusion Rooms Alterations		\$ 6,597		\$ 28,	671,576	EAF 3/31/2015	Savings at Project Close-out
Conestoga HVAC Improvements	\$ (188,59	96)		\$ 28,	482,980	EAF 3/31/2015	To be reimbursed: SB1149
OTAL PROGRAM CONTINGENCY	BALANCE		\$16.917.020	\$ 28.4	82,980		

2014 Bond Program Financial Status Report Additional Project Funding Sources

		ionan roje							
Project	Original Bond Project Budget (\$M)	Original Program Inflation Reserve Contribution	Program Inflation Reserve Allocations	Original Program Contingency Contribution	Program Contingency Allocations	Bond Sale #1 Interest Earnings Contribution (1)	Bond Interest Allocations	Bond Sale #1 Premium Contribution (2)	Bond Sale #1 Premium Allocations
Modernization: Replacement Projects									
Arts and Communication Magnet Academy (ACMA)	\$28.3	\$ 5.424		\$ 2.706		s -		\$ 3.102	
Hazeldale K-5	\$24.6	\$ 3.879		\$ 2.352		\$ -		\$ 2.696	
Vose K-5	\$24.8	\$ 2.299		\$ 2.371		\$ 0.353		\$ 2.718	
William Walker K-5	\$24.6	\$ 3.068		\$ 2.352		\$ 0.028		\$ 2.696	
Modernization: Renovation Projects									
Capital Center Improvements	\$5.0	\$ 0.231	\$ (0.231)	\$ 0.478	\$ (0.908)	\$ 0.071		\$ 0.548	
Critical Equipment Purchases	\$24.0	s -		s -	,	\$ 0.171		\$ 2.630	
Five Oaks	\$21.1	\$ 1.898		\$ 2.018	_/_	\$ 0.213		\$ 2.313	
Maintenance Facility Improvements	\$10.0			\$ 0.956	Pending	\$ 0.071		\$ 1.096	
Physical Facility Improvements	\$98.0	\$ 15.454		\$ 9.371	SB1149	\$ 0.640		\$ 10.741	
Raleigh Hills K-8	\$9.7	\$ 1.530		\$ 0.928	Reimb.	\$ 0.010		\$ 1.063	
School Kitchen Improvements	\$0.8			\$ 0.076	Keimb.	\$ 0.006		\$ 0.088	
Springville	\$2.0	\$ 0.098		\$ 0.191		\$ 0.028		\$ 0.219	
Modernization: Regulatory Compliance									
Districtwide ADA Compliance	\$2.0	\$ 0.260		\$ 0.191		\$ 0.014		\$ 0.219	
Domestic and Fire Protection Separation	\$0.8			\$ 0.076		\$ 0.006		\$ 0.088	
Green Energy Technology	\$5.0	\$ 0.624	\$ (0.624)	\$ 0.478	\$ (0.478)	\$ 0.057		\$ 0.548	
High School Title IX Compliance; SHS and AHS	\$4.0			\$ 0.382		\$ 0.057		\$ 0.438	
McKay ADA Upgrades	\$0.4	\$ 0.019	-	\$ 0.038		\$ 0.006		\$ 0.044	
Security Upgrades	\$10.0	\$ 0.874		\$ 0.956		\$ 0.142		\$ 1.096	
Seismic Upgrades	\$4.2	\$ 0.323		\$ 0.402		\$ 0.030		\$ 0.460	
New Capacity									
New Elementary School Site, Land Acquisition - South Cooper Mtn	\$3.0			\$ 0.287		\$ -	727 125512	\$ 0.329	12.0 NOTE: 10.00
New High School	\$109.0		\$ (8.367)	\$ 10.422		\$ 1.551	\$ (1.551)	\$ 11.947	\$ (11.947)
New K-5 in North Bethany	\$25.0			\$ 2.390		\$ 0.356		\$ 2.740	
New Middle School on Timberland Site	\$51.6	\$ 4.178	\$ (4.178)	\$ 4.934	\$ (3.143)	\$ 0.734		\$ 5.656	
Technology									
HVAC Control System Upgrade	\$0.8	\$ 0.066		\$ 0.076		\$ 0.006		\$ 0.088	
IT Data Center at Capital Center	\$2.9	\$ 0.134	No. of the contract of	\$ 0.277		\$ 0.041		\$ 0.318	
Unified Communication System	\$7.2	\$ 0.333	\$ (0.333)	\$ 0.688	\$ (0.688)	\$ 0.102		\$ 0.789	
Learning Technology: Classroom Systems	\$56.0	\$ -		\$ -		\$ 0.398		\$ 6.138	
Non-Budgeted Additions & Adjustments									
Seclusion Rooms Alterations		<u> </u>			\$ (0.099)				
Portable Relocations 2014					\$ (0.700)				
Communication System Project Savings					\$ 1.600				
SHS Softball Concessions & Pressbox (Title IX)					\$ (0.100)				
Portable Relocations 2015					\$ (0.350)				
Title IX Projects - Group II					\$ (0.990)				
Conestoga HVAC Improvements, SB1149 Reimb.					\$ (0.189)				
Program Implementation Requirements		_							
Prebond planning reimbursement	\$1.0		\$ -	\$ -	\$ -	\$ -	\$ -	\$ -	
Program Contingency @ 10% of Total Project Value	\$45.4	\$ -	\$ -	\$ -	\$ -	\$ -	\$ -	\$ -	
Cost Inflation @ 3.0%/ year of Total Project Value	\$52.8		\$ -	\$ -	\$ -	\$ -	\$ -	\$ -	
Bond Implementation/Management Costs @ \$2.5 million/year	\$20.0		\$ -	\$ -	\$ -	\$ -	\$ -	\$ 2.192	
Bond Issuance Services @ 1% of Bond Value	\$6.0	\$ -	\$ -	\$ -	\$ -	\$ -	\$ -	\$ -	
Grand Total	\$680.0	\$ 52.8	\$ (13.8)	\$ 45.4	\$ (16.9)	\$ 5.1	\$ (1.6)	\$ 63.0	\$ (11.9)

Yellow highlighted items are elements of high school project proposed budget adjustments

Projects with Multiple Funding Sources

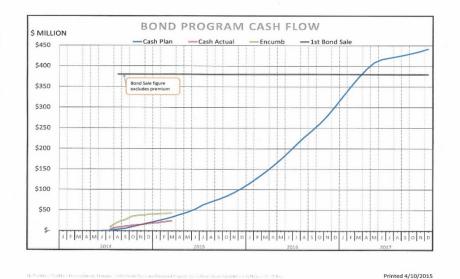
Project	A	Current approved Budget		Funding Amounts	Funding Sources & Comments
	\$	11,214,000	\$	5,000,000	Original Bond Project: Capital Center Improvements
	\$	11,319,130	\$	2,900,000	Original Bond Project: IT Data Center
Capital Center Improvements &			\$	2,280,000	Original Bond BCA Item: Capital Center West Side HVAC Repairs
Data Center Project			\$	908,130	Estimated SB 1149 Reimbursement; initial funding from Bond Program Contingency
,			\$	231,000	Program Inflation allocation from CC Improvement Project
			\$	11,319,130	
	\$	3,981,416	\$	2,000,000	Original Bond Project: SHS Title IX Compliance
	\$	4,266,416	0	4 004 440	Original Bond BCA Item: SHS Theater and Various Building Safety Upgrades & Repairs
			\$	1,881,416	Original Bond BCA Item: Softball and Baseball Fields Irrigation Repairs
SHS Title IX and Upgrades			\$	100,000	Concessions and Press Box Building at Varsity Softball Field
Project					(new Title IX requirement; funding from Bond Program Contingency)
			\$	210,000	Program Contingency Allocation
			\$	75,000	Program Inflation Reserve Allocation
			\$	4,266,416	
	\$	2,345,946	\$	1,612,750	BCA Budget: Roof Replacement
			\$	544,600	BCA Budget: HVAC Unit Replacement & Controls Replacement
			\$	188,596	SB 1149 Reimbursement
Conestoga Reroofing & HVAC					
			\$	2,345,946	

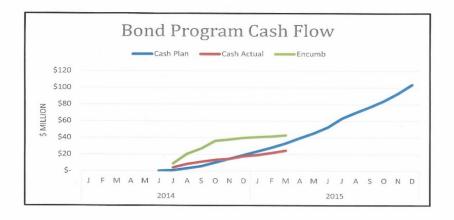


2014 Bond Learning Technology/Classroom Systems and Critical Equipment Purchases March 31, 2015 Report

Curriculum \$ 2,000,000 \$ 1,309,462 redundancy for all internal venternal network traffic Additional wireless access points have been installed in sent class regions to anothe increased capacity for student devices. Curriculum			Learning Tech	inology/Classroom Systems - \$56 Million
Replacement \$ 2,300,000 \$ 2,534,035 All student devices have been alloced into the innovation Grant class room to repair. Digital Conversion—Innovation Grants \$ 1,737,000 \$ 1,535,599 All student devices have been alloced into the innovation Grant class room to retudent use. Technology Infrastructure \$ 2,000,000 \$ 1,309,462 Produced into the innovation Grant class room to reduce the innovation of the innov			Expenditures	Quarterly Description at Expenditures
Technology Infrastructure \$ 1,737,000 \$ 1,535,569		\$ 2,500,000	\$ 2,554,035	[10] [10] [11] [11] [12] [13] [13] [14] [15] [15] [15] [15] [15] [15] [15] [15
redundancy for all literinal Vexternal network traffic. Additional wireless access ad into nave been installed in areast classing on the provide increased capacity for student devices. Curriculum \$ 763,000 \$ 633,954 \$ 763,000 \$ 633,954 \$ 763,000 \$ 6,033,020 \$ 7,000,000 \$ 6,033,020 \$ 7,000,000 \$ 6,033,020 \$ 7,000,000 \$ 6,033,020 \$ 7,000,000 \$ 6,033,020 \$ 7,000,000 \$ 6,033,020 \$ 7,000,000 \$ 6,033,020 \$ 7,000,000 \$ 7,000,000		\$ 1,737,000	\$ 1,535,569	All student devices have been placed into the innovation Grant class rooms for student use.
Ap, Science and growth needs at high schools, in addition, aukmased kindergarten science; Payment for Teacher-Gource Enhancements on the professional development module and lesson Plan design. Total Year to Date otal Bond Funds Remaining 5 7,000,000 \$ 6,033,020 5 49,966,980 Critical Equipment - \$24 Million One time expense of \$250,000. Buses \$250,000 \$ 139,933 Page of the expense of \$250,000. Capiers \$2,000,000 \$ 2,639,718 Capiers \$2,000,000 \$ 335,699 Cheer Equipment Purchases \$5,750,000 Cheer Equipment Purchases \$5,750,000 Cheer Critical Equipment auxmased and the professional development module and lesson Plan design. Cheer Equipment Purchases \$5,750,000 Cheer Equipment Purchases \$5,750,000 Cheer Critical Equipment auxmased and the professional development and t	Technology Infrastructure	\$ 2,000,000	\$ 1,309,462	[하는 그들은 아이에 마다 마다 아니는 아니는 아니는 아니는 아이에 마다를 하는데 아니는 아니는 아니는 아니는 아이들이 아니는 아이들이 아니는 아이들이 아니는 아이들이 아니는
Tritical Equipment - \$24 Million Critical Equipment - \$24 Million 2014-15 Expenditures Budget as at 03/31/2015 Quarterly Description of Expenditures Musical Instruments \$250,000 \$ 139,933 Diseas \$15,000,000 \$ 250,000 \$ 139,933 Adardximately \$2 million/year over eight years. In that year, \$4.25 million will be seent and \$0 will be seent in second year to esten up on need for buses. In third year, buses will be back to \$2 million/year over eight years. Capiers \$2,000,000 \$ 335,000 \$ 335,899 Other Equipment Purchases \$55,750,000 \$ 718,750 \$ 15,000 Other or thical equipment durchases are edded. - Purchase of \$15,000 towards new boxer banks at \$5 taller.	Curriculum	\$ 763,000	\$ 633,954	AP, Science and growth needs at high schools. In addition, durchased kindergarten science; Payment to r
Z014-15 Budget Z014-15 Expenditures Budget Z014-15 Spenditures Budget Z014-15 Spenditures One time expense of \$250,000. Spenditures Spenditures Spenditures Spenditures Spenditures One time expense of \$250,000. Spenditures Spendit		_	in and an arrangement	1
Musical Instruments \$250,000 \$ 139,933 One time excesse of \$250,000. Buses \$16,000,000 \$ 2,639,718 Adardximately \$2 million/year over eight years. In thist year, \$4.25 million will be seent and \$0 will be seent in second year to catch up on need for buses. In third year, buses will be back to \$2 million/year. Copiers \$2,000,000 \$ 336,000 \$ 335,699 Adardximately \$250,000/year over eight years. Other Equipment Purchases \$5,750,000 \$ 15,000 \$ 15,000 Towards new locker banks at \$10 lier.	100 TO 10	\$ 7,000,000	\$ 49,966,980	
\$ 4,250,000 \$ 2,639,718 spent in second year to catch up on need for buses. In third year, buses will be back to \$2 million/year. Copiers \$ 2,000,000 \$ 335,699 Approximately \$250,000/year over eight years. Other Equipment Purchases \$ 5,750,000 \$ 15,000 \$ 15,000 The critical equipment our chases as needed. \$ 718,750 \$ 15,000 The critical equipment our chases as needed.	100 TO 10	2014-15	\$ 49,966,980 Cr 2014-15 Expenditures	
\$ 2,000,000 \$ 335,699 Other Equipment Purchases \$ 55,750,000 \$ 718,750 \$ 15,000 Other critical equipment durchases as needed Purchase of \$15,000 towards new locker damks at Stoller.	otal Bond Funds Remaining Musical Instruments	2014-15 Budget	\$ 49,966,980 Cr 2014-15 Expenditures as at 03/31/2015	Quarterly Description at Expenditures
\$5,750,000 \$ 718,750 \$ 15,000 - Purchase of \$15,000 towards new locker danks at \$ to lier.	Musical Instruments \$250,000 Buses	2014-15 Budget \$ 250,000	\$ 49,966,980 Cr 2014-15 Expenditures as at 03/31/2015 \$ 139,933	Quarterly Description of Expenditures One time expense of \$250,000.
Total Year to Date \$ 5,554,750 \$ 3,130,350	Musical Instruments \$250,000 Buses \$16,000,000 Capiers	2014-15 Budget \$ 250,000 \$ 4,250,000	\$ 49,966,980 Cr 2014-15 Expenditures as at 03/31/2015 \$ 139,933 \$ 2,639,718	Quarterly Description of Expenditures One time expense of \$250,000. Approximately \$2 million/year over eight years. In thist year, \$4.25 million will be spent and \$0 will be spent in second year to catch up on need for buses. In third year, buses will be back to \$2 million/year.
	Musical Instruments \$250,000 Buses \$16,000,000 Capiers \$2,000,000	2014-15 Budget \$ 250,000 \$ 4,250,000 \$ 336,000	\$ 49,966,980 Cr 2014-15 Expenditures as at 03/31/2015 \$ 139,933 \$ 2,639,718 \$ 335,699	Quarterly Description of Expenditures One time expense of \$250,000. Approximately \$2 million/year over eight years. In first year, \$4.25 million will be spent and \$0 will be spent in second year to catch up on need for buses. In third year, buses will be back to \$2 million/year. Approximately \$250,000/year over eight years. Other critical equipment purchases as needed.









Community Engagement

High School at South Cooper Mountain

- Student Advisory Group meeting at Central Admin 4/8/15
 - Student feedback on building design and interior fixtures.

Middle School at Timberland Site

- Land Use Public Hearing
 - City of Beaverton 4/1/15

Raleigh Hills K-8 Upgrades

Neighborhood meeting 4/6/15

Business West Expo

Local Business Outreach Tradeshow 4/2/15

McKay ADA Upgrades

Project Meeting with McKay Staff 3/31/15