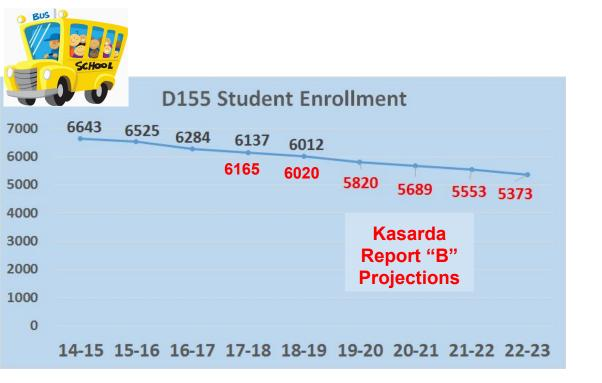



# Human Resources: D155 Strategic Planning Data Presentation

September 12, 2018

# Student Data-Enrollment/Class Size



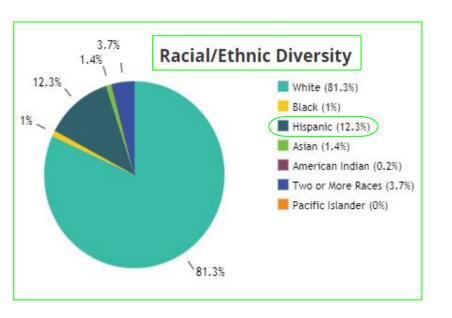




#### **Factors:**

- 1) Special Education Direct Instruction Classes
- 2) Driver Ed BTW
- 3) Specialized Classes (Some AP, Some Capstone, PLTW, etc)

# Student Data-Characteristics of Our Students



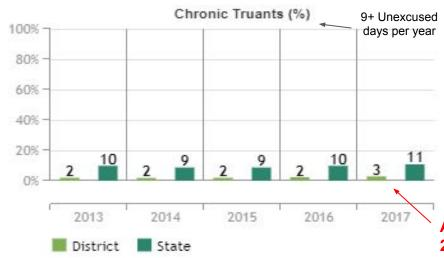
1.6% (98) of our student population is classified as Limited English Proficient. 12.7% (764) of our student population has an Individualized Education Plan (IEP-Special Education)

18.6% (1141) of our student population is classified as Low Income. 6.4% (384) of our student population receives 504 accommodations

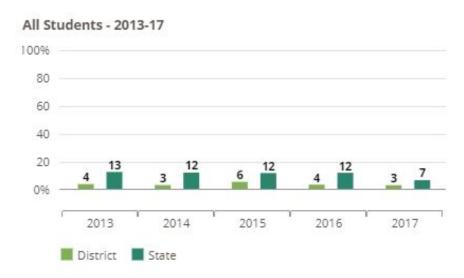
# **Student Data-Various**

# Overall student attendance rate 95%\*.

This has been consistent over the last 5 years and is above the state average slightly (94%).



# Student Mobility-% transfer IN or out



Actual is 2.8% (172)

# Student Data-Misc.



100% of our students are issued a chromebook



In 17-18 school year, 89% of seniors participated in 1 or more extracurricular activities and 52% of seniors participated in 4 or more activities during their high school careers.



25 Athletic Teams 24+ Clubs/Activities

# When asked on our recent strategic planning survey:

If I was stressed or having trouble with my peers, I am comfortable talking to an adult at school:

326 - strongly agree (18.3%)

672 - agree (37.7%)

430 - neither agree/disagree (24.4%)

225 - disagree (12.6%)

129 - strongly disagree (7.2%)



Of our 2018 seniors, 85% of students reported having a connection with most of their teachers

### **Student Data-Course Offerings/Scheduling**

#### **Course Offerings**

#### **Humanities**



- Art
- English
  - Music



#### **Industry and Careers/Wellness**



- Business
- Family and Consumer Science
- Industrial Technology
- PE/Health/Driver Ed



#### **International Studies**



- Social Science
- World Languages
  - French
  - German
  - Spanish



#### **Special Education**

- Direct Instruction (Core Areas)
- Supports/Accommodations



#### **STEM**

- Math/Computer Science
- Science



#### **Example Student Schedule**

<u>Period</u> 1	<u>Course</u> Math
2	Art
3 (TRF)	Study Hall
3 (MW)	Science Lab
4	Science
5	Lunch
6	<b>Social Science</b>
7	Study Hall
8	PE
9	English

Students typically take 5-6 major classes





# 55 Staff (18-19)-717

- Certified Staff- (Teachers, Counselors, Nurses, Social Workers, Psychologists)-404
  - Regular Education-353
  - Special Education-51
- Support Staff-263
  - Paraprofessionals 109
  - Technology Services 12
  - Clerks/Secretarial 63
  - Custodians 62
  - Food Service 10
  - Itinerants 6
- Administrators-50
  - District Level-(Superintendent, Asst. Superintendent, Directors)-9
  - Building Level (Principal, Vice Principal, Dean of Students, Athletic Director)-18
  - Building Divisional Leaders (Student Services, Special Education, International Studies, Humanities, STEM, Industry and Careers)-23



On the strategic planning survey, 91.1% of employees reported that they were satisfied being a D155 staff member.

#### **Teacher- Characteristics**







White 95.1% Black 0% Hispanic 0.8% Asian 1.2% Am. Indian 0.3% 2 or more races 0.3% Not reported 2.2%

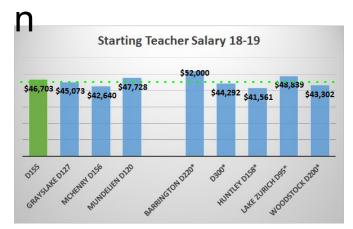


Bachelor's Degree 14%
Master's Degree 86%
(National average is approximately 58%)

17 teachers have earned their National Board Certification!

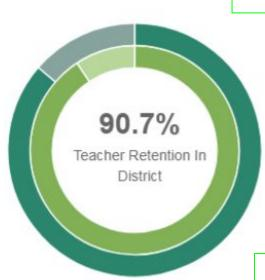
100% of all teacher have been evaluated as proficient or excellent (State-97%)

# Teacher-Recruitment/Retentio



\*Indicates unit district

D155 has provided a variety of professional development opportunities: RECESS programs, D47/D155 Coursework, In-house Master's program cohorts All new teachers are provided with a mentor and a two year induction program.



100% of our teachers are issued a laptop computer and have projection systems in their classrooms

D155 will reimburse up to \$350 per credit hour for coursework in an approved Master's Degree Program





# Notes



# Notes